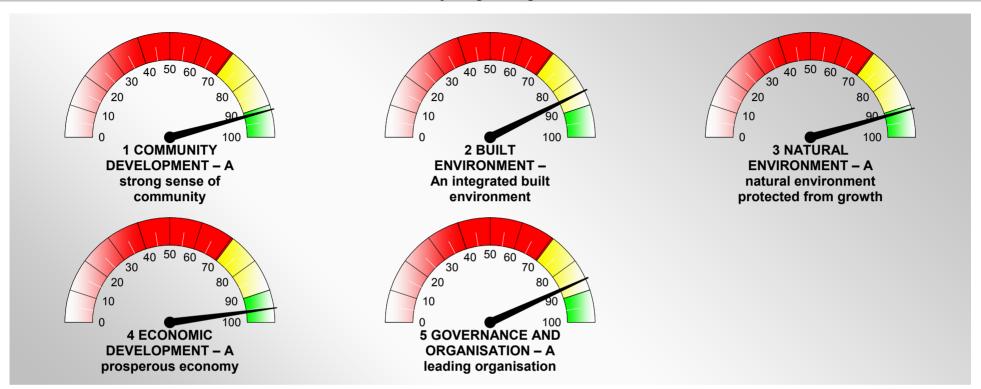




Shire of Kalamunda

Quarterly Progress Report
October to December 2009

Quarterly Progress Against Goals



GOAL AREA	NO. OF COUNCIL PLAN ACTIONS	NO. OF ACTIONS AT LEAST 90% OF TARGET	NO. OF ACTIONS BETWEEN 70 & 90% OF TARGET	NO. OF ACTIONS LESS THAN 70% OF TARGET	NUMBER OF ONGOING ACTIONS	ACTIONS WITH NO TARGET
1 COMMUNITY DEVELOPMENT – A strong sense of community	98	15	2	1	80	80
2 BUILT ENVIRONMENT – An integrated built environment	118	50	3	12	53	53
3 NATURAL ENVIRONMENT – A natural environment protected from growth	24	3	1	0	20	20
4 ECONOMIC DEVELOPMENT – A prosperous economy	14	7	1	0	6	6
5 GOVERNANCE AND ORGANISATION – A leading organisation	232	73	3	15	141	141

Corporate Scorecard Corporate Indicators KPI Dec 08 - Dec 09 Unit Target Actual Indicator Customers Customer requests overdue at the end of the month % 2.00 6.15 RED Executive Comments: % Customer requests responded to within 5 working days 98.00 98.37 Executive Comments: Incoming correspondence overdue at the end of the month 2.00 16.89 Executive Comments: Incoming correspondence responded to within 5 working days 98.00 92.12 Executive Comments: **Employees** Absenteeism - number of days per employee Days 2.00 0.43 Executive Comments: Lost Time to Injury - Incidence 1.00 35.79 Days Executive Comments: **Financial Management** Actual capital expenditure vs budgeted capital expenditure at end of 5.00 2.17 month GREEN Executive Comments: Actual operating expenditure vs budgeted operating expenditure at 5.00 1.94 end of month Executive Comments: Budget achievement - expenditure 180.00 186.00 Executive Comments: Budget achievement - revenue % 180.00 206.00 Executive Comments:

Corporate Indicators					-
KPI	Dec 08 - Dec 09	Unit	Target	Actual	Indicator
Governance Management Councillor enquiries responded to within 5 days		%	98.00	90.00	RED
Executive Comments :					RED
Project and Service Management Interplan Reporting - Exec actions signed off by Director by end of 9th working day Executive Comments:		%	100.00	78.09	RED
Interplan Reporting - Exec actions signed off by Manager by end of 8th working day Executive Comments:		%	100.00	93.19	RED
Interplan Reporting - KPIs updated by end of third working day		%	100.00	85.92	
Executive Comments :					RED
Major project performance		%	N/A	N/A	Monthly
Executive Comments :					
Statutory Compliance Building applications determined within 20 days		#	180.00	229.00	GREEN
Executive Comments :	_				
Building applications outstanding		#	150.00	206.00	RED
Executive Comments :	,				
Building licences approved		#	260.00	330.00	GREEN
Executive Comments :	_				
Development applications determined within 20 days		#	140.00	76.00	RED
Executive Comments :					
Planning applications approved		#	40.00	137.00	GREEN
Executive Comments :					

Corporate Indicators					
KPI	Dec 08 - Dec 09	Unit	Target	Actual	Indicator
Planning applications completed within statutory time frames		#	140.00	83.00	RED
Executive Comments :					
Planning applications outstanding		#	5.00	5.50	RED
Executive Comments :					KED

Major Projects

S

At least 90% of action target achieved



Target

Between 70 and 90% of action target achieved



% Complete

Less than 70% of action target achieved

Action	Start Date	End Date	Budget Actual Expenditure Expenditure	% Variance
1.2.1.9 Coordinate the planning and running of festivals and events within the Shire.	01/07/09	30/06/14 O% 20% 40% 60% 80% 100%	ng \$167,000.00 \$108,007.0	-35.33%
1.5.1.18 Prepare an annual programme of leisure and recreation activities for young people, ensuring all young people are catered for.	01/07/09	30/06/14 O% 20% 40% 60% 80% 100% Ongoin	ng \$121,120.00 \$29,282.0	75.82%
2.1.1.10 Review Council's long-term ownership of individual building assets, taking into consideration the required functional level of service, the community's expectations and asset rationalisation.	01/07/09	30/06/11 O% 20% 40% 60% 80% 100%	ng \$0.00 \$0.0	0.00%
2.1.1.7 Oversee the investigation of private and public partnerships on Shire owned and vested land	01/07/09	30/06/14 O% 20% 40% 60% 80% 100%	ng \$0.00 \$0.0	0.00%
2.1.3.1 Develop and implement Infrastructure Asset Management Plans.	01/07/09	30/06/11 O% 20% 40% 60% 80% 100% Ongoin	ng \$0.00 \$0.0	0.00%
2.1.6.1 Complete draft of Local Planning Strategy	01/07/09	30/06/10 Ongoin 0% 20% 40% 60% 80% 100%	ng \$0.00 \$0.0	0.00%
4.1.2.1 Identification of preferred Perth Airport Rail route alignment and location of railway station east of Perth International Airport.	01/07/09	30/06/10 0% 20% 40% 60% 80% 100% Ongoin	ng \$0.00 \$0.0	0.00%
4.3.3.2 Promote tourism initiatives within the Shire.	01/07/09	30/06/14 O% 20% 40% 60% 80% 100% Ongoin	ng \$79,615.00 \$55,877.0	O -29.82%
5.1.4.3 Undertake a comprehensive review of the meeting support function (agendas; report settlement, copying, distribution, etc; and minutes including responsibility for Local Government Act compliance).	01/07/09	30/06/10 Ongoin Ongoin	ng \$0.00 \$0.0	0.00%
5.2.2.8 Oversee the upgrade of the Shire's website.	01/07/09	30/06/10 0% 20% 40% 60% 80% 100% Ongoin	ng \$0.00 \$0.0	0.00%
5.2.6.5 Develop a Customer Service Charter.	01/01/10	30/06/10 Ongoin Ongoin	ng \$0.00 \$0.0	0.00%
5.3.1.6 Develop a workforce planning strategy that aligns business direction, organisational planning and HR strategy.	01/07/09	30/06/10 Ongoin Ongoin	ng \$0.00 \$0.0	0.00%
5.3.2.7 Recommend process improvements involving customer service staff to reduce workloads and improve turnaround times	01/07/09	30/06/10 Ongoin 0% 20% 40% 60% 80% 100%	ng \$0.00 \$0.0	0.00%

 Shire of Kalamunda
 October to December 2009
 - Quarterly Progress Report

 5.4.2.5 Oversee the development of a revenue strategy
 01/07/09
 30/06/10
 - Quarterly Progress Report

 00/00
 20%
 40%
 60%
 80%
 100%

 00
 20%
 40%
 60%
 80%
 100%

Major Projects

At least 90% of action target achieved

Between 70 and 90% of action target achieved

Less than 70% of action target achieved

ACTION		RESPONSIBLE PERSON POSITION	% COMP	STATUS	START DATE	END DATE	PROGRESS			
Goal:	1 COMMUNITY DEVELOPMEN	COMMUNITY DEVELOPMENT – A strong sense of community								
Outcome:	1.2 A Vibrant Arts and Culture of	2 A Vibrant Arts and Culture community								
Strategy:	1.2.1 Support a range of existing groups and networks	g cultural activities and provide opportunities to establis	h new initiatives for cu	ıltural activities in part	tnership with comr	munity				
	nate the planning and running events within the Shire.	Marilyn Keys - Cultural Development Coordinator		Ongoing	01/07/2009	30/06/2014	No Targets Set			
PROGRESS C	COMMENTS				-					

Strategy: 1.2.1 Support a range of existing cultural activities and provide opportunities to establish new initiatives for cultural activities in partnership with community groups and networks

Events Applications:

1. Application received from Maida Vale Baptist Church for Carols at Maida Vale

Thank A Volunteer Day:

- 1. 150 RSVP's received in previous year, many last minute acceptances.
- 2. Thank You Certificate and red flower to be presented to all volunteers.
- 3. Shire President and CEO to open event.
- 4. Lions Club of Lesmurdie to assist with catering.
- 5. Volunteer Coordinator, Environmental Services Coordinator and Library Staff to assist with presentation of event.

Corymbia Festival:

LotteryWest Funding Application for \$15,000 submitted.

Woodlupine Seniors Banner project planning underway.

Confirmation of Freestyle Now BMX.

Development of branding underway.

Seniors Week:

All events successfully completed.

- 1. Opening concert Sunday 200 attendees. Opening speech by Shire President. Included afternoon tea.
- 2. Bingo Monday 98 attendees. Woodlupine Family Community Centre. Included afternoon tea.
- 3. Fish and Chips at Ciccerello's Tuesday 180 attendees.
- 4. Have a Go Day Wednesday 80 attendees. Two buses to and from Burswood Park. Bad weather affected some activities.
- 5. RAAF Bullcreek Lunch Thursday 120 attendees. Lunch provided.
- 6. Dance Friday 110 attendees. Shire President and CEO attended. Thank you speech by Shire President. Afternoon tea provided.

Australia Day:

Project proposal underway.

Outcome: 1.5 Opportunities and support for young people

Strategy: 1.5.1 Facilitate a coordinated approach to identifying and meeting the needs of young people by working with other government, community and private sector

agencies to ensure the efficient use of resources

Strategy:	1.5.1 Facilitate a coordinated apagencies to ensure the efficient of	proach to identifying and meeting the needs of young peouse of resources	ople by working w	rith other government, co	mmunity and priva	ate sector	
leisure and recre	e an annual programme of eation activities for young g all young people are	Darren Jones - Manager Community Development		Ongoing	01/07/2009	30/06/2014	No Targets Set

PROGRESS COMMENTS

November 2009

An annual program has been developed for young people within the community of the Shire of Kalamunda. The program includes activities such as Kala Kranks music workshops, Arts in the Park, BMX and Skate coaching clinics, the Youth Art Exhibition and Workshops, Changemakers community service projects, a blacksmithing project, Youth week 2010 and the 'Do It With Denim' program.

Kala Kranks music workshops finished in early November with a grand finale concert. A skate and BMX coaching clinic is scheduled for Saturday December 5, 2009 at the Kalamunda Skate Park.

Goal: 2 BUILT ENVIRONMENT – An integrated built environment

Outcome: 2.1 Improved asset management to meet community needs today and in the future

Strategy: 2.1.1 Develop and implement a policy and structure to ensure the effective management of Shire owned and managed land and buildings

2.1.1.7 Oversee the investigation of private and public partnerships on Shire owned and vested land

James Trail - Chief Executive Officer

Ongoing

01/07/2009

No Targets

30/06/2014

Set

PROGRESS COMMENTS

Currently 3 properties are being investigated for possible development opportunities.

The properties are:

Hale Road Forrestfield - Woodlupine Site Welshpool Road East Wattle Grove 3 Lewis Road

Meeting has been arranged with Department of Housing and Works

Concept plan and scheme amendment documentation being prepared for Hale Road site

Meeting taken place with Dept of Aged Services and Housing and Works

2.1.1.10 Review Council's long-term
ownership of individual building assets,
taking into consideration the required
functional level of service, the community's
expectations and asset rationalisation.

Steve McKay - Manager of Property and Procurement

25.00%

In Progress (

01/07/2009 30/06/2011

No Targets

No Targ

PROGRESS COMMENTS

Data base of property being developed in excel. some property already identified for development is progressing towards a review to Council on 15/01/2010

Strategy: 2.1.3 Implement an effective asset management framework

Strategy:	2.1.3 Implement an effective ass	set management framework					
	p and implement Asset Management Plans.	Chaminda Dassanayake - Infrastructure Engineer	55.00%	In Progress	01/07/2009	30/06/2011	No Targets Set

PROGRESS COMMENTS

The development of the Infrastructure Asset Management plans for the individual class of assets has started. To develop the Plans, task for the collection of condition data for the road network has been allocated to Australian Road Research Board (ARRB) whilst for the collection of footpath condition data, Opus international has been engaged for the purpose.

ARRB intends to start the condition survey early December and it is expected that by middle of February, the information will be made available that can be used for predictive modelling & for the development of long term financial plans by using ROMAN (Road Management system).

Similarly the information from Opus International will be used to develop long term financial plans for footpaths.

ARRB has started condition survey of the road network on 30th November. This survey will be conducted for only 50% of the road network within the financial year 2009/10. OPUS international commenced the footpath condition survey in the middle of the month.

Strategy: 2.1.6 Ensure the local plate demographic of our community and the strategy of the strategy of the strategy of the strategy.	anning scheme, strategy and policies appropriately address the munity	e future supply and	demand and needs and	expectations of th	ne total	
2.1.6.1 Complete draft of Local Planning Strategy	Rory O'Brien - Director Planning and Development Services	55.00%	In Progress	01/07/2009	30/06/2010	No Targets Set

PROGRESS COMMENTS

As I will finish as Director in a month and Clayton will be doing my present job there has been little progress. It is intended that I will focus on completing the Local Planning Strategy as my first priority when I move to my past time position in 2010.

Goal:	4 ECONOMIC DEVELOPMENT	– A prosperous economy					
Outcome:	4.1 Improved transport access to	Improved transport access to Perth CBD and other major centres / facilities					
Strategy:	4.1.2 Advocate for the extension	of rail facilities to the Perth airport and the Kalamunda re	egion				
Airport Rail route	ation of preferred Perth e alignment and location of east of Perth International	Andrew Fowler-Tutt - Manager - Strategic Planning	30.00%	In Progress	01/07/2009	30/06/2010	No Targets Set

PROGRESS COMMENTS

Key stakeholder group has been organised on the preferred rail route option.

Four options for a station in High Wycombe put forward.

Consultants had indicated that next meeting to identify preferred route was to be mid July. July meeting cancelled, no date provided as yet for revised meeting time.

Outcome: 4.3 A recognised tourist destination on the City fringe

Strategy: 4.3.3 Identify funding and project opportunities to enhance the Shire both for residents and as a destination for visitors

4.3.3.2 Promote tourism initiatives within	Kevin O'Connor - Director Community	Ongoing	01/07/2009	30/06/2014	No Targets
the Shire.	Development				Set

PROGRESS COMMENTS

The Shire of Kalamunda, in partnership with Mundaring Shire and other tourism stakeholders, will be marketing the Perth Hills destination via the next edition of the Experience Perth (Tourism WA) Holiday Planner.

A draft DL sized brochure promoting the Perth Hills as a destination is currently being printed.

Goal: 5 GOVERNANCE AND ORGANISATION – A leading organisation

Outcome: 5.1 Governance and planning

Strategy: 5.1.4 Ensure appropriate systems and procedures are in place to comply with statutory compliance and enhance effective business management

5.1.4.3 Undertake a comprehensive review of the meeting support function (agendas; report settlement, copying, distribution, etc; and minutes including responsibility for Local Government Act compliance).

Neil Wilson - Director Corporate Services 50.00% In Progress 01/07/2009

PROGRESS COMMENTS

This project has commenced with initial thoughts being developed as to the copy/print function. The final report is expected to be reported through the CEO to EMT in the new year.

There have been a number of meetings involving the Manager of Corporate Support, the PA's and Ian Kinner addressing the Agenda and Minute Functions.

The first round of meetings using the synergy system has taken place and issues are being ironed out on an ongoing basis.

Outcome: 5.2 Excellence in customer service and community consultation

Strategy: 5.2.2 Ensure all people are able to receive information from the Shire in a format that will enable them to access the information

5.2.2.8 Oversee the upgrade of the Shire's website.

Nicole O'Neill - Public Relations Officer

70.00%

In Progress

01/07/2009

30/06/2010

30/06/2010

No Targets Set

No Targets

Set

PROGRESS COMMENTS

New Community Connect Portal is currently under development. Skins have been finalised and Stage 1 of implementation has been approved.

Camms completed installation of the product by late November, allowing for testing this month (December) A number of issues have been logged with Camms.

Completion (Go Live) Date Scheduled for 4 January 2010.

Strategy: 5.2.6 Maintain high levels of satisf

5.2.6 Maintain high levels of satisfaction with customer service internally and externally to the organisation through the development and implementation of a

customer service charter and plan.

5.2.6.5 Develop a Customer Service Charter.

Hazel Smallwood - Manager Corporate Support

0.00%

Not Started

01/01/2010

30/06/2010

No Targets Set

PROGRESS COMMENTS

Development of Charter will commence in January 2010 following the completion of the Customer Service Strategy, and Customer Service Plan (see the explanation below).

The CAMMS Service Review and outcomes of the Asset Management Review will assist in providing information to the Charter. The Shire's Customer Service Strategy is currently being developed as a Leadership Programme Project. This will be completed by December 2009. Customer Services Plan 09/10 has been drafted and consultation with Directors is proceeding prior to final presentation to EMT.

Outcome: 5.3 Growth in innovative services

usiness units to better deliver business unit and organis	ational goals				
Davina Sandhu - Manager Human Resources & Organisational Development	42.00%	In Progress	01/07/2009	30/06/2010	No Targets Set
	s that have just been	completed. Employee	Recognition police	y is being	
and standards offered by the Shire to ensure they mee	t community needs				
Duncan Wilson - Manager - Building Services	35.00%	In Progress	01/07/2009	30/06/2010	No Targets Set
as to increase efficiencies.					
ng sources					
ding including borrowings and sale of assets					
Neil Wilson - Director Corporate Services	40.00%	In Progress	01/07/2009	30/06/2010	No Targets Set
	Davina Sandhu - Manager Human Resources & Organisational Development ysis, extracting information from performance appraisal on the incentive. and standards offered by the Shire to ensure they meet Duncan Wilson - Manager - Building Services as to increase efficiencies. ng sources ding including borrowings and sale of assets	Davina Sandhu - Manager Human Resources & 42.00% Organisational Development ysis, extracting information from performance appraisals that have just been the incentive. and standards offered by the Shire to ensure they meet community needs Duncan Wilson - Manager - Building Services 35.00% as to increase efficiencies. ng sources ding including borrowings and sale of assets	Davina Sandhu - Manager Human Resources & 42.00% In Progress ysis, extracting information from performance appraisals that have just been completed. Employee in the incentive. and standards offered by the Shire to ensure they meet community needs Duncan Wilson - Manager - Building Services 35.00% In Progress as to increase efficiencies. In g sources ding including borrowings and sale of assets	Davina Sandhu - Manager Human Resources & 42.00% In Progress 01/07/2009 ysis, extracting information from performance appraisals that have just been completed. Employee Recognition policing into incentive. and standards offered by the Shire to ensure they meet community needs Duncan Wilson - Manager - Building Services 35.00% In Progress 01/07/2009 as to increase efficiencies. ng sources ding including borrowings and sale of assets	Davina Sandhu - Manager Human Resources & 42.00% In Progress 01/07/2009 30/06/2010 ysis, extracting information from performance appraisals that have just been completed. Employee Recognition policy is being nth incentive. and standards offered by the Shire to ensure they meet community needs Duncan Wilson - Manager - Building Services 35.00% In Progress 01/07/2009 30/06/2010 as to increase efficiencies. In g sources ding including borrowings and sale of assets

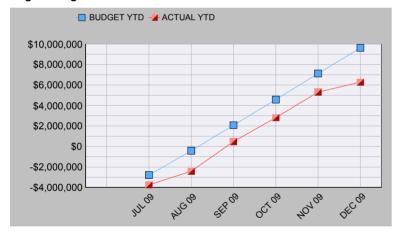
This strategy will form part of the 2010-2011 budget process and will build upon ideas developed and shown in the adopted 5 year forward financial plan. This is a linnear process.

Directorate Budgets

Community Development



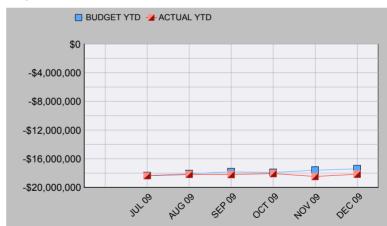
Engineering Services



Chief Executive Office



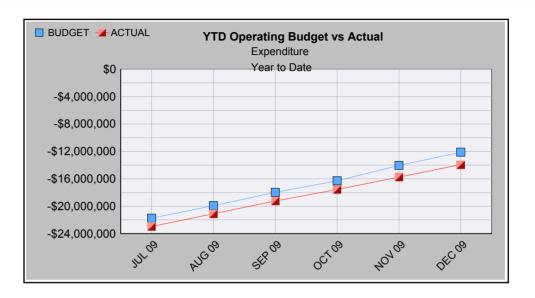
Corporate Services



Planning and Development Services



Financial Report-Organisational Summary



Financial Report-Organisational Summary

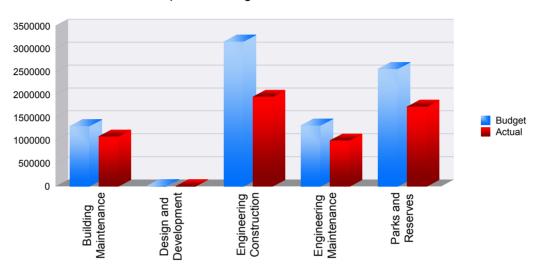
		Variance %	Variance \$	Actual & Committed YTD	Budget YTD	Annual Budget	Actual YTD	Committed YTD
EXPENDITURE								
CEO Directorate	8	7.74%	\$51,183.00	\$711,642.00	\$660,459.00	\$1,170,052.00	\$711,642.00	\$0.00
Human Resources		-8.56%	(\$23,064.00)	\$246,356.00	\$269,420.00	\$488,280.00	\$246,356.00	\$0.00
Community Development		-411.94%	(\$330,405.00)	(\$250,198.00)	\$80,207.00	\$206,741.00	(\$250,198.00)	\$0.00
Community Development Directorate	8	9.57%	\$27,600.00	\$315,903.00	\$288,303.00	\$568,502.00	\$315,903.00	\$0.00
Community Development Management	8	77.69%	\$16,608.00	\$37,983.00	\$21,375.00	\$41,438.00	\$37,983.00	\$0.00
Cultural Development	8	14.00%	\$18,037.00	\$146,806.00	\$128,769.00	\$249,806.00	\$146,806.00	\$0.00
Environmental Health		-3.36%	(\$8,278.00)	\$237,677.00	\$245,954.00	\$503,093.00	\$237,677.00	\$0.00
KHACC Services	8	-162,714.81%	\$175,732.00	\$175,624.00	(\$108.00)	\$7.00	\$175,624.00	\$0.00
Library Services		-7.17%	(\$43,172.00)	\$558,525.00	\$601,697.00	\$1,177,833.00	\$558,525.00	\$0.00
Recreation Centres	8	18.49%	\$24,928.00	\$159,710.00	\$134,782.00	\$265,527.00	\$159,710.00	\$0.00
Corporate Services Directorate		-6.75%	(\$14,583.00)	\$201,184.00	\$215,767.00	\$436,185.00	\$201,184.00	\$0.00
Customer Services		-7.78%	(\$14,275.00)	\$169,042.00	\$183,317.00	\$362,764.00	\$169,042.00	\$0.00
Financial Services		2.89%	(\$545,115.00)	(\$19,403,892.00)	(\$18,858,778.00)	(\$19,547,511.00)	(\$19,403,892.00)	\$0.00
Governance		-3.80%	(\$1,529.00)	\$38,679.00	\$40,208.00	\$78,467.00	\$38,679.00	\$0.00
Information Technology		-28.17%	(\$163,098.00)	\$415,859.00	\$578,957.00	\$1,031,169.00	\$415,859.00	\$0.00
Property and Procurement	8	3.24%	\$2,229.00	\$70,922.00	\$68,692.00	\$132,988.00	\$70,922.00	\$0.00
Rangers		-5.64%	(\$16,056.00)	\$268,202.00	\$284,257.00	\$603,029.00	\$268,202.00	\$0.00
Records		-13.89%	(\$14,156.00)	\$87,704.00	\$101,861.00	\$198,387.00	\$87,704.00	\$0.00
Asset Management		-94.33%	(\$282,287.00)	\$16,951.00	\$299,238.00	\$598,475.00	\$16,951.00	\$0.00
Building Maintenance		-38.67%	(\$1,673,987.00)	\$2,654,681.00	\$4,328,667.00	\$8,654,722.00	\$2,654,681.00	\$0.00
Design and Development	8	5.01%	\$30,137.00	\$631,273.00	\$601,136.00	\$1,194,599.00	\$631,273.00	\$0.00
Engineering Construction		-29.18%	(\$429,778.00)	\$1,042,700.00	\$1,472,478.00	\$2,945,312.00	\$1,042,700.00	\$0.00
Engineering Maintenance	8	0.45%	\$8,203.00	\$1,813,031.00	\$1,804,827.00	\$3,582,453.00	\$1,813,031.00	\$0.00
Engineering Operations		-27.82%	(\$4,620.00)	\$11,982.00	\$16,602.00	\$33,257.00	\$11,982.00	\$0.00
Engineering Services Directorate		-66.96%	(\$559,388.00)	\$275,913.00	\$835,301.00	\$1,671,815.00	\$275,913.00	\$0.00
Fleet and Plant Management	8	19.94%	\$108,083.00	\$649,931.00	\$541,848.00	\$1,017,065.00	\$649,931.00	\$0.00
Parks and Reserves		-6.26%	(\$146,044.00)	\$2,183,643.00	\$2,329,687.00	\$4,635,972.00	\$2,183,643.00	\$0.00
Waste		15.06%	(\$393,138.00)	(\$3,003,322.00)	(\$2,610,185.00)	(\$98,763.00)	(\$3,003,322.00)	\$0.00
Building Services		-116.18%	(\$53,322.00)	(\$7,426.00)	\$45,896.00	\$89,798.00	(\$7,426.00)	\$0.00

December 30, 2009 Page 19 of 37

Environment		-10.94%	(\$22,998.00)	\$187,071.00	\$210,069.00	\$460,981.00	\$187,071.00	\$0.00
Planning and Development Services Directorate	Ø	-17.77%	(\$30,976.00)	\$143,311.00	\$174,287.00	\$349,857.00	\$143,311.00	\$0.00
Statutory Planning		-18.37%	(\$49,165.00)	\$218,367.00	\$267,532.00	\$520,623.00	\$218,367.00	\$0.00
Strategic Planning	Ø	-100.00%	(\$24,996.00)	\$0.00	\$24,996.00	\$50,000.00	\$0.00	\$0.00
Sub-Total Expenditure	(94.99%	(\$4,381,688.00)	(\$8,994,168.00)	(\$4,612,480.00)	\$13,672,922.00	(\$8,994,168.00)	\$0.00
OVERALL NET	Ø	94.99%	(\$4,381,688.00)	(\$8,994,168.00)	(\$4,612,480.00)	\$13,672,922.00	(\$8,994,168.00)	\$0.00

Engineering Financial Summary

Engineering Financial Summary Graph YTD Budget vs Actual



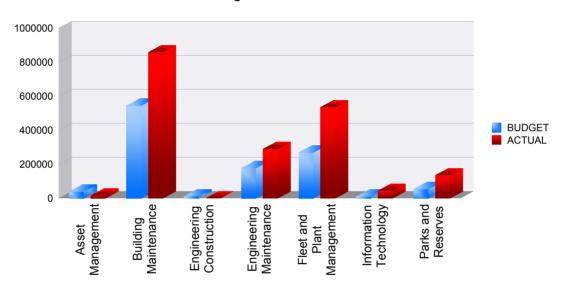
Engineering Financial Summary

	Variance %	Variance \$	Actual & Committed YTD	Budget YTD	Annual Budget	Actual YTD	Committed YTD
	/0	<u> </u>					115
BUILDING MAINTENANCE							
Manage the programmed maintenance of existing buildings	18.75%	\$147,851.00	\$936,245.00	\$788,394.00	\$1,576,762.00	\$936,245.00	\$0.00
TOTAL	18.75%	\$147,851.00	\$936,245.00	\$788,394.00	\$1,576,762.00	\$936,245.00	\$0.00
DESIGN AND DEVELOPMENT							
Review and improve the design of Kalamunda Road, from Roe Highway to Newburn Road.	-82.20%	(\$24,660.00)	\$5,340.00	\$30,000.00	\$60,000.00	\$5,340.00	\$0.00
TOTAL	-82.20%	(\$24,660.00)	\$5,340.00	\$30,000.00	\$60,000.00	\$5,340.00	\$0.00
ENGINEERING CONSTRUCTION							
Construction of Abernethy Road dual carriageway.	3.74%	\$8,665.00	\$239,767.00	\$231,102.00	\$462,207.00	\$239,767.00	\$0.00
Implement annual drainage construction programme.	16.41%	\$55,794.00	\$395,772.00	\$339,978.00	\$680,000.00	\$395,772.00	\$0.00
Implement annual road construction programme.	-15.55%	(\$210,633.00)	\$1,143,705.00	\$1,354,338.00	\$2,708,849.00	\$1,143,705.00	\$0.00
Implement the annual footpath construction programme.	-23.39%	(\$51,840.00)	\$169,788.00	\$221,628.00	\$443,300.00	\$169,788.00	\$0.00
Oversee the widening of Kalamunda Road adjacent to the Lifestyle Village	-100.00%	(\$39,996.00)	\$0.00	\$39,996.00	\$80,000.00	\$0.00	\$0.00
TOTAL	-118.79%	(\$238,010.00)	\$1,949,032.00	\$2,187,042.00	\$4,374,356.00	\$1,949,032.00	\$0.00
ENGINEERING MAINTENANCE							
Implement annual drainage maintenance programme.	-11.85%	(\$35,536.00)	\$264,266.00	\$299,802.00	\$599,600.00	\$264,266.00	\$0.00
Implement annual footpath maintenance programme.	-22.28%	(\$30,481.00)	\$106,319.00	\$136,800.00	\$273,600.00	\$106,319.00	\$0.00
Implement annual roads maintenance programme.	13.84%	\$75,016.00	\$616,966.00	\$541,950.00	\$1,083,900.00	\$616,966.00	\$0.00
TOTAL	-20.29%	\$8,999.00	\$987,551.00	\$978,552.00	\$1,957,100.00	\$987,551.00	\$0.00
PARKS AND RESERVES							
Enhance and maintain building environs, parks and streetscapes through tree and shrub planting	1.49%	\$1,744.00	\$118,246.00	\$116,502.00	\$233,000.00	\$118,246.00	\$0.00
Implement Woodlupine Living Stream Project plan for the public open space area identified under the Wattle Grove urban area U9 structure plan.	-54.72%	(\$56,089.00)	\$46,409.00	\$102,498.00	\$205,000.00	\$46,409.00	\$0.00
Maintain Category 1 Reserves in a safe condition for organised sporting use	-0.36%	(\$1,204.00)	\$326,198.00	\$327,402.00	\$654,800.00	\$326,198.00	\$0.00
Maintain Category 1 Road Verges	21.86%	\$15,304.00	\$85,306.00	\$70,002.00	\$140,000.00	\$85,306.00	\$0.00
Maintain Category 2 Reserves in a safe condition for passive recreation	-9.33%	(\$35,584.00)	\$345,668.00	\$381,252.00	\$762,500.00	\$345,668.00	\$0.00
Maintain Category 2 Road Verges	18.10%	\$10,472.00	\$68,324.00	\$57,852.00	\$115,700.00	\$68,324.00	\$0.00
Maintain Category 3 Reserves in a safe condition for passive recreation	-17.31%	(\$14,515.00)	\$69,335.00	\$83,850.00	\$167,700.00	\$69,335.00	\$0.00

OVERALL NET	-282.31%	(\$314,205.00)	\$5,447,445.00	\$5,761,650.00	\$11,523,518.00	\$5,447,445.00	\$0.00
TOTAL	-79.78%	(\$208,385.00)	\$1,569,277.00	\$1,777,662.00	\$3,555,300.00	\$1,569,277.00	\$0.00
Maintain Category 4 Road Verges	-25.23%	(\$117,154.00)	\$347,048.00	\$464,202.00	\$928,400.00	\$347,048.00	\$0.00
Maintain Category 4 (Bush) Reserves in a safe condition	-4.54%	(\$4,896.00)	\$102,906.00	\$107,802.00	\$215,600.00	\$102,906.00	\$0.00
Maintain Category 3 Road Verges	-9.74%	(\$6,463.00)	\$59,837.00	\$66,300.00	\$132,600.00	\$59,837.00	\$0.00

Asset Financial Summary-Graph

Asset Financial Summary Graph YTD Budget vs Actual

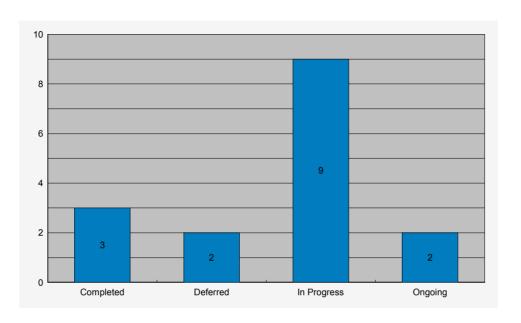


Assets Financial Summary

			A . () O				
	Variance %	Variance \$	Actual & Committed YTD	Budget YTD	Annual Budget	Actual YTD	Committed YTD
ASSET MANAGEMENT							
Form a small multi-discipline team to assess and select the most suitable asset management software: Prioritise acquiring, installing and training for the software.	-71.26%	(\$42,047.00)	\$16,951.00	\$58,998.00	\$118,000.00	\$16,951.00	\$0.00
TOTAL	-71.26%	(\$42,047.00)	\$16,951.00	\$58,998.00	\$118,000.00	\$16.951.00	\$0.00
TOTAL	7 1.20 70	(4 :=,0 :: :00)	\$10,001.00	\$35,555.55	ψ110,000.00	ψ.ο,οοοο	\$0.00
BUILDING MAINTENANCE							
Manage the installation of carpark lighting at Hartfield Park	-100.00%	(\$40,002.00)	\$0.00	\$40,002.00	\$80,000.00	\$0.00	\$0.00
Manage the installation of lighting at Reid Oval	46.37%	\$34,521.00	\$108,963.00	\$74,442.00	\$148,883.00	\$108,963.00	\$0.00
Manage the installation of sports lighting and extension to the Pioneer Park Complex	-100.00%	(\$70,002.00)	\$0.00	\$70,002.00	\$140,000.00	\$0.00	\$0.00
Manage the replacement of the roof and insulation to courts 5 and 6 at Ray Owen Sport Centre	119.28%	\$89,465.00	\$164,465.00	\$75,000.00	\$150,000.00	\$164,465.00	\$0.00
Manage the supply and installation of sports lighting to the soccer oval at Hartfield Park	83.39%	\$191,382.00	\$420,870.00	\$229,488.00	. ,	\$420,870.00	\$0.00
Oversee the replacement of the asbestos roof at the Hartfield Park Country Club	-55.42%	(\$20,506.00)	\$16,490.00	\$36,996.00	\$74,000.00	\$16,490.00	\$0.00
Oversee the upgrade of the Kalamunda Bowling Club - installation of synthetic greens, carpark lighting, etc.	34.73%	\$17,968.00	\$69,694.00	\$51,726.00	. ,	\$69,694.00	\$0.00
Oversee the upgrade of the Kalamunda Out of School Care building (12 Grove Road)	143.59%	\$46,808.00	\$79,406.00	\$32,598.00	. ,	\$79,406.00	\$0.00
TOTAL	171.94%	\$249,634.00	\$859,888.00	\$610,254.00	\$1,220,500.00	\$859,888.00	\$0.00
ENGINEERING CONSTRUCTION							
Implement the construction of additional carparks at Recreation Centres	-100.00%	(\$75,000.00)	\$0.00	\$75,000.00	\$150,000.00	\$0.00	\$0.00
TOTAL	-100.00%	(\$75,000.00)	\$0.00	\$75,000.00	\$150,000.00	\$0.00	\$0.00
ENGINEERING MAINTENANCE							
Maida Vale Reserve Carpark - seal gravel	62.66%	\$84,591.00	\$219,591.00	\$135,000.00	\$270,000.00	\$219,591.00	\$0.00
Manage car park and drainage improvements at Scott Reserve	43.70%	\$21,446.00	\$70,514.00	\$49,068.00	\$98,139.00	\$70,514.00	\$0.00
TOTAL	106.36%	\$106,037.00	\$290,105.00	\$184,068.00	\$368,139.00	\$290,105.00	\$0.00
FLEET AND PLANT MANAGEMENT							
Implement the annual heavy Fleet Replacement Programme.	-54.83%	(\$152,617.00)	\$125,711.00	\$278,328.00	\$556,651.00	\$125,711.00	\$0.00
Implement the annual light fleet replacement programme.	110.11%	\$215,210.00	\$410,660.00	\$195,450.00	\$390,900.00	\$410,660.00	\$0.00
TOTAL	55.28%	\$62,593.00	\$536,371.00	\$473,778.00	\$947,551.00	\$536,371.00	\$0.00

INFORMATION TECHNOLOGY											
Implement a storage area network (SAN).	48.17%	\$14,452.00	\$44,452.00	\$30,000.00	\$60,000.00	\$44,452.00	\$0.00				
TOTAL	48.17%	\$14,452.00	\$44,452.00	\$30,000.00	\$60,000.00	\$44,452.00	\$0.00				
PARKS AND RESERVES											
Install in-ground reticulation at Ray Owen Reserve	109.45%	\$71,100.00	\$136,056.00	\$64,956.00	\$129,916.00	\$136,056.00	\$0.00				
TOTAL	109.45%	\$71,100.00	\$136,056.00	\$64,956.00	\$129,916.00	\$136,056.00	\$0.00				
OVERALL NET	319.94%	\$386,769.00	\$1,883,823.00	\$1,497,054.00	\$2,994,106.00	\$1,883,823.00	\$0.00				

Assets Financial Summary Projects



Assets Financial Summary Details

At least 90% of action target achieved



Between 70 and 90% of action target achieved



Less than 70% of action target achieved

ACTION	START DATE	COMP. DATE	%COMP	STATUS	YTD ACTUAL EXPEND.	ANNUAL BUDGET	FORECAST	PROGRESS
2.3.2.48 Oversee the upgrade of the Kalamunda Out of School Care building (12 Grove Road)	01/07/2009	30/06/2010	100	Completed	\$79,406.00	\$65,192.00	\$0.00	No Targets Set
PROGRESS COMMENTS			•					
Works completed. Occupation occurred on t	ime.							
2.3.2.44 Implement the annual heavy Fleet Replacement Programme.	01/07/2009	30/06/2014		Ongoing	\$125,711.00	\$556,651.00	\$0.00	No Targets Set
PROGRESS COMMENTS				•				
The advertisement for the 'Replacement Ro	ad Sweeper' Ter	nder has now clos	ed and is curr	rently being analy	sed. A report will go to	Council during the Nov	ember 2009	
The advertisement for the 'Replacement Ros round of meetings. 2.3.3.39 Oversee the replacement of he asbestos roof at the Hartfield Park	ad Sweeper' Ter	nder has now clos 30/06/2010	ed and is curr 25	rently being analy	sed. A report will go to	Council during the Nov \$74,000.00	ember 2009 \$0.00	No Targets Set
PROGRESS COMMENTS The advertisement for the 'Replacement Roground of meetings. 2.3.3.39 Oversee the replacement of the asbestos roof at the Hartfield Park Country Club PROGRESS COMMENTS				1	· · ·			
The advertisement for the 'Replacement Ros round of meetings. 2.3.3.39 Oversee the replacement of he asbestos roof at the Hartfield Park Country Club	01/10/2009 et with club officithe same time as	30/06/2010 als. Initial drawing the roof is being	25 s produced a replaced will	In Progress and reviewed. Add	\$16,490.00	\$74,000.00 to be identified and co	\$0.00	

of Kalamunda					0	ctober to December 2009	- Quarterly	Progress Re
2.3.3.40 Oversee the upgrade of the Kalamunda Bowling Club - installation of synthetic greens, carpark lighting, etc.	01/07/2009	30/06/2010	95	In Progress	\$69,694.00	\$103,455.00	\$0.00	No Targets Set
PROGRESS COMMENTS This project has now reached practical co	mpletion, with only	a few minor outsta	anding issue	S.				
2.3.3.27 Manage the installation of sports lighting and extension to the Pioneer Park Complex	01/07/2009	31/12/2010	27	In Progress	\$0.00	\$140,000.00	\$0.00	No Targets Set
PROGRESS COMMENTS Pending cash in lieu of approval.	•							
2.3.3.34 Manage car park and drainage improvements at Scott Reserve	01/07/2009	30/06/2010	95	In Progress	\$70,514.00	\$98,139.00	\$0.00	No Targets Set
PROGRESS COMMENTS Majority completed, with some outstanding	g items.							
5.5.1.11 Implement a storage area network (SAN).	01/07/2009	30/06/2010	50	In Progress	\$44,452.00	\$60,000.00	\$0.00	No Targets Set
PROGRESS COMMENTS Proposal being developed.	•							
2.3.3.24 Install in-ground reticulation at Ray Owen Reserve	01/07/2009	30/11/2009	100	Completed	\$136,056.00	\$129,916.00	\$0.00	No Targets Set
PROGRESS COMMENTS Project completed.						•		
2.3.4.16 Implement the construction of additional carparks at Recreation	01/07/2009	30/06/2010	0	Deferred	\$0.00	\$150,000.00	\$0.00	No Targets Set

No budget for unspecified car park construction. Scott Reserve and Maida Vale Reserve carparks listed separately. Hartfield Park Rec Centre carpark expansion pending Cash In Lieu funding. Application awaiting release of Hartfield Park Master Plan.

Shire of Kalamunda					Oc	ctober to December 2009	- Quarterly	Progress Report
2.3.3.26 Manage the supply and installation of sports lighting to the soccer oval at Hartfield Park	01/07/2009	31/03/2010	80	In Progress	\$420,870.00	\$458,970.00	\$0.00	No Targets Set
PROGRESS COMMENTS The lighting installation is in progress and	the wiring is in pla	ace. The transform	ner and light t	owers are due for	delivery. Simon Miller	is project manager		
2.1.2.2 Form a small multi-discipline team to assess and select the most suitable asset management software:	01/07/2009	31/05/2010	20	In Progress	\$16,951.00	\$118,000.00	\$0.00	No Targets Set

PROGRESS COMMENTS

training for the software.

A multi-discipline team was formed. A number of meetings were held to receive feedback and to understand the team's expectations regarding software requirement. The team members are as below:

- 1. Manager Financial Services (Corporate Services)
- 2. Infrastructure Engineer (Engineering Services)
- 3. IT Coordinator (Corporate Services)
- 4. Coordinator Parks and Reserves (Engineering Services)
- 5. Manager Technical Services (Engineering Services)
- 6. Manager Strategic planning (Planning & Development Services)

The team after having few weekly meetings formalised the software specifications & the matrix for the selection of software.

Advertisement was placed in the West Australian on 7th November, 2009 seeking expression of interest from the prospective software suppliers.

The next stage for the selection of the software will be commencing after receiving submissions from the suppliers in response to the advertisement.

The head stage for the delegation of the del		morroung arter rece.	9 0 0.0111100	ionio monii ano oaip	phonon in roop office to the			
2.3.3.25 Manage the replacement of the roof and insulation to courts 5 and 6 at Ray Owen Sport Centre	01/09/2009	30/01/2010	100	In Progress	\$164,465.00	\$150,000.00	\$0.00	No Targets Set
PROGRESS COMMENTS								
Contract has been let for this project and	work is in progress	3.						
2.3.3.36 Manage the installation of lighting at Reid Oval	01/07/2009	30/06/2010	98	In Progress	\$108,963.00	\$148,883.00	\$0.00	No Targets Set

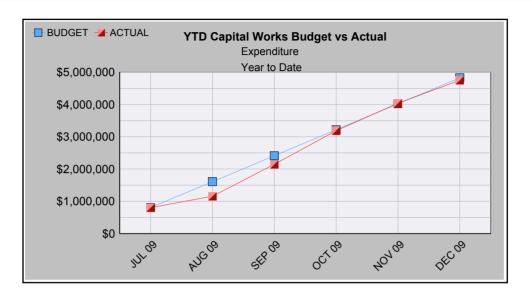
PROGRESS COMMENTS

Lighting installation at practical completion. On site inspection by Electrical Consultant identified minor outstanding items that need to be rectified prior to final payment.

Lights are currently fully operational and handed over to club for use.

hire of Kalamunda					C	October to December 20	09 - Quarterly	Progress Report
2.3.2.45 Maida Vale Reserve Carpark - seal gravel	01/07/2009	30/06/2010	100	Completed	\$219,591.00	\$270,000.00	\$0.00	No Targets Set
PROGRESS COMMENTS Works completed.								
2.3.2.43 Implement the annual light fleet replacement programme.	01/07/2009	30/06/2014		Ongoing	\$410,660.00	\$390,900.00	\$0.00	No Targets Set
PROGRESS COMMENTS								
On-going based on fleet utilisation.								

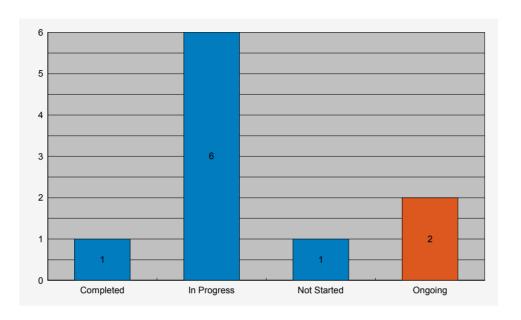
Financial Report-Organisational Summary



Capital Works Financial Summary

	Variance	Variance	Actual &	Budget	Annual	Actual	Committed
	%	\$	Committed YTD	YTD	Budget	YTD	YTD
BUILDING MAINTENANCE							
Coordinate the implementation of the Fleming Reserve Redevelopment Plan.	-99.27%	(\$461,630.00)	\$3,370.00	\$465,000.00	\$930,000.00	\$3,370.00	\$0.00
Manage the construction of a new amenities building for the staff at the Shire's Operations Centre	-98.65%	(\$1,035,835.00)	\$14,165.00	\$1,050,000.00	\$2,100,000.00	\$14,165.00	\$0.00
Manage the refurbishment of the Kalamunda swimming pool	-62.46%	(\$458,423.00)	\$275,419.00	\$733,842.00	\$1,467,696.00	\$275,419.00	\$0.00
TOTAL	-260.38%	(\$1,955,888.00)	\$292,954.00	\$2,248,842.00	\$4,497,696.00	\$292,954.00	\$0.00
ENGINEERING CONSTRUCTION							
Construction of Abernethy Road dual carriageway.	3.74%	\$8,665.00	\$239,767.00	\$231,102.00	\$462,207.00	\$239,767.00	\$0.00
mplement annual road construction programme.	-15.55%	(\$210,633.00)	\$1,143,705.00	\$1,354,338.00	\$2,708,849.00	\$1,143,705.00	\$0.00
TOTAL	-11.81%	(\$201,968.00)	\$1,383,472.00	\$1,585,440.00	\$3,171,056.00	\$1,383,472.00	\$0.00
ENGINEERING SERVICES DIRECTORATE							
Manage the development of the Kalamunda Community and Cultural Centre.	-94.28%	(\$2,404,228.00)	\$145,772.00	\$2,550,000.00	\$5,100,000.00	\$145,772.00	\$0.00
TOTAL	-94.28%	(\$2,404,228.00)	\$145,772.00	\$2,550,000.00	\$5,100,000.00	\$145,772.00	\$0.00
INFORMATION TECHNOLOGY							
Upgrade of the telephone system and procedures regarding incoming calls to the Shire.	-100.00%	(\$124,998.00)	\$0.00	\$124,998.00	\$250,000.00	\$0.00	\$0.00
TOTAL	-100.00%	(\$124,998.00)	\$0.00	\$124,998.00	\$250,000.00	\$0.00	\$0.00
KHACC SERVICES							
Manage the construction of the extension to provide additional accommodation at the Peter Anderton Lodge	93,555.00%	\$93,555.00	\$93,555.00	\$0.00	\$0.00	\$93,555.00	\$0.00
TOTAL	93,555.00%	\$93,555.00	\$93,555.00	\$0.00	\$0.00	\$93,555.00	\$0.00
PARKS AND RESERVES							
mplement Woodlupine Living Stream Project plan for the public open space area identified under the Wattle Grove urban area U9 structure plan.	-54.72%	(\$56,089.00)	\$46,409.00	\$102,498.00	\$205,000.00	\$46,409.00	\$0.00
TOTAL	-54.72%	(\$56,089.00)	\$46,409.00	\$102,498.00	\$205,000.00	\$46,409.00	\$0.00
OVERALL NET	93,033.81%	(\$4,649,616.00)	\$1,962,162.00	\$6,611,778.00	\$13,223,752.00	\$1,962,162.00	\$0.00

Capital Works Projects



Capital Works Details

At least 90% of action target achieved



Between 70 and 90% of action target achieved



Less than 70% of action target achieved

ACTION	START DATE	COMP. DATE	%COMP	STATUS	YTD ACTUAL EXPEND.	ANNUAL BUDGET	FORECAST	PROGRESS
2.3.2.46 Manage the construction of the extension to provide additional accommodation at the Peter Anderton Lodge	01/07/2009	30/06/2010	50	In Progress	\$93,555.00	\$0.00	\$0.00	No Targets Set
PROGRESS COMMENTS								
Office accommodation Kalamunda Commun	ity Care tender	has been let and v	works have co	mmenced.				
2.3.3.28 Coordinate the implementation of the Fleming Reserve Redevelopment Plan.	01/07/2009	30/06/2011	20	In Progress	\$3,370.00	\$930,000.00	\$0.00	No Targets Set
PROGRESS COMMENTS	-11							
Quotes are currently being sought for Stage	1 footpath cons	truction. Due for c	ommenceme	nt early Jan 2010				
2.3.4.7 Implement annual road construction programme.	01/07/2009	30/06/2014		Ongoing	\$1,143,705.00	\$2,708,849.00	\$0.00	No Targets Set
PROGRESS COMMENTS	"		1					
Dundas Road - Hot mix completed, driveway Welshpool and Lesmurdie Road - Slip lane s Dampiera Road - Sub-base completed, kerb dampiera spray seal completed hotmix and I hawtin road hotmix kerb drive ways outstand	sub-base complor repairs, spray s cerb outstanding	eted. seal and hot mix o	utstanding.					
4.3.2.2 Manage the development of the Kalamunda Community and Cultural Centre.	01/07/2009	30/06/2011	20	In Progress	\$145,772.00	\$5,100,000.00	\$0.00	No Targets Set

PROGRESS COMMENTS

Project Manager, Architect, Quantity Surveyor, Arts Coordinator, Artist and sub-consultants for the project have been appointed.

The Schematic Design was approved by Council at its Special Meeting on 30 November 2009. The architects and consultants will develop the design and specification during December 2009 and January 2010.

5.3.3.2 Upgrade of the telephone system and procedures regarding incoming calls to the Shire.	01/07/2009	30/06/2010	50	In Progress	\$0.00	\$250,000.00	\$0.00	No Targets Set
---	------------	------------	----	-------------	--------	--------------	--------	-------------------

PROGRESS COMMENTS

Some WAN upgrades completed and waiting on contractor to advise plan for remaining outstation upgrades.

Neil, Shaun and Kathy met with Telstra to further discuss VoIP solution and waiting on Telstra to provide a proposal.

Further meetings have identified a solution to the outstation problems which will be instigated prior to the removal of lines at the end of December.

The report from the KPL team is expected in early December which will provide a full detailed recommendation.

2.3.2.26 Manage the refurbishment of	01/07/2009	30/06/2010	80	In Progress	\$275,419.00	\$1,467,696.00	\$0.00	No Targets
the Kalamunda swimming pool							·	Set

PROGRESS COMMENTS

It is anticipated that the pool will be open to the public by the 14th December 2009.

- Shade sails being constructed off-site
- "Grandstand" seating deferred to April 2010 for public safety reasons
- Repairs to kiosk and main office building nearly completed
- Repairs and painting to toilets and change facilities nearly completed
- Shade structure over intermediate pool removed from scope as it was not affordable
- Repairs to Toddlers Pool under way
- Boundary fence replacement completed
- Balance tank lids being manufactured off site

Works being done in-house:

- Repaint main pool completed
- Repairs to main slide access ramp and structure nearly completed
- Miscellaneous maintenance items underway

2.3.2.28 Manage the construction of a	01/12/2009	30/06/2011	0	Not Started	\$14,165.00	\$2,100,000.00	\$0.00	No Targets
new amenities building for the staff at								Set
the Shire's Operations Centre								

PROGRESS COMMENTS

Planning for the amenities block to commence once Operations Centre is finalised. Anticipated to commence design process early in 2010.

e of Kalamunda					O	ctober to December 2009	- Quarterly	Progress Report	
1.3.5.2 Implement Woodlupine Living Stream Project plan for the public open space area identified under the Wattle Grove urban area U9 structure plan.	01/07/2009	30/06/2010	50	In Progress	\$46,409.00	\$205,000.00	\$0.00	No Targets Set	
PROGRESS COMMENTS	PROGRESS COMMENTS								
The next Project Group meeting is schedu Costings confirmed for multi use path, boa Work commencing prior to Christmas on F	rdwalk areas, brid	ck paving, rock pitc	•			d undercover areas.			
2.3.4.10 Construction of Abernethy Road dual carriageway.	01/07/2009	31/10/2009	100	Completed	\$239,767.00	\$462,207.00	\$0.00	No Targets Set	
PROGRESS COMMENTS	"			1					
Completed									