# TOWN OF PORT HEDLAND BUDGET





2015/16

### Town of Port Hedland

- Financial Ratios

### **BUDGET FOR THE YEAR ENDED 30 JUNE 2016**



### **Table of Contents**

Item	Page
Statement of Comprehensive Income by Nature or Type	2
Statement of Comprehensive Income by Program	3
Statement of Cash Flows	5
Rate Setting Statement	6
Notes to and Forming Part of the Budget	7 – 46
Supplementary Information	48
- Chart of Accounts 15/16	
- Capital Expenditure Program	
- Road Program	
- Plant Replacement Schedule	
- Schedule of Fees and Charges	

# TOWN OF PORT HEDLAND STATEMENT OF COMPREHENSIVE INCOME BY NATURE OR TYPE FOR THE YEAR ENDED 30TH JUNE 2016

	NOTE	2015/16 Budget \$000's	2014/15 Actual \$000's	2014/15 Budget \$000's
Revenue				
Rates	8	25,621	26,374	23,685
Operating Grants,				
Subsidies and Contributions		3,391	6,487	5,264
Fees and Charges	11	29,059	31,913	29,495
Service Charges	10	0	0	0
Interest Earnings	2(a)	2,210	1,846	2,045
Other Revenue	2(a)	9,835	11,095	7,401
		70,115	77,715	67,890
_				
Expenses		(0.4.7.40)	(00 = 4.4)	(00.040)
Employee Costs		(24,548)	(30,544)	(23,913)
Materials and Contracts		(22,457)	(14,456)	(21,791)
Utility Charges	0(-)	(3,682)	(3,115)	(2,631)
Depreciation on Non-Current Assets	2(a)	(14,462)	(6,361)	(11,349)
Interest Expenses	2(a)	(1,557)	(1,186)	(1,720)
Insurance Expenses		(1,340)	(1,238)	(1,296)
Other Expenditure	_	(1,509)	(1,046)	(1,109)
	_	(69,555)	(57,946)	(63,809)
		560	19,769	4,081
Non-Operating Grants,				
Subsidies and Contributions		4,258	5,418	14,881
Profit on Asset Disposals	3	35	112	14,001
Loss on Asset Disposals	3	(66)	(73)	0
2000 OH 7 tooct Dioposato	Ŭ <b>-</b>	(00)	(10)	
NET RESULT		4,786	25,226	18,978
Other Comprehensive Income				
Changes on Revaluation of Non-Current Assets		0	180,000	0
Total Other Comprehensive Income	_	0	180,000	0
	_		,	
TOTAL COMPREHENSIVE INCOME	_	4,786	205,226	18,978

#### Notes:

All fair value adjustments relating to remeasurement of financial assets at fair value through profit or loss (if any) and changes on revaluation of non-current assets in accordance with the mandating of fair value measurement through Other Comprehensive Income, are impacted upon by external forces and is not able to be reliably estimated at the time of budget adoption.

Fair value adjustments relating to the re-measurement of financial assets at fair value through profit or loss will be assessed at the time they occur with compensating budget amendments made as necessary.

It is anticipated, in all instances, any changes upon revaluation of non-current assets will relate to non-cash transactions and as such, have no impact on this budget document.

This statement is to be read in conjunction with the accompanying notes.

### TOWN OF PORT HEDLAND STATEMENT OF COMPREHENSIVE INCOME BY PROGRAM

#### FOR THE YEAR ENDED 30TH JUNE 2016

Governance	Revenue (Refer Notes 1,2,8 to 13)		5/16 lget )0's	2014/15 Actual \$000's	2014/15 Budget \$000's
General Purpose Funding         32,399         34,974         31,443           Law, Order, Public Safety         263         294         239           Health         72         121         94           Education and Welfare         979         1,135         307           Housing         349         298         337           Community Amenities         11,661         13,088         12,575           Recreation and Culture         1,884         2,713         2,225           Economic Services         2,171         7,020         6,73           Economic Services         484         1,972         6,73           Convenite Services         70,115         77,788         78,149           Expenses Excluding Finance Costs         (Refer Notes 1,2 & 14)         (3,649)         (1,553)           General Purpose Funding         (3,73)         (441)         (485)           General Purpose Funding         (3,73)         (441)         (485)           Law, Order, Public Safety         (2,054)         (1,956)         (1,891)           Health         (966)         (783)         (624)           Law, Order, Public Safety         (2,054)         (1,956)         (1,891)           Le	,	φυυ		•	·
Law, Order, Public Safety         263         294         239           Health         72         121         94           Education and Welfare         979         1,135         307           Housing         349         298         337           Community Amenities         11,661         13,088         12,575           Recreation and Culture         1,884         2,713         2,222           Transport         19,850         16,139         23,508           Economic Services         2,171         7,020         6,773           Other Property and Services         484         1,972         616           Community Services         484         1,972         616           Covernance         (2,642)         (3,449)         (1,553           General Purpose Funding         (373         (441)         (485)           Law, Order, Public Safety         (2,054)         (1,956)         (1,891)           Health         (966)         (763)         (824)           Education and Welfare         (3,802)         (4,593)         (1,468)           Law, Order, Public Safety         (2,054)         (1,956)         (824)           Education and Welfare         (3,802)		:	•		
Health		,	-	•	•
Education and Welfare	•				
Housing					
Community Amenities         11,661         13,088         12,575           Recreation and Culture         1,884         2,713         2,222           Transport         19,850         16,139         23,508           Economic Services         2,171         7,020         6,773           Other Property and Services         70,115         77,788         78,149           Expenses Excluding Finance Costs           Kefer Notes 1,2 & 14)         8         (2,642)         (3,449)         (1,553)           General Purpose Funding         (373)         (441)         (485)           Law, Order, Public Safety         (2,054)         (1,956)         (1,891)           Law, Order, Public Safety         (2,054)         (1,956)         (1,891)           Health         (966)         (783)         (824)           Education and Welfare         (3,802)         (4,593)         (1,446)           Housing         (1,497)         (1,711)         (2,245)           Community Amenities         (9,689)         (8,024)         (10,586)           Recreation and Culture         (22,033)         (16,690)         (23,151)           Transport         (19,792)         (13,468)         (19,15) <t< td=""><td></td><td></td><td></td><td></td><td></td></t<>					
Recreation and Culture         1,884         2,713         2,222           Transport         19,850         16,139         23,508           Economic Services         2,171         7,020         6,773           Other Property and Services         484         1,972         616           Texpenses Excluding Finance Costs         70,115         77,788         78,149           Expenses Excluding Finance Costs         (2,642)         (3,449)         (1,553)           Governance         (2,642)         (3,449)         (1,553)           General Purpose Funding         (373)         (441)         (485)           Law, Order, Public Safety         (2,054)         (1,956)         (1,891)           Health         (966)         (783)         (824)           Housing         (1,497)         (1,711)         (2,245)           Community Amenities         (9,689)         (8,024)         (10,586)           Recreation and Culture         (22,033)         (16,609)         (23,151)           Transport         (19,792)         (13,408)         (19,766)           Economic Services         (2,446)         (2,411)         (9,515)           Other Property and Services         (2,704)         (3,368)         (90	· ·				
Transport         19,850         16,139         23,508           Economic Services         2,171         7,020         6,773           Other Property and Services         484         1,972         616           Expenses Excluding Finance Costs         70,115         77,788         78,149           Expenses Excluding Finance Costs         (Refer Notes 1,2 & 14)         80         (3,449)         (1,553)           General Purpose Funding         (373)         (441)         (485)           Law, Order, Public Safety         (2,054)         (1,966)         (1,891)           Health         (966)         (783)         (824)           Education and Welfare         (3,802)         (4,593)         (1,446)           Housing         (1,497)         (1,711)         (2,245)           Community Amenities         (9,689)         (8,024)         (10,586)           Recreation and Culture         (22,033)         (16,690)         (23,151)           Transport         (19,792)         (13,408)         (19,766)           Economic Services         (2,446)         (2,411)         (9,515)           Other Property and Services         (2,404)         (3,368)         (901)           Governance         0         <	•		•	- ,	•
Conomic Services   2,171   7,020   6,773   1,000   1,972   616   1,972   1,000   1,0			-	· · · · · · · · · · · · · · · · · · ·	•
Other Property and Services         484 (70,115)         1,972 (77,788)         616 (78,149)           Expenses Excluding Finance Costs         (Refer Notes 1,2 & 14)         (80 (2,642)         (3,449)         (1,553)           General Purpose Funding         (373)         (441)         (485)           Law, Order, Public Safety         (2,054)         (1,956)         (1,891)           Health         (966)         (783)         (824)           Education and Welfare         (3,802)         (4,593)         (1,446)           Housing         (1,497)         (1,711)         (2,245)           Community Amenities         (9,889)         (8,024)         (10,586)           Recreation and Culture         (22,033)         (16,690)         (23,151)           Transport         (19,792)         (13,408)         (19,766)           Economic Services         (2,446)         (2,411)         (9,515)           Other Property and Services         (2,704)         (3,368)         (901)           Finance Costs (Refer Notes 2 & 5)         (2,704)         (3,368)         (901)           Governance         0         0         0         0           General Purpose Funding         0         0         0         0	•		,		·
Repenses Excluding Finance Costs (Refer Notes 1,2 & 14)   Governance   (2,642)   (3,449)   (1,553)   General Purpose Funding   (373)   (441)   (485)   (1,891)   (1,891)   (1,891)   (1,891)   (1,966)   (1,891)   (1,966)   (1,			-		•
Expenses Excluding Finance Costs (Refer Notes 1, 2 & 14)   Governance	Said Property and Services				
Governance         (2,642)         (3,449)         (1,553)           General Purpose Funding         (373)         (4411)         (485)           Law, Order, Public Safety         (2,054)         (1,956)         (1,891)           Health         (966)         (783)         (824)           Education and Welfare         (3,802)         (4,593)         (1,446)           Housing         (1,497)         (1,711)         (2,245)           Community Amenities         (9,689)         (8,024)         (10,586)           Recreation and Culture         (22,033)         (16,690)         (23,151)           Transport         (19,792)         (13,408)         (19,766)           Economic Services         (2,744)         (3,368)         (901)           Other Property and Services         (2,704)         (3,368)         (901)           Finance Costs (Refer Notes 2 & 5)         (67,997)         (56,834)         (72,363)           Finance Costs (Refer Notes 2 & 5)         (67,997)         (56,834)         (72,363)           Finance Costs (Refer Notes 2 & 5)         (67,997)         (56,834)         (72,363)           Governance         0         0         0         0           General Purpose Funding         0 <td></td> <td></td> <td></td> <td></td> <td></td>					
Law, Order, Public Safety         (2,054)         (1,956)         (1,891)           Health         (966)         (783)         (824)           Education and Welfare         (3,802)         (4,593)         (1,446)           Housing         (1,497)         (1,711)         (2,245)           Community Amenities         (9,689)         (8,024)         (10,586)           Recreation and Culture         (22,033)         (16,690)         (23,151)           Transport         (19,792)         (13,408)         (19,766)           Economic Services         (2,446)         (2,411)         (9,515)           Other Property and Services         (2,704)         (3,368)         (901)           Finance Costs (Refer Notes 2 & 5)         (67,997)         (56,834)         (72,363)           Governance         0         0         0         0           General Purpose Funding         0         0         0         0           Law, Order, Public Safety         (10)         (7)         (11)           Health         0         0         0         0           Education and Welfare         (75)         (64)         (82)           Housing         (326)         (270)         (311)		(	(2,642)	(3,449)	(1,553)
Law, Order, Public Safety         (2,054)         (1,956)         (1,891)           Health         (966)         (783)         (824)           Education and Welfare         (3,802)         (4,593)         (1,446)           Housing         (1,497)         (1,711)         (2,245)           Community Amenities         (9,689)         (8,024)         (10,586)           Recreation and Culture         (22,033)         (16,690)         (23,151)           Transport         (19,792)         (13,408)         (19,766)           Economic Services         (2,446)         (2,411)         (9,515)           Other Property and Services         (2,704)         (3,368)         (901)           Finance Costs (Refer Notes 2 & 5)         (67,997)         (56,834)         (72,363)           Governance         0         0         0         0           General Purpose Funding         0         0         0         0           Law, Order, Public Safety         (10)         (7)         (11)           Health         0         0         0         0           Education and Welfare         (75)         (64)         (82)           Housing         (326)         (270)         (311)	General Purpose Funding		(373)	(441)	
Health	Law, Order, Public Safety	(		(1,956)	
Education and Welfare         (3,802)         (4,593)         (1,446)           Housing         (1,497)         (1,711)         (2,245)           Community Amenities         (9,689)         (8,024)         (10,586)           Recreation and Culture         (22,033)         (16,690)         (23,151)           Transport         (19,792)         (13,408)         (19,766)           Economic Services         (2,446)         (2,411)         (9,515)           Other Property and Services         (2,704)         (3,368)         (901)           Finance Costs (Refer Notes 2 & 5)         (67,997)         (56,834)         (72,363)           Governance         0         0         0         0           General Purpose Funding         0         0         0         0           Law, Order, Public Safety         (10)         (7)         (11)           Health         0         0         0         0           Education and Welfare         (75)         (64)         (82)           Housing         (326)         (270)         (311)           Community Amenities         (16)         (15)         (18)           Recreation and Culture         (1,053)         (736)         (93)	•		(966)	, ,	
Housing	Education and Welfare	(	, ,	(4,593)	, ,
Community Amenities         (9,689)         (8,024)         (10,586)           Recreation and Culture         (22,033)         (16,690)         (23,151)           Transport         (19,792)         (13,408)         (19,766)           Economic Services         (2,446)         (2,411)         (9,515)           Other Property and Services         (2,704)         (3,368)         (901)           Finance Costs (Refer Notes 2 & 5)         (67,997)         (56,834)         (72,363)           Finance Property and Services         0         0         0         0           General Purpose Funding         0         0         0         0           Law, Order, Public Safety         (10)         (7)         (11)           Health         0         0         0         0           Education and Welfare         (75)         (64)         (82)           Housing         (326)         (270)         (311)           Community Amenities         (16)         (15)         (18)           Recreation and Culture         (1,053)         (736)         (1,187)           Transport         (76)         (93)         (103)           Economic Services         0         0         0 <td>Housing</td> <td></td> <td>, ,</td> <td>, ,</td> <td>, ,</td>	Housing		, ,	, ,	, ,
Recreation and Culture         (22,033)         (16,690)         (23,151)           Transport         (19,792)         (13,408)         (19,766)           Economic Services         (2,446)         (2,411)         (9,515)           Other Property and Services         (2,704)         (3,368)         (901)           Finance Costs (Refer Notes 2 & 5)         (67,997)         (56,834)         (72,363)           Governance         0         0         0         0           General Purpose Funding         0         0         0         0           Law, Order, Public Safety         (10)         (7)         (11)	Community Amenities			, ,	
Transport         (19,792)         (13,408)         (19,766)           Economic Services         (2,446)         (2,411)         (9,515)           Other Property and Services         (2,704)         (3,368)         (901)           Finance Costs (Refer Notes 2 & 5)         (67,997)         (56,834)         (72,363)           Governance         0         0         0         0           General Purpose Funding         0         0         0         0           Law, Order, Public Safety         (10)         (7)         (11)         (11)         Health         0         0         0         0           Education and Welfare         (75)         (64)         (82)         (80)	Recreation and Culture	(2	22,033)	(16,690)	
Economic Services         (2,446)         (2,411)         (9,515)           Other Property and Services         (2,704)         (3,368)         (901)           Finance Costs (Refer Notes 2 & 5)         (67,997)         (56,834)         (72,363)           Finance Costs (Refer Notes 2 & 5)         0         0         0         0           General Purpose Funding         0         0         0         0           Law, Order, Public Safety         (10)         (7)         (11)           Health         0         0         0         0           Education and Welfare         (75)         (64)         (82)           Housing         (326)         (270)         (311)           Community Amenities         (16)         (15)         (18)           Recreation and Culture         (1,053)         (736)         (1,187)           Transport         (76)         (93)         (103)           Economic Services         0         (2)         (8)           Other Property and Services         0         0         0           Other Property and Services         0         0         0           Governance         0         0         0           Governance	Transport	•			• • •
Other Property and Services         (2,704) (67,997)         (3,368) (901)           Finance Costs (Refer Notes 2 & 5)         (67,997)         (56,834)         (72,363)           Governance         0         0         0         0           General Purpose Funding         0         0         0         0           Law, Order, Public Safety         (10)         (7)         (11)           Health         0         0         0         0           Education and Welfare         (75)         (64)         (82)           Housing         (326)         (270)         (311)           Community Amenities         (16)         (15)         (18)           Recreation and Culture         (1,053)         (736)         (1,187)           Transport         (76)         (93)         (103)           Economic Services         0         0         0         0           Other Property and Services         0         0         0         0           Other Property and Services         0         0         0         0           Other Property and Services         0         0         0         0           Governance         0         0         0         0<	•			. ,	
Community Amenities   Community Amenities	Other Property and Services				
Covernance	• ,		<u>, , ,                                </u>		
General Purpose Funding         0         0         0           Law, Order, Public Safety         (10)         (7)         (11)           Health         0         0         0           Education and Welfare         (75)         (64)         (82)           Housing         (326)         (270)         (311)           Community Amenities         (16)         (15)         (18)           Recreation and Culture         (1,053)         (736)         (1,187)           Transport         (76)         (93)         (103)           Economic Services         0         (2)         (8)           Other Property and Services         0         0         0           Other Property and Services         0         0         0           Mon-operating Grants, Subsidies and Contributions         0         0         0           Governance         0         0         0         0           General Purpose Funding         0         0         0         0           Law, Order, Public Safety         0         0         0         0           Health         0         0         0         0           Education and Welfare         0         0	Finance Costs (Refer Notes 2 & 5)	,	,	,	, ,
Law, Order, Public Safety       (10)       (7)       (11)         Health       0       0       0         Education and Welfare       (75)       (64)       (82)         Housing       (326)       (270)       (311)         Community Amenities       (16)       (15)       (18)         Recreation and Culture       (1,053)       (736)       (1,187)         Transport       (76)       (93)       (103)         Economic Services       0       0       0         Other Property and Services       0       0       0         Governance       0       0       0         Governance       0       0       0         General Purpose Funding       0       0       0         Law, Order, Public Safety       0       0       0         Health       0       0       0       0         Education and Welfare       0       1,425       1,750         Housing       0       0	Governance		0	0	0
Health         0         0         0           Education and Welfare         (75)         (64)         (82)           Housing         (326)         (270)         (311)           Community Amenities         (16)         (15)         (18)           Recreation and Culture         (1,053)         (736)         (1,187)           Transport         (76)         (93)         (103)           Economic Services         0         (2)         (8)           Other Property and Services         0         0         0           Other Property and Services         0         0         0           Non-operating Grants, Subsidies and Contributions         0         0         0           Governance         0         0         0         0           General Purpose Funding         0         0         0           Law, Order, Public Safety         0         0         0           Health         0         0         0           Education and Welfare         0         1,425         1,750           Housing         0         0         0           Community Amenities         380         1,216         300	General Purpose Funding		0	0	0
Education and Welfare         (75)         (64)         (82)           Housing         (326)         (270)         (311)           Community Amenities         (16)         (15)         (18)           Recreation and Culture         (1,053)         (736)         (1,187)           Transport         (76)         (93)         (103)           Economic Services         0         (2)         (8)           Other Property and Services         0         0         0           Non-operating Grants, Subsidies and Contributions         0         0         0           Governance         0         0         0         0           General Purpose Funding         0         0         0         0           Law, Order, Public Safety         0         0         0         0           Health         0         0         0         0           Education and Welfare         0         1,425         1,750           Housing         0         0         0         0           Community Amenities         380         1,216         300	Law, Order, Public Safety		(10)	(7)	(11)
Housing         (326)         (270)         (311)           Community Amenities         (16)         (15)         (18)           Recreation and Culture         (1,053)         (736)         (1,187)           Transport         (76)         (93)         (103)           Economic Services         0         (2)         (8)           Other Property and Services         0         0         0           Non-operating Grants, Subsidies and Contributions         (1,557)         (1,186)         (1,720)           Non-operating Grants, Subsidies and Contributions         0         0         0           Governance         0         0         0         0           General Purpose Funding         0         0         0         0           Law, Order, Public Safety         0         0         0         0           Health         0         0         0         0           Education and Welfare         0         1,425         1,750           Housing         0         0         0           Community Amenities         380         1,216         300	Health		0	0	0
Community Amenities         (16)         (15)         (18)           Recreation and Culture         (1,053)         (736)         (1,187)           Transport         (76)         (93)         (103)           Economic Services         0         (2)         (8)           Other Property and Services         0         0         0           Non-operating Grants, Subsidies and Contributions         (1,557)         (1,186)         (1,720)           Non-operating Grants, Subsidies and Contributions         0         0         0           Governance         0         0         0         0           General Purpose Funding         0         0         0         0           Law, Order, Public Safety         0         0         0         0           Health         0         0         0         0           Education and Welfare         0         1,425         1,750           Housing         0         0         0           Community Amenities         380         1,216         300	Education and Welfare		(75)	(64)	(82)
Recreation and Culture         (1,053)         (736)         (1,187)           Transport         (76)         (93)         (103)           Economic Services         0         (2)         (8)           Other Property and Services         0         0         0           Non-operating Grants, Subsidies and Contributions         (1,557)         (1,186)         (1,720)           Non-operating Grants, Subsidies and Contributions         0         0         0           Governance         0         0         0         0           General Purpose Funding         0         0         0         0           Law, Order, Public Safety         0         0         0         0           Health         0         0         0         0           Education and Welfare         0         1,425         1,750           Housing         0         0         0           Community Amenities         380         1,216         300	Housing		(326)	(270)	(311)
Transport         (76)         (93)         (103)           Economic Services         0         (2)         (8)           Other Property and Services         0         0         0           Non-operating Grants, Subsidies and Contributions         (1,557)         (1,186)         (1,720)           Non-operating Grants, Subsidies and Contributions         0         0         0           Governance         0         0         0         0           General Purpose Funding         0         0         0         0           Law, Order, Public Safety         0         0         0         0           Health         0         0         0         0           Education and Welfare         0         1,425         1,750           Housing         0         0         0         0           Community Amenities         380         1,216         300	Community Amenities		(16)	(15)	(18)
Economic Services         0         (2)         (8)           Other Property and Services         0         0         0           Non-operating Grants, Subsidies and Contributions         (1,557)         (1,186)         (1,720)           Mon-operating Grants, Subsidies and Contributions         0         0         0           Governance         0         0         0         0           General Purpose Funding         0         0         0         0           Law, Order, Public Safety         0         0         0         0           Health         0         0         0         0           Education and Welfare         0         1,425         1,750           Housing         0         0         0         0           Community Amenities         380         1,216         300	Recreation and Culture	(	(1,053)	(736)	(1,187)
Other Property and Services         0         0         0           Non-operating Grants, Subsidies and Contributions         0         0         0           Governance         0         0         0         0           General Purpose Funding         0         0         0         0           Law, Order, Public Safety         0         0         0         0           Health         0         0         0         0           Education and Welfare         0         1,425         1,750           Housing         0         0         0           Community Amenities         380         1,216         300	Transport		(76)	(93)	(103)
Non-operating Grants, Subsidies and Contributions         (1,557)         (1,186)         (1,720)           Governance         0         0         0           General Purpose Funding         0         0         0           Law, Order, Public Safety         0         0         0           Health         0         0         0         0           Education and Welfare         0         1,425         1,750           Housing         0         0         0         0           Community Amenities         380         1,216         300	Economic Services		0	(2)	(8)
Non-operating Grants, Subsidies and Contributions           Governance         0         0         0           General Purpose Funding         0         0         0           Law, Order, Public Safety         0         0         0           Health         0         0         0           Education and Welfare         0         1,425         1,750           Housing         0         0         0           Community Amenities         380         1,216         300	Other Property and Services	<u> </u>	0	0	0
Governance         0         0         0           General Purpose Funding         0         0         0           Law, Order, Public Safety         0         0         0           Health         0         0         0           Education and Welfare         0         1,425         1,750           Housing         0         0         0           Community Amenities         380         1,216         300	Non-operating Grants, Subsidies and Contributio		(1,557)	(1,186)	(1,720)
General Purpose Funding         0         0         0           Law, Order, Public Safety         0         0         0           Health         0         0         0           Education and Welfare         0         1,425         1,750           Housing         0         0         0           Community Amenities         380         1,216         300		<del>-</del>	0	n	0
Law, Order, Public Safety       0       0       0         Health       0       0       0         Education and Welfare       0       1,425       1,750         Housing       0       0       0         Community Amenities       380       1,216       300					
Health         0         0         0           Education and Welfare         0         1,425         1,750           Housing         0         0         0           Community Amenities         380         1,216         300	· · · · · · · · · · · · · · · · · · ·				
Education and Welfare         0         1,425         1,750           Housing         0         0         0           Community Amenities         380         1,216         300	•				
Housing         0         0         0           Community Amenities         380         1,216         300					
Community Amenities         380         1,216         300				•	
·					
1,400 1,400 1,400 E,00T	•			· · · · · · · · · · · · · · · · · · ·	
Transport 2,678 1,511 10,177					
Economic Services 0 11 0	•		_		_
Other Property and Services 0 0 0 0					
4,258 5,418 14,881	Sais oporty and corridoo				

# TOWN OF PORT HEDLAND STATEMENT OF COMPREHENSIVE INCOME BY PROGRAM FOR THE YEAR ENDED 30TH JUNE 2016

NC	DTE 2015/16 Budget \$000's	2014/15 Actual \$000's	2014/15 Budget \$000's
Profit/(Loss) On			
Disposal Of Assets (Refer Note 3)			
Governance	0	0	0
General Purpose Funding	0	0	0
Law, Order, Public Safety	0	0	0
Health	0	0	0
Education and Welfare	0	0	0
Housing	0	0	0
Community Amenities	35	0	1
Recreation & Culture	0	0	0
Transport	(66)	39	30
Economic Services	0	0	0
Other Property and Services	0	0	0
	(31)	39	31
NET RESULT	4,786	25,226	18,978
Other Comprehensive Income			
Changes on Revaluation of Non-Current Assets	0	180,000	0
Total Other Comprehensive Income	0	180,000	0
TOTAL COMPREHENSIVE INCOME	4,786	205,226	18,978

#### Notes

All fair value adjustments relating to remeasurement of financial assets at fair value through profit or loss (if any) and changes on revaluation of non-current assets in accordance with the mandating of fair value measurement through Other Comprehensive Income, is impacted upon by external forces and is not able to be reliably estimated at the time of budget adoption.

Fair value adjustments relating to the remeasurement of financial assets at fair value through profit or loss will be assessed at the time they occur with compensating budget amendments made as necessary.

It is anticipated, in all instances, any changes upon revaluation of non-current assets will relate to non-cash transactions and as such, have no impact on this budget document.

This statement is to be read in conjunction with the accompanying notes.

#### TOWN OF PORT HEDLAND STATEMENT OF CASH FLOWS FOR THE YEAR ENDED 30TH JUNE 2016

	NOTE	2015/16 Budget \$000's	2014/15 Actual \$000's	2014/15 Budget \$000's
Cash Flows From Operating Activities				
Receipts Rates		25,621	26,374	23,685
Operating Grants,		20,021	20,014	20,000
Subsidies and Contributions		3,391	6,487	5,264
Fees and Charges		30,997	24,855	29,495
Service Charges		0	0	2.045
Interest Earnings Goods and Services Tax		2,210 0	1,846 0	2,045 0
Other Revenue		9,835	11,095	7,402
	•	72,054	70,657	67,891
Payments				
Employee Costs		(24,448)	(31,134)	(23,914)
Materials and Contracts Utility Charges		(26,358)	(12,444)	(21,791)
Interest Expenses		(3,682) (1,557)	(3,115) (1,186)	(2,631) (1,720)
Insurance Expenses		(1,340)	(1,238)	(1,296)
Goods and Services Tax		Ó	Ó	Ó
Other Expenditure		(1,509)	(1,046)	(1,099)
		(58,894)	(50,163)	(52,451)
Net Cash Provided By	15(h)	13,160	20.404	15 440
Operating Activities	15(b)	13,100	20,494	15,440
Cash Flows from Investing Activities				
Payments for Development of				
Land Held for Resale	4	0	0	0
Payments for Purchase of		(0.000)	(7.400)	(07.004)
Property, Plant & Equipment Payments for Construction of	4	(9,069)	(7,189)	(37,924)
Infrastructure	4	(12,739)	(5,505)	(19,553)
Payments for Works in	•	(12,700)	(0,000)	(10,000)
Progress		(17,042)	(9,133)	0
Non-Operating Grants,				
Subsidies and Contributions		4.0=0		40.404
used for the Development of Assets		4,258	3,993	13,131
Proceeds from Sale of Plant & Equipment	3	4,985	2,698	11,020
Net Cash Used in Investing Activities	•	(29,606)	(15,136)	(33,326)
_		, ,	, ,	,
Cash Flows from Financing Activities				
Repayment of Debentures	5	(1,156)	(3,191)	(1,370)
Advances to Community Groups		0 92	0 87	325
Proceeds from Self Supporting Loans Proceeds from New Debentures	5	5,322	0	6,473
Net Cash Provided By (Used In)	•	0,022		0,470
Financing Activities		4,258	(3,104)	5,428
	•	//6 /		
Net Increase (Decrease) in Cash Held		(12,188)	2,253	(12,458)
Cash at Beginning of Year  Cash and Cash Equivalents	•	77,662	75,409	63,766
at the End of the Year	15(a)	65,474	77,662	51,308

This statement is to be read in conjunction with the accompanying notes.

#### TOWN OF PORT HEDLAND RATE SETTING STATEMENT FOR THE YEAR ENDED 30TH JUNE 2016

	NOTE	2015/16 Budget \$000's	2014/15 Actual \$000's	2014/15 Budget \$000's
Revenue	1,2	·		·
Governance		4	33	35
General Purpose Funding		6,778	8,600	7,758
Law, Order, Public Safety		263	294	239
Health		72	121	94
Education and Welfare		979	1,135	307
Housing		349	298	337
Community Amenities		11,696	13,088	12,576
Recreation and Culture		1,884	2,713	2,222
Transport		19,850	16,139	23,539
Economic Services		2,171	7,020	6,773
Other Property and Services	_	483	1,972	616
		44,529	51,414	54,496
Expenses	1,2			
Governance		(2,642)	(3,449)	(1,553)
General Purpose Funding		(373)	(441)	(485)
Law, Order, Public Safety		(2,064)	(1,962)	(1,902)
Health		(965)	(783)	(824)
Education and Welfare		(3,877)	(4,657)	(1,528)
Housing		(1,824)	(1,980)	(2,556)
Community Amenities		(9,706)	(8,039)	(10,604)
Recreation and Culture		(23,086)	(17,425)	(24,338)
Transport		(19,935)	(13,501)	(19,869)
Economic Services		(2,446)	(2,413)	(9,523)
Other Property and Services	_	(2,704) (69,621)	(3,368) (58,019)	(901) (74,083)
Net Result Excluding General Rates		(25,092)	(6,606)	(19,587)
Adjustments for Cash Budget Requirements:		, ,	, ,	, ,
Non-Cash Expenditure and Revenue				
(Profit)/Loss on Asset Disposals	3	31	(39)	(16)
Depreciation on Assets	2(a)	14,462	6,361	11,349
Non-Cash Contributed Capital		0	(1,425)	(1,750)
Bad Debts Expense		0	0	10
Movement in Non-Current Staff Leave Provisions  Capital Expenditure and Revenue		0	0	0
Purchase Land Held for Resale	4	0	0	0
Purchase Property, Plant and Equipment	4	(9,069)	(7,189)	(19,553)
Purchase Infrastructure	4	(12,739)	(5,505)	(37,924)
Purchase Works in Progress	4	(17,042)	(9,133)	01,024)
Non-Operating Grants, Subsidies and Contributions	•	4,258	5,418	14,811
Proceeds from Disposal of Assets	3	4,984	2,698	11,020
Repayment of Debentures	5	(1,156)	(3,191)	(1,370)
Proceeds from New Debentures	5	5,322	0	6,473
Self-Supporting Loan Principal Income	Ū	92	87	325
Net Transfer to/from Unspent Grants		0	0	1,656
Net Transfer to/from Unspent Loans		0	0	145
Transfers to Reserves (Restricted Assets)	6	(6,680)	(12,502)	(1,804)
Transfers from Reserves (Restricted Assets)	6	16,029	6,785	14,318
Estimated Surplus/(Deficit) July 1 B/Fwd	7	2,950	817	54
S Estimated Surplus/(Deficit) June 30 C/Fwd	7	1,972	2,950	1,802
Amount Required to be Raised from General Rat	_	(25,621)	(26,374)	(23,645)

This statement is to be read in conjunction with the accompanying notes.

ADD LESS

#### 1. SIGNIFICANT ACCOUNTING POLICIES

#### (a) Basis of Preparation

The budget has been prepared in accordance with applicable Australian Accounting Standards (as they apply to local government and not-for-profit entities), Australian Accounting Interpretations, other authorative pronouncements of the Australian Accounting Standards Board, the Local Government Act 1995 and accompanying regulations. Material accounting policies which have been adopted in the preparation of this budget are presented below and have been consistently applied unless stated otherwise.

Except for cash flow and rate setting information, the budget has also been prepared on the accrual basis and is based on historical costs, modified, where applicable, by the measurement at fair value of selected non-current assets, financial assets and liabilities.

#### The Local Government Reporting Entity

All Funds through which the Council controls resources to carry on its functions have been included in the financial statements forming part of this budget.

In the process of reporting on the local government as a single unit, all transactions and balances between those Funds (for example, loans and transfers between Funds) have been eliminated.

All monies held in the Trust Fund are excluded from the financial statements. A separate statement of those monies appears at Note 16 to this budget document.

#### (b) 2014/15 Actual Balances

Balances shown in this budget as 2014/15 Actual are as forecast at the time of budget preparation and are subject to final adjustments.

#### (c) Rounding Off Figures

All figures shown in this budget, other than a rate in the dollar and Notes 8 and 16, are rounded to the nearest thousand dollar. Note 8 and Note 16 are all rounded to the nearest dollar.

#### (d) Rates, Grants, Donations and Other Contributions

Rates, grants, donations and other contributions are recognised as revenues when the local government obtains control over the assets comprising the contributions.

Control over assets acquired from rates is obtained at the commencement of the rating period or, where earlier, upon receipt of the rates.

#### (e) Goods and Services Tax (GST)

Revenues, expenses and assets are recognised net of the amount of GST, except where the amount of GST incurred is not recoverable from the Australian Taxation Office (ATO).

Receivables and payables are stated inclusive of GST receivable or payable. The net amount of GST recoverable from, or payable to, the ATO is included with receivables or payables in the statement of financial position.

Cash flows are presented on a Gross basis. The GST components of cash flows arising from investing or financing activities which are recoverable from, or payable to, the ATO are presented as operating cash flows.

#### (f) Superannuation

The Council contributes to a number of Superannuation Funds on behalf of employees. All funds to which the Council contributes are defined contribution plans.

#### 1. SIGNIFICANT ACCOUNTING POLICIES (Continued)

#### (g) Cash and Cash Equivalents

Cash and cash equivalents include cash on hand, cash at bank, deposits available on demand with banks, other short term highly liquid investments that are readily convertible to known amounts of cash and which are subject to an insignificant risk of changes in value and bank overdrafts.

Bank overdrafts are shown as short term borrowings in current liabilities in Note 7 - Net Current Assets.

#### (h) Trade and Other Receivables

Trade and other receivables include amounts due from ratepayers for unpaid rates and service charges and other amounts due from third parties for goods sold and services performed in the ordinary course of business.

Receivables expected to be collected within 12 months of the end of the reporting period are classified as current assets. All other receivables are classified as non-current assets.

Collectability of trade and other receivables is reviewed on an ongoing basis. Debts that are known to be uncollectible are written off when identified. An allowance for doubtful debts is raised when there is objective evidence that they will not be collectible.

#### (i) Inventories

#### General

Inventories are measured at the lower of cost and net realisable value.

Net realisable value is the estimated selling price in the ordinary course of business less the estimated costs of completion and the estimated costs necessary to make the sale.

#### Land Held for Resale

Land held for development and sale is valued at the lower of cost and net realisable value. Cost includes the cost of acquisition, development, borrowing costs and holding costs until completion of development. Finance costs and holding charges incurred after development is completed are expensed.

Gains and losses are recognised in profit or loss at the time of signing an unconditional contract of sale if significant risks and rewards, and effective control over the land, are passed on to the buyer at this point.

Land held for sale is classified as current except where it is held as non-current based on Council's intentions to release for sale.

#### (j) Fixed Assets

Each class of fixed assets within either property, plant and equipment or infrastructure, is carried at cost or fair value as indicated less, where applicable, any accumulated depreciation and impairment losses.

#### Mandatory Requirement to Revalue Non-Current Assets

Effective from 1 July 2012, the Local Government (Financial Management) Regulations were amended and the measurement of non-current assets at Fair Value became mandatory.

#### 1. SIGNIFICANT ACCOUNTING POLICIES (Continued)

#### (j) Fixed Assets (Continued)

The amendments allow for a phasing in of fair value in relation to fixed assets over three years as follows:

- (a) for the financial year ending on 30 June 2013, the fair value of all of the assets of the local government that are plant and equipment; and
- (b) for the financial year ending on 30 June 2014, the fair value of all of the assets of the local government -
  - (i) that are plant and equipment; and
  - (ii) that are -
    - (I) land and buildings; or
    - (II) infrastructure; and
- (c) for a financial year ending on or after 30 June 2015, the fair value of all of the assets of the local government.

Thereafter, in accordance with the regulations, each asset class must be revalued at least every 3 years.

In 2013, Council commenced the process of adopting Fair Value in accordance with the Regulations.

Relevant disclosures, in accordance with the requirements of Australian Accounting Standards, have been made in the budget as necessary.

#### **Land Under Control**

In accordance with Local Government (Financial Management) Regulation 16(a), the Council was required to include as an asset (by 30 June 2013), Crown Land operated by the local government as a golf course, showground, racecourse or other sporting or recreational facility of state or regional significance.

Upon initial recognition, these assets were recorded at cost in accordance with AASB 116. They were then classified as Land and revalued along with other land in accordance with the other policies detailed in this Note.

Whilst they were initially recorded at cost (being fair value at the date of acquisition (deemed cost) as per AASB 116) they were revalued along with other items of Land and Buildings at 30 June 2014 and now form part of Land and Buildings to be subject to regular revaluation as detailed above.

#### Initial Recognition and Measurement between Mandatory Revaluation Dates

All assets are initially recognised at cost and subsequently revalued in accordance with the mandatory measurement framework detailed above.

In relation to this initial measurement, cost is determined as the fair value of the assets given as consideration plus costs incidental to the acquisition. For assets acquired at no cost or for nominal consideration, cost is determined as fair value at the date of acquisition. The cost of non-current assets constructed by the Council includes the cost of all materials used in construction, direct labour on the project and an appropriate proportion of variable and fixed overheads.

Individual assets acquired between initial recognition and the next revaluation of the asset class in accordance with the mandatory measurement framework detailed above, are carried at cost less accumulated depreciation as management believes this approximates fair value. They will be subject to subsequent revaluation of the next anniversary date in accordance with the mandatory measurement framework detailed above.

#### 1. SIGNIFICANT ACCOUNTING POLICIES (Continued)

#### (j) Fixed Assets (Continued)

#### Revaluation

Increases in the carrying amount arising on revaluation of assets are credited to a revaluation surplus in equity. Decreases that offset previous increases of the same asset are recognised against revaluation surplus directly in equity. All other decreases are recognised in profit or loss.

#### Transitional Arrangement

During the time it takes to transition the carrying value of non-current assets from the cost approach to the fair value approach, the Council may still be utilising both methods across differing asset classes.

Those assets carried at cost will be carried in accordance with the policy detailed in the *Initial Recognition* section as detailed above.

Those assets carried at fair value will be carried in accordance with the *Revaluation* Methodology section as detailed above.

#### Land Under Roads

In Western Australia, all land under roads is Crown land, the responsibility for managing which, is vested in the local government.

Effective as at 1 July 2008, Council elected not to recognise any value for land under roads acquired on or before 30 June 2008. This accords with the treatment available in Australian Accounting Standard AASB 1051 Land Under Roads and the fact Local Government (Financial Management) Regulation 16(a)(i) prohibits local governments from recognising such land as an asset.

In respect of land under roads acquired on or after 1 July 2008, as detailed above, Local Government (Financial Management) Regulation 16(a)(i) prohibits local governments from recognising such land as an asset.

Whilst such treatment is inconsistent with the requirements of AASB 1051, Local Government (Financial Management) Regulation 4(2) provides, in the event of such an inconsistency, the Local Government (Financial Management) Regulations prevail.

Consequently, any land under roads acquired on or after 1 July 2008 is not included as an asset of the Council.

#### Depreciation

The depreciable amount of all fixed assets including buildings but excluding freehold land, are depreciated on a straight-line basis over the individual asset's useful life from the time the asset is held ready for use. Leasehold improvements are depreciated over the shorter of either the unexpired period of the lease or the estimated useful life of the improvements.

#### 1. SIGNIFICANT ACCOUNTING POLICIES (Continued)

#### (j) Fixed Assets (Continued)

Major depreciation periods used for each class of depreciable asset are:

Buildings	30 to 50 years
Furniture and Equipment	4 to 10 years
Plant and Equipment	5 to 15 years

Sealed roads and streets

formation not depreciated pavement 50 years

seal

- bituminous seals- asphalt surfaces20 years25 years

Gravel roads

formation not depreciated pavement 50 years gravel sheet 12 years

Formed roads

formation not depreciated pavement 50 years
Footpaths - slab 20 years
Sewerage piping 100 years
Water supply piping & drainage systems 75 years

The assets residual values and useful lives are reviewed, and adjusted if appropriate, at the end of each reporting period.

An asset's carrying amount is written down immediately to its recoverable amount if the asset's carrying amount is greater than its estimated recoverable amount.

Gains and losses on disposals are determined by comparing proceeds with the carrying amount. These gains and losses are included in profit or loss in the period which they arise.

When revalued assets are sold, amounts included in the revaluation surplus relating to that asset are transferred to retained surplus.

#### Capitalisation Threshold

Expenditure on items of equipment under \$ 5,000 is not capitalised. Rather, it is recorded on an asset inventory listing.

#### (k) Fair Value of Assets and Liabilities

When performing a revaluation, the Council uses a mix of both independent and management valuations using the following as a guide:

Fair Value is the price that Council would receive to sell the asset or would have to pay to transfer a liability, in an orderly (i.e. unforced) transaction between independent, knowledgeable and willing market participants at the measurement date.

#### 1. SIGNIFICANT ACCOUNTING POLICIES (Continued)

#### (k) Fair Value of Assets and Liabilities (Continued)

As fair value is a market-based measure, the closest equivalent observable market pricing information is used to determine fair value. Adjustments to market values may be made having regard to the characteristics of the specific asset. The fair values of assets that are not traded in an active market are determined using one or more valuation techniques. These valuation techniques maximise, to the extent possible, the use of observable market data.

To the extent possible, market information is extracted from either the principal market for the asset (i.e. the market with the greatest volume and level of activity for the asset or, in the absence of such a market, the most advantageous market available to the entity at the end of the reporting period (ie the market that maximises the receipts from the sale of the asset after taking into account transaction costs and transport costs).

For non-financial assets, the fair value measurement also takes into account a market participant's ability to use the asset in its highest and best use or to sell it to another market participant that would use the asset in its highest and best use.

#### Fair Value Hierarchy

AASB 13 requires the disclosure of fair value information by level of the fair value hierarchy, which categorises fair value measurement into one of three possible levels based on the lowest level that an input that is significant to the measurement can be categorised into as follows:

#### Level 1

Measurements based on quoted prices (unadjusted) in active markets for identical assets or liabilities that the entity can access at the measurement date.

#### Level 2

Measurements based on inputs other than quoted prices included in Level 1 that are observable for the asset or liability, either directly or indirectly.

#### Level 3

Measurements based on unobservable inputs for the asset or liability.

The fair values of assets and liabilities that are not traded in an active market are determined using one or more valuation techniques. These valuation techniques maximise, to the extent possible, the use of observable market data. If all significant inputs required to measure fair value are observable, the asset or liability is included in Level 2. If one or more significant inputs are not based on observable market data, the asset or liability is included in Level 3.

#### Valuation techniques

The Council selects a valuation technique that is appropriate in the circumstances and for which sufficient data is available to measure fair value. The availability of sufficient and relevant data primarily depends on the specific characteristics of the asset or liability being measured. The valuation techniques selected by the Council are consistent with one or more of the following valuation approaches:

#### Market approach

Valuation techniques that use prices and other relevant information generated by market transactions for identical or similar assets or liabilities.

#### 1. SIGNIFICANT ACCOUNTING POLICIES (Continued)

#### (k) Fair Value of Assets and Liabilities (Continued)

#### Income approach

Valuation techniques that convert estimated future cash flows or income and expenses into a single discounted present value.

#### Cost approach

Valuation techniques that reflect the current replacement cost of an asset at its current service capacity.

Each valuation technique requires inputs that reflect the assumptions that buyers and sellers would use when pricing the asset or liability, including assumptions about risks. When selecting a valuation technique, the Council gives priority to those techniques that maximise the use of observable inputs and minimise the use of unobservable inputs. Inputs that are developed using market data (such as publicly available information on actual transactions) and reflect the assumptions that buyers and sellers would generally use when pricing the asset or liability and considered observable, whereas inputs for which market data is not available and therefore are developed using the best information available about such assumptions are considered unobservable.

As detailed above, the mandatory measurement framework imposed by the Local Government (Financial Management) Regulations requires, as a minimum, all assets carried at a revalued amount to be revalued at least every 3 years.

#### (I) Financial Instruments

#### **Initial Recognition and Measurement**

Financial assets and financial liabilities are recognised when the Council becomes a party to the contractual provisions to the instrument. For financial assets, this is equivalent to the date that the Council commits itself to either the purchase or sale of the asset (ie trade date accounting is adopted).

Financial instruments are initially measured at fair value plus transaction costs, except where the instrument is classified 'at fair value through profit or loss', in which case transaction costs are expensed to profit or loss immediately.

#### **Classification and Subsequent Measurement**

Financial instruments are subsequently measured at fair value, amortised cost using the effective interest rate method, or cost.

Amortised cost is calculated as:

- the amount in which the financial asset or financial liability is measured at initial recognition;
- (b) less principal repayments and any reduction for impairment; and
- (c) plus or minus the cumulative amortisation of the difference, if any, between the amount initially recognised and the maturity amount calculated using the effective interest rate method

#### 1. SIGNIFICANT ACCOUNTING POLICIES (Continued)

#### (I) Financial Instruments (Continued)

The effective interest method is used to allocate interest income or interest expense over the relevant period and is equivalent to the rate that discounts estimated future cash payments or receipts (including fees, transaction costs and other premiums or discounts) through the expected life (or when this cannot be reliably predicted, the contractual term) of the financial instrument to the net carrying amount of the financial asset or financial liability. Revisions to expected future net cash flows will necessitate an adjustment to the carrying value with a consequential recognition of an income or expense in profit or loss.

#### (i) Financial assets at fair value through profit and loss Financial assets are classified at "fair value through profit or loss" when they are held for trading for the purpose of short term profit taking. Assets in this category are classified as current assets. Such assets are subsequently measured at fair value with changes in carrying amount being included in profit or loss.

#### (ii) Loans and receivables

Loans and receivables are non-derivative financial assets with fixed or determinable payments that are not quoted in an active market and are subsequently measured at amortised cost. Gains or losses are recognised in profit or loss.

Loans and receivables are included in current assets where they are expected to mature within 12 months after the end of the reporting period.

#### (iii) Held-to-maturity investments

Held-to-maturity investments are non-derivative financial assets with fixed maturities and fixed or determinable payments that the Council's management has the positive intention and ability to hold to maturity. They are subsequently measured at amortised cost. Gains or losses are recognised in profit or loss.

Held-to-maturity investments are included in current assets where they are expected to mature within 12 months after the end of the reporting period. All other investments are classified as non-current.

#### (iv) Available-for-sale financial assets

Available-for-sale financial assets are non-derivative financial assets that are either not suitable to be classified into other categories of financial assets due to their nature, or they are designated as such by management. They comprise investments in the equity of other entities where there is neither a fixed maturity nor fixed or determinable payments.

They are subsequently measured at fair value with changes in such fair value (i.e. gains or losses) recognised in other comprehensive income (except for impairment losses). When the financial asset is derecognised, the cumulative gain or loss pertaining to that asset previously recognised in other comprehensive income is reclassified into profit or loss.

Available-for-sale financial assets are included in current assets, where they are expected to be sold within 12 months after the end of the reporting period. All other available for sale financial assets are classified as non-current.

#### (v) Financial liabilities

Non-derivative financial liabilities (excl. financial guarantees) are subsequently measured at amortised cost. Gains or losses are recognised in the profit or loss.

#### 1. SIGNIFICANT ACCOUNTING POLICIES (Continued)

#### (I) Financial Instruments (Continued)

#### **Impairment**

A financial asset is deemed to be impaired if, and only if, there is objective evidence of impairment as a result of one or more events (a "loss event") having occurred, which has an impact on the estimated future cash flows of the financial asset(s).

In the case of available-for-sale financial assets, a significant or prolonged decline in the market value of the instrument is considered a loss event. Impairment losses are recognised in profit or loss immediately. Also, any cumulative decline in fair value previously recognised in other comprehensive income is reclassified to profit or loss at this point.

In the case of financial assets carried at amortised cost, loss events may include: indications that the debtors or a group of debtors are experiencing significant financial difficulty, default or delinquency in interest or principal payments; indications that they will enter bankruptcy or other financial reorganisation; and changes in arrears or economic conditions that correlate with defaults.

For financial assets carried at amortised cost (including loans and receivables), a separate allowance account is used to reduce the carrying amount of financial assets impaired by credit losses. After having taken all possible measures of recovery, if management establishes that the carrying amount cannot be recovered by any means, at that point the written-off amounts are charged to the allowance account or the carrying amount of impaired financial assets is reduced directly if no impairment amount was previously recognised in the allowance account.

#### Derecognition

Financial assets are derecognised where the contractual rights for receipt of cash flows expire or the asset is transferred to another party, whereby the Council no longer has any significant continual involvement in the risks and benefits associated with the asset.

Financial liabilities are derecognised where the related obligations are discharged, cancelled or expired. The difference between the carrying amount of the financial liability extinguished or transferred to another party and the fair value of the consideration paid, including the transfer of non-cash assets or liabilities assumed, is recognised in profit or loss.

#### (m) Impairment of Assets

In accordance with Australian Accounting Standards the Council's assets, other than inventories, are assessed at each reporting date to determine whether there is any indication they may be impaired.

Where such an indication exists, an impairment test is carried out on the asset by comparing the recoverable amount of the asset, being the higher of the asset's fair value less costs to sell and value in use, to the asset's carrying amount.

Any excess of the asset's carrying amount over its recoverable amount is recognised immediately in profit or loss, unless the asset is carried at a revalued amount in accordance with another standard (e.g. AASB 116) whereby any impairment loss of a revaluation decrease in accordance with that other standard.

#### 1. SIGNIFICANT ACCOUNTING POLICIES (Continued)

#### (m) Impairment of Assets (Continued)

For non-cash generating assets such as roads, drains, public buildings and the like, value in use is represented by the depreciated replacement cost of the asset.

At the time of adopting this budget, it is not possible to estimate the amount of impairment losses (if any) as at 30 June 2016.

In any event, an impairment loss is a non-cash transaction and consequently, has no impact on this budget document.

#### (n) Trade and Other Payables

Trade and other payables represent liabilities for goods and services provided to the Council prior to the end of the financial year that are unpaid and arise when the Council becomes obliged to make future payments in respect of the purchase of these goods and services. The amounts are unsecured, are recognised as a current liability and are normally paid within 30 days of recognition.

#### (o) Employee Benefits

#### **Short-Term Employee Benefits**

Provision is made for the Council's obligations for short-term employee benefits. Short-term employee benefits are benefits (other than termination benefits) that are expected to be settled wholly before 12 months after the end of the annual reporting period in which the employees render the related service, including wages, salaries and sick leave. Short-term employee benefits are measured at the (undiscounted) amounts expected to be paid when the obligation is settled.

The Council's obligations for short-term employee benefits such as wages, salaries and sick leave are recognised as a part of current trade and other payables in the statement of financial position. The Council's obligations for employees' annual leave and long service leave entitlements are recognised as provisions in the statement of financial position.

#### Other Long-Term Employee Benefits

Provision is made for employees' long service leave and annual leave entitlements not expected to be settled wholly within 12 months after the end of the annual reporting period in which the employees render the related service. Other long-term employee benefits are measured at the present value of the expected future payments to be made to employees. Expected future payments incorporate anticipated future wage and salary levels, durations or service and employee departures and are discounted at rates determined by reference to market yields at the end of the reporting period on government bonds that have maturity dates that approximate the terms of the obligations. Any remeasurements for changes in assumptions of obligations for other long-term employee benefits are recognised in profit or loss in the periods in which the changes occur.

The Council's obligations for long-term employee benefits are presented as non-current provisions in its statement of financial position, except where the Council does not have an unconditional right to defer settlement for at least 12 months after the end of the reporting period, in which case the obligations are presented as current provisions.

#### 1. SIGNIFICANT ACCOUNTING POLICIES (Continued)

#### (p) Borrowing Costs

Borrowing costs are recognised as an expense when incurred except where they are directly attributable to the acquisition, construction or production of a qualifying asset. Where this is the case, they are capitalised as part of the cost of the particular asset until such time as the asset is substantially ready for its intended use or sale.

#### (q) Provisions

Provisions are recognised when the Council has a legal or constructive obligation, as a result of past events, for which it is probable that an outflow of economic benefits will result and that outflow can be reliably measured.

Provisions are measured using the best estimate of the amounts required to settle the obligation at the end of the reporting period.

#### (r) Leases

Leases of fixed assets where substantially all the risks and benefits incidental to the ownership of the asset, but not legal ownership, are transferred to the Council, are classified as finance leases.

Finance leases are capitalised recording an asset and a liability at the lower amounts equal to the fair value of the leased property or the present value of the minimum lease payments, including any guaranteed residual values. Lease payments are allocated between the reduction of the lease liability and the lease interest expense for the period.

Leased assets are depreciated on a straight live basis over the shorter of their estimated useful lives or the lease term.

Lease payments for operating leases, where substantially all the risks and benefits remain with the lessor, are charged as expenses in the periods in which they are incurred.

Lease incentives under operating leases are recognised as a liability and amortised on a straight line basis over the life of the lease term.

#### (s) Interests in Joint Arrangements

Joint arrangements represent the contractual sharing of control between parties in a business venture where unanimous decisions about relevant activities are required.

Separate joint venture entities providing joint venturers with an interest to net assets are classified as a joint venture and accounted for using the equity method. Refer to note 1(o) for a description of the equity method of accounting.

Joint venture operations represent arrangements whereby joint operators maintain direct interests in each asset and exposure to each liability of the arrangement. The Council's interests in the assets, liabilities, revenue and expenses of joint operations are included in the respective line items of the financial statements. Information about the joint ventures is set out in Note 17.

#### 1. SIGNIFICANT ACCOUNTING POLICIES (Continued)

#### (t) Current and Non-Current Classification

In the determination of whether an asset or liability is current or non-current, consideration is given to the time when each asset or liability is expected to be settled. The asset or liability is classified as current if it is expected to be settled within the next 12 months, being the Council's operational cycle. In the case of liabilities where the Council does not have the unconditional right to defer settlement beyond 12 months, such as vested long service leave, the liability is classified as current even if not expected to be settled within the next 12 months. Inventories held for trading are classified as current even if not expected to be realised in the next 12 months except for land held for sale where it is held as non-current based on the Council's intentions to release for sale.

#### (u) Comparative Figures

Where required, comparative figures have been adjusted to conform with changes in presentation for the current budget year.

#### (v) Budget Comparative Figures

Unless otherwise stated, the budget comparative figures shown in this budget document relate to the original budget estimate for the relevant item of disclosure.

2.	REVENUES AND EXPENSES	2015/16 Budget \$000's	2014/15 Actual \$000's	2014/15 Budget \$000's
(a)	Net Result The Net Result includes:			
(i)	Charging as Expenses:			
	Auditors Remuneration			
	Audit Services	60	40	60
	Other Services	15	40	0
	Depreciation			
	By Program			
	Governance	240	659	413
	General Purpose Funding	0	0	0
	Law, Order, Public Safety	150	140	196
	Health	98	75	71
	Education and Welfare	623	420	221
	Housing	430	357	271
	Community Amenities	288	198	538
	Recreation and Culture	5,455	2,179	4,509
	Transport	5,765	836	4,274
	Economic Services	30	23	28
	Other Property and Services	1,383	1,473	829 11,350
		14,462	6,361	11,350
	By Class			
	Land and Buildings	4,765	3,701	3,170
	Furniture and Equipment	564	500	748
	Plant and Equipment	1,533	1,317	2,045
	Infrastructure	7,600	843	5,387
		14,462	6,361	11,350
	Interest Expenses (Finance Costs)			
	- Debentures (refer note 5(a))	1,557	1,186	1,721
	( //	1,557	1,186	1,721
(ii)	Crediting as Revenues:		<u> </u>	
	Interest Earnings Investments			
	- Reserve Funds	0	42	37
	- Other Funds	2,210	1,804	2,008
		2,210	1,846	2,045
(iii)	Other Revenue			
` '	Other	9,835	11,095	7,401
		9,835	11,095	7,401

#### 2. REVENUES AND EXPENSES (Continued)

#### (b) Statement of Objective

In order to discharge its responsibilities to the community, Council has developed a set of operational and financial objectives. These objectives have been established both on an overall basis, reflected by the Town's Community Vision, and for each of its broad activities/programs.

#### **COMMUNITY VISION**

The Town of Port Hedlands vision is to become a nationally significant friendly city that people are proud to call home. Central to this vision are four themes and outcomes:

- 1. Building a unified and vibrant community
- 2. Supporting a diverse economy
- 3. Balancing our built and natural environment
- 4. Leading our community

#### **GOVERNANCE**

#### Objective:

To provide a decision making process for the efficient allocation of scarce resources.

#### **Activities:**

Includes all income and expenditure associated with Elected Members, Civic Receptions, Corporate Management, Financial Services, Human Resources and OHS, Governance, Records Management, Marketing and Public Relations, and Information Technology. The majority of costs are distributed across other programs of Council, to better reflect the total cost of service delivery.

#### **GENERAL PURPOSE FUNDING**

#### Objective:

To collect revenue to allow for the provision of services.

#### **Activities:**

Rates, general purpose government grants, interest revenue, dividends paid to the Municipal fund from the Airport, loan financing and reserve transfers.

#### LAW, ORDER, PUBLIC SAFETY

#### Objective:

To provide services to help ensure a safer and environmental conscious community.

#### Activities:

Fire prevention, animal control, parking control, support of State Emergency Services, the Town's CCTV network, and community safety initiatives.

#### **HEALTH**

#### Objective:

To provide an operational framework for environmental and community health.

#### **Activities**:

Vermin control, environmental health, food and public health regulation and compliance, and Aboriginal health.

#### 2. REVENUES AND EXPENSES (Continued)

#### (b) Statement of Objective (Continued)

#### **EDUCATION AND WELFARE**

#### Objective:

To provide services to disadvantaged persons, the elderly, children and youth.

#### **Activities:**

Community partnership funding, disability access initiatives, community services administration, and asset management associated with key community buildings.

#### **HOUSING**

#### Objective:

To provide and maintain adequate housing.

#### **Activities:**

Primarily centred around the provision of housing to employees, and asset management activities.

#### **COMMUNITY AMENITIES**

#### Objective:

To provide services required by the community.

#### **Activities:**

Strategic town planning and development control, all aspects of waste management such as waste collection, landfill operations, and waste minimisation; cemeteries, public toilets, and sanitation and litter collection.

#### RECREATION AND CULTURE

#### Objective:

To establish and effectively manage infrastructure and resources which will help the social well-being of the community.

#### **Activities:**

Maintenance of public halls, civic centres, aquatic centres, beaches, recreation centres and various sporting facilities. Provision and maintenance of parks, gardens and playgrounds. Operation of libraries, galleries and other cultural facilities.

#### **TRANSPORT**

#### Objective:

To provide safe, effective and efficient transport services to the community.

#### Activities:

All activities relating to the Port Hedland International Airport. Construction and maintenance of roads, streets, footpaths, depots, cycle ways, parking facilities, and traffic control. Cleaning of streets and maintenance of street trees, street lighting etc.

#### **ECONOMIC SERVICES**

#### Objective:

To help promote the Town and its economic well-being.

#### **Activities:**

Tourism and area promotion, leasing and administration of commercial properties, building regulation, land development, and saleyards and markets.

#### **OTHER PROPERTY & SERVICES**

#### Objective:

To monitor and control Council's overheads operating accounts.

#### **Activities:**

Remaining activities not directly attributable to other programs such as private works, plant operations, public works overheads, and building maintenance overheads.

#### 3. DISPOSALS OF ASSETS

The following assets are budgeted to be disposed of during the year.

By Program	Net Book Value 2015/16 BUDGET \$000's	Sale Proceeds 2015/16 BUDGET \$000's	Profit(Loss) 2015/16 BUDGET \$000's
Community Amenities	25	60	35
Transport	183	116	(66)
	208	176	(31)

	Net Book Value	Sale Proceeds	Profit(Loss)
By Class	2015/16	2015/16	2015/16
	BUDGET	BUDGET	BUDGET
	\$000's	\$000's	\$000's
Plant and Equipment	208	176	(31)

<u>Summary</u>	2015/16 BUDGET \$000's
Profit on Asset Disposals	35
Loss on Asset Disposals	(66)
	(31)

The Town has also budgeted \$4.717m in sale proceeds from lots at the Kingsford Smith Business Park. The subdivision was a contributed asset with practical completion in late 2014/15. At the time of preparing the Budget, the value of land held for resale was still being determined, and hence has not been included in the above note.

#### 4. ACQUISITION OF ASSETS

The following assets are budgeted to be acquired during the year:

		Reporting Program					
Asset Class	Governance \$000's	Housing \$000's	Community Amenities \$000's	Recreation and Culture \$000's	Transport \$000's	Economic Services \$000's	Total \$000's
Property, Plant and Equipment							
Land and Buildings	4,800	567			1,556	10	6,933
Furniture and Equipment	806				20		826
Plant and Equipment			300		1,009		1,309
<u>Infrastructure</u> Roads					1,275		1,275
Airport					8,305		8,305
Footpaths					600		600
Parks & Ovals				426			426
Other					133	2,000	2,133
Work In Progress		522	650	1,724	13,598	547	17,042
	5,606	1,089	950	2,150	26,496	2,557	38,849

A detailed breakdown of acquisitions on an individual asset basis can be found in the supplementary information attached to this budget document as follows:

- Capital Expenditure Program
   Road Program
- Plant Replacement Schedule

#### 5. INFORMATION ON BORROWINGS

#### (a) Debenture Repayments

Movement in debentures and interest between the beginning and the end of the current financial year.

	Principal 01-Jul-15	New Loans	Princ Repayr	•	Princ Outsta	•	Inte Repay	
Particulars	\$000's	\$000's	2015/16 Budget \$000's	2014/15 Actual \$000's	2015/16 Budget \$000's	2014/15 Actual \$000's	2015/16 Budget \$000's	2014/15 Actual \$000's
Law, Order, Public Safety	4=0			0.0	440	4=0	4.0	
SES Shed (123)	153		35	33	118	153	10	1
Governance								
Civic Centre Upgrade (New)		4,800			4,800			
Education and Welfare								
GP Housing (135)	1,405		51	49	1,354	1,405	75	56
HACC Construction (122)	-		-	237	-	-	-	8
Housing								
Morgan Street Staff Housing (125)	1,235		55	52	1,180	1,235	91	86
Morgan Street Staff Housing (127)	1,818		77	72	1,741	1,818	134	128
Airport Housing (131)	1,147		44	42	1,103	1,147	76	72
Catamore Court Housing (139)	1,570		50	48	1,520	1,570	91	55
Catamore Court (New)		522	21	-	501	-	10	-
Community Amenities								
Paid Underground Power (134)	407		131	126	276	407	16	15

Recreation and Culture								
Aquatic Centre Upgrade (112)	-		-	264	-	-	-	8
Gratwick Pool Extension (114)	-		-	167	-	-	-	5
SSL- Yacht Club (126)	377		29	27	348	377	26	25
SSL- Yacht Club (128)- Additional	202		14	13	189	202	13	13
JD Hardie Upgrade (129)	1,368		53	50	1,315	1,368	91	82
Marquee Park (130)	733		28	27	704	733	49	44
Marquee Park (132)- Additional	4,026		152	144	3,874	4,026	235	128
Wanangkura Stadium (133)	7,094		268	254	6,826	7,094	413	226
JD Hardie Facility Upgrade (136)	1,353		50	47	1,304	1,353	71	53
Wanangkura Stadium (137)- Additional	2,343		84	80	2,259	2,343	127	114
SH Bowls & Tennis Club (138)	485		15	15	470	485	28	17
JD Hardie Facility Upgrade (140)- Additional	-		-	312	-	-	-	10
Economic Services								
PH Visitors Centre (116)	-		-	63	-	-	-	2
Civic Centre Refurbishment (142)			-	548	-	-	-	10
Transport								
Wallwork Rd Bridge (141)	-		-	523	-	-	-	21
	25,718	5,322	1,156	3,191	29,884	25,718	1,557	1,186

All debenture repayments will be financed by general purpose revenue with the exception of loans 123, 126, 128 and 138 which are self supporting loans and funded directly by the applicant.

#### 5. INFORMATION ON BORROWINGS (Continued)

#### (b) New Debentures - 2015/16

	Amount	Institution	Loan	Term	Total	Interest	Amount	Balance
Particulars/Purpose	Borrowed		Туре	(Years)	Interest &	Rate	Used	Unspent
	Budget				Charges	%	Budget	
	\$000's				\$000's		\$000's	\$000's
Civic Centre Upgrade	4,800	WATC	Council	20	2,349	4.21	-	4,800
Catamore	522	WATC	Council	10	10	3.44	-	522
					2,359		0	5,322

#### (c) Unspent Debentures

The Town of Port Hedland does not have any unspent debentures as at 30 June 2015

#### (d) Overdraft

The Town of Port Hedland does not currently have access to an overdraft facility on its normal operating bank account, however will explore the potential for one during 2015/16. The Town aims to manage cash flow, including its investment portfolio, in such a manner that an overdraft facility, if in place, is a safeguard measure only.

	2015/16 Budget \$000's	2014/15 Actual \$000's	2014/15 Budget \$000's
6. RESERVES	*****	*****	*****
(a) Employee Leave Entitlements Opening Balance	876	876	906
Amount Set Aside / Transfer to Reserve	0	0	14
Amount Used / Transfer from Reserve	0	0	0
	876	876	920
(b) Plant Replacement			
Opening Balance	837	0	0
Amount Set Aside / Transfer to Reserve	1,248	837	387
Amount Used / Transfer from Reserve	0	0	0
	2,085	837	387
(c) Car Parking			
Opening Balance	367	367	236
Amount Set Aside / Transfer to Reserve	0	0	0
Amount Used / Transfer from Reserve	0	0	0
	367	367	236
(d) Airport			
Opening Balance	15,463	16,463	12,886
Amount Set Aside / Transfer to Reserve	0	0	0
Amount Used / Transfer from Reserve	(8,401)	(1,000)	(9,198)
	7,062	15,463	3,688
(e) BHP Sustainability Partnership			
Opening Balance	481	3,494	3,419
Amount Set Aside / Transfer to Reserve	0	198	37
Amount Used / Transfer from Reserve	(481)	(3,211)	(3,428)
	0	481	28
(f) Spoilbank			
Opening Balance	39,319	39,608	39,310
Amount Set Aside / Transfer to Reserve	0	0	0
Amount Used / Transfer from Reserve	(2,000)	(289)	(350)
	37,319	39,319	38,960
(g) Royalties for Regions			
Opening Balance	0	48	26
Amount Set Aside / Transfer to Reserve	0	0	0
Amount Used / Transfer from Reserve	0	(48)	0
	0	0	26
(h) Community Facilities			
Opening Balance	10	0	(324)
Amount Set Aside / Transfer to Reserve	475	10	0
Amount Used / Transfer from Reserve	0	0	0
	485	10	(324)
Total Reserves C/Fwd	48,194	57,353	43,921

		2015/16 Budget \$000's	2014/15 Actual \$000's	2014/15 Budget \$000's
6.	RESERVES (Continued)			
	Total Reserves B/Fwd	48,194	57,353	43,921
(i)	GP Housing			
	Opening Balance	185	185	184
	Amount Set Aside / Transfer to Reserve Amount Used / Transfer from Reserve	0 0	0	0
		185	185	184
(j)	Asset Management			
	Opening Balance	494	202	152
	Amount Set Aside / Transfer to Reserve	1,050	338	338
	Amount Used / Transfer from Reserve	(166)	(46) 494	(360)
		1,378	494	130
(k)	Waste Management			
	Opening Balance	9,200	4,750	3,946
	Amount Set Aside / Transfer to Reserve Amount Used / Transfer from Reserve	2,971	4,450	978
	Amount Used / Transfer from Reserve	<u>0</u> 12,171	9,200	4,924
(I)	Developer Contributions			
	Opening Balance	1,374	158	158
	Amount Set Aside / Transfer to Reserve Amount Used / Transfer from Reserve	0 (1,216)	1,216 0	50 0
	Amount Osed / Transfer non Neserve	158	1,374	208
(m)	Unfinished and Committed Works	0.004	000	000
	Opening Balance Amount Set Aside / Transfer to Reserve	2,281 0	982 2,281	982 0
	Amount Used / Transfer from Reserve	(2,281)	(982)	(982)
		0	2,281	0
, ,	0. ""			
(n)	Staff Housing Opening Balance	730	0	0
	Amount Set Aside / Transfer to Reserve	30	730	0
	Amount Used / Transfer from Reserve	(250)	0	0
		510	730	0
(0)	Strategic Projects			
(0)	Opening Balance	0	0	0
	Amount Set Aside / Transfer to Reserve	906	1,209	0
	Amount Used / Transfer from Reserve	0	(1,209)	0
		906	0	0
(a)	Unspent Grants, Loans and Contributions			
\r'-/	Opening Balance	1,233	0	0
	Amount Set Aside / Transfer to Reserve	0	1,233	0
	Amount Used / Transfer from Reserve	(1,233)	1 222	0
		0	1,233	0
	Total Reserves	63,502	72,850	49,367

All of the above reserve accounts are to be supported by money held in financial institutions.

6.	RESERVES (Continued)	2015/16 Budget \$000's	2014/15 Actual \$000's	2014/15 Budget \$000's
	SUMMARY OF RESERVE TRANSFERS			
	Transfers to Reserves			
	Employee Leave Entitlements	0	0	14
	Plant Replacement	1,248	837	387
	Car Parking	0	0	0
	Airport	0	0	0
	BHP Sustainability Partnership	0	198	37
	Spoilbank	0	0	0
	Royalties for Regions	0	0	0
	Community Facilities	475	10	0
	GP Housing	0	0	0
	Asset Management	1,050	338	338
	Waste Management	2,971	4,450	978
	Developer Contributions	0	1,216	50
	Unfinished and Committed Works	0	2,281	0
	Staff Housing	30	730	0
	Strategic Projects	906	1,209	0
	Unspent Grants, Loans and Contributions	0	1,233	0
		6,680	12,502	1,804
	Transfers from Reserves			
	Employee Leave Entitlements	0	0	0
	Plant Replacement	0	0	0
	Car Parking	0	0	0
	Airport	(8,401)	(1,000)	(9,198)
	BHP Sustainability Partnership	(481)	(3,211)	(3,428)
	Spoilbank	(2,000)	(289)	(350)
	Royalties for Regions	0	(48)	0
	Community Facilities	0	0	0
	GP Housing	0	0	0
	Asset Management	(166)	(46)	(360)
	Waste Management	0	0	0
	Developer Contributions	(1,216)	0	0
	Unfinished and Committed Works	(2,281)	(982)	(982)
	Staff Housing	(250)	0	0
	Strategic Projects	0	(1,209)	0
	Unspent Grants, Loans and Contributions	(1,233)	(1,209)	0
	Chopolit Grants, Loans and Continuutions	(16,028)	(6,785)	(14,318)
	Total Transfer to Winama December	(0.246)		(40.544)
	Total Transfer to/(from) Reserves	(9,348)	5,717	(12,514)

#### 6. RESERVES (Continued)

In accordance with council resolutions in relation to each reserve account, the purpose for which the reserves are set aside are as follows:

#### **Employee Leave Entitlements**

Funding of employee leave entitlements

#### **Plant Replacement**

Funding of the Plant Replacement Program

#### Car Parking

Funding of additional carparking, funded from Developer Contributions

#### **Airport**

Funding of Port Hedland International Airport Operations and Capital Programs

#### **BHP Sustainability Partnership**

Funding of approved projects under the BHP Town of Port Hedland Sustainability Partnership

#### Spoilbank

Funding development of the Port Hedland Spoilbank Precinct

#### **Royalties for Regions**

Funding of Royalties for Regions projects

#### **Community Facilities**

Fund ongoing maintenance, refurbishment, replacement and upgrade of community infrastructure **GP Housing** 

Fund development, maintenance and management of GP Housing

#### **Asset Management**

Fund maintenance, renewal, upgrade of new and existing infrastructure

#### **Waste Management**

Fund the development, operation and maintenance of the Towns waste management facilities

#### **Developer Contributions**

Hold contributions which arise from conditions applied to a Development Application such as cash in lieu for car parking or public open space

#### **Unfinished and Committed Works**

Transfer unspent municipal funded expenditure on specific projects to enable identification of carryover expenditure into the next financial year

#### Staff Housing

Fund the maintenance, refurbishment, redvelopment and construction of staff housing

#### Strategic Projects

To fund strategic projects as included in the Town's Strategic Community Plan and Corporate Business Plan

#### **Unspent Grants, Loans and Contributions Reserve**

To restrict unspent grants, loans and contributions at the end of the financial year

As a general rule, all interest earnings on Reserves will be applied to general purpose municipal revenue with the exception of the following:

**BHP Sustainability Partnership -** interest earnings on this Reserve will be applied back to this Reserve

**Spoilbank -** interest earnings on this Reserve will be applied against the Asset Management Reserve

	Note	2015/16 Budget \$000's	2014/15 Actual \$000's
7. NET CURRENT ASSETS		φοσο	40000
Composition of Estimated Net Current Asset P	osition		
CURRENT ASSETS			
Cash - Unrestricted Cash - Restricted Reserves Cash - Restricted Unspent Grants and Loans	15(a) 15(a)	1,972 63,502	4,812 72,851
Receivables Inventories		10,200 500 76,174	12,914 600 91,177
LESS: CURRENT LIABILITIES			
Trade and Other Payables Short Term Borrowings Provisions		(4,000) (1,156) (3,200) (8,356)	(7,800) (1,278) (3,300) (12,378)
NET CURRENT ASSET POSITION		67,818	78,799
Less: Cash - Restricted Reserves Less: Cash - Unspent Grants and Loans Less: Restricted Receivables Add: Current Portion of Debentures	15(a)	(63,502) 0 (3,500) 1,156	(72,851) 0 (4,276) 1,278
ESTIMATED SURPLUS/(DEFICIENCY) C/FWD		1,972	2,950

The estimated surplus/(deficiency) c/fwd in the 2014/15 actual column represents the surplus (deficit) brought forward as at 1 July 2015.

The estimated surplus/(deficiency) c/fwd in the 2015/16 budget column represents the surplus (deficit) carried forward as at 30 June 2016.

#### 8. RATING INFORMATION - 2015/16 FINANCIAL YEAR

	Rate in	Number	Rateable	2015/16	2015/16	2015/16	2015/16	2014/15
RATE TYPE	\$	of	Value	Budgeted	Budgeted	Budgeted	Budgeted	Actual
		<b>Properties</b>	\$	Rate	Interim	Back	Total	\$
				Revenue	Rates	Rates	Revenue	
				\$	\$	\$	\$	
GRV Residential	5.6920	5,527	262,781,958	14,957,549	400,000	0	15,357,549	15,071,274
GRV Commercial	4.3026	173	21,715,819	934,345		0	934,345	993,623
GRV Industrial	2.8978	372	58,697,646	1,700,940		0	1,700,940	1,663,090
GRV Shopping Centre	5.7891	2	9,642,311	558,203	0	0	558,203	718,202
GRV Mass Accommodation	26.0000	6	12,880,000	3,348,800	0	0	3,348,800	4,205,586
GRV Tourist Accommodation	11.4339	10	7,360,080	841,544	100,000	0	941,544	675,602
UV Mining	42.3693	61	2,403,687	1,018,425	0	0	1,018,425	1,308,635
UV Mining Exploration	36.1702	51	523,085	189,201	0	0	189,201	0
UV Mining Other	36.9834	164	174,927	64,694	9,421	0	74,115	0
UV Pastoral	10.8292	11	1,246,833	135,022	0	0	135,022	128,643
UV Other	18.8800	14	1,504,800	284,106	0	0	284,106	249,884
Sub-Totals		6,391	378,931,146	24,032,830	509,421	0	24,542,251	25,014,539
	Minimum							
Minimum Payment	\$							
GRV Residential	1260	734	9,215,772	924,840		0	924,840	927,034
GRV Commercial	1260	64	808,705	80,640	0	0	80,640	90,502
GRV Industrial	1260	41	942,033	51,660	0	0	51,660	75,826
GRV Shopping Centre	1260	0	0	0	0	0	0	0
GRV Mass Accommodation	1260	0	0	0	0	0	0	0
GRV Tourist Accommodation	1260	0	0	0	0	0	0	0
UV Mining	1260	44	58,311	55,440	0	0	55,440	362,008
UV Mining Exploration	1100	49	66,430	53,900	0	0	53,900	0
UV Mining Other	260	28	11,129	7,280	0	0	7,280	0
UV Pastoral	1260	0	0	0	0	0	0	2,446
UV Other	1260	10	4,149	12,600	0	0	12,600	12,230
Sub-Totals		970	11,106,529	1,186,360	0	0	1,186,360	1,470,046
		7,361	390,037,675	25,219,190	509,421	0	25,728,611	26,484,585
Concessions (Note 12)							(107,874)	(110,361)
Total Amount Raised from Rates						-	25,620,737	26,374,224

#### 8(a). RATING INFORMATION - 2015/16 FINANCIAL YEAR (CONTINUED)

All land except exempt land in the Town of Port Hedland is rated according to its Gross Rental Value (GRV) in townsites or Unimproved Value (UV) in the remainder of the Town.

The general rates detailed above for the 2015/16 financial year have been determined by Council on the basis of raising the revenue required to meet the deficiency between the total estimated expenditure proposed in the budget and the estimated revenue to be received from all sources other than rates and also considering the extent of any increase in rating over the level adopted in the previous year.

The minimum rates have been determined by Council on the basis that all ratepayers must make a reasonable contribution to the cost of the Local Government services/facilities.

#### **OBJECTIVES AND REASONS FOR DIFFERENTIAL RATING**

To provide equity in the rating of properties across the Town the following rate categories have been determined for the implementation of Differential Rating.

#### **Differential General Rate**

Description	Characteristics	Objects	Reasons
GRV Residential	Properties that are used for singular and	This rate is to contribute to service desired by the	Notwithstanding signifcant swings in relative valuations
	multi-dwellings and are zoned Residential	community.	between rate categories, this is considered the base
	under the Town Planning Scheme.		rate above which all other GRV rated properties are assessed.
GRV Commercial	Properties that are zoned Commercial	The objective is to raise additional revenue to contribute	Notwithstanding rate in the dollar adjustments as a result of
	under the Town Planning Scheme including	toward higher costs associated with commercial activity.	valuation movements, a higher rate reflects the additional cost
	town centre and commercial business precincts.		of servicing commercial activity including car parking and landscaping.
GRV Industrial	Properties that are zoned Industrial under the	The objective is to raise additional revenue to contribute	Notwithstanding rate in the dollar adjustments as a result of
	Town Planning Scheme including the Wedgefield	toward higher costs associated with industrial activity.	valuation movements, a higher rate reflects the additional cost
	Industrial Estate and light industry.		of servicing industrial activity including car parking and landscaping.
GRV Shopping Centre	Applies to two rateable assessments being the	The objective is to raise additional revenue to contribute	The higher rate reflects the additional cost of servicing the CBD
	shopping centre complexes in Port and South	toward higher costs associated with commercial activity.	including road and streetscape maintenance, car parking, traffic
	Hedland.		treatments, litter collection and other amenities.
GRV Mass Accommodation	Properties that have been approved as Transient	The objective is to ensure that non-residential workers	The higher rate reflects the target rate yield from these properties as
	Workforce Accommodation facilities.	who spend a significant portion of the year in Port Hedland	16.7% of the Towns population resides in these facilities.
		and are consumers of municipal services contribute.	
GRV Tourist Accommodation	Properties that provide large scale accommodation	The objective is to raise additional revenue to contribute	The higher rate reflects the target rate yield from these properties as
	for visitors to the Town and includes all hotels,	toward higher costs associated with commercial and	3% of the Towns population resides in these facilities. The Town also
	motels and caravan parks.	tourism activities.	a dedicated tourist/area promotion budget from which these facilities
			receive an indirect benefit.

#### 8(a). RATING INFORMATION - 2015/16 FINANCIAL YEAR (CONTINUED)

#### **Differential General Rate**

Description	Characteristics	Objects	Reasons
UV Mining	Properties that are defined as Mining Leases	The objective is to raise additional revenue to contribute	The higher rate reflects the Towns asset management requirements
	under the Mining Act.	toward higher costs associated with mining activity.	for its road network as a result of increased vehicle traffic weights and
			volumes associated with mining activity.
UV Mining Exploration	Properties that are defined as Exploration Licenses	This category is rated lower than mining to encourage	This category is rated higher than UV Pastoral to reflect the higher
	under the Mining Act.	exploration within the district.	infrastructure maintenance costs to Council i.e. unsealed road
			maintenance.
UV Mining Other	Consists of all other mining tenements including	The objective is to raise additional revenue to contribute	The higher rate reflects the Towns asset management requirements
	Prospecting Licenses, Special Prospecting Licenses	toward higher costs associated with mining activity.	for its road network as a result of increased vehicle traffic weights and
	for Gold, Retention Licences and General Purpose Leases.		volumes associated with mining activity.
UV Other	Consists of properties used predominantly for rural	This category is rated lower than mining to recognise	This category is rated marginally higher than Pastoral. The Towns
	purposes.	a lower servicing cost requirement.	Rating Improvement Plan considers the equalisation of this rate with
			the Pastoral rate in outward years.
UV Pastoral	Consists of all crown pastoral leases.	This rate is to contribute to service desired by the	This is considered to be the base rate above which all other UV
		community.	rated properties are assessed.

#### **Differential Minimum Payment**

Description	Characteristics	Objects	Reasons
General Minimum	The General Minimum applies to all general rate categories	The minimum rate is to ensure all ratepayers make a	The minimum payment impacts mainly in the residential category
	with the exception of UV Mining Exploration.	minimum contribution for basic services and infrastructure.	and is imposed to discourage holding undeveloped land within the
			Town which reduces the amenity of the area.
UV Mining Exploration	Applies to properties that are defined as Exploration	The minimum rate is to ensure all ratepayers make a	A lesser minimum has been applied to reflect recent State Government
	Licenses under the Mining Act.	minimum contribution for basic services and infrastructure.	amendments to the Valuation of Land Act 1978 with the objective
			of providing some minor rate relief to small tenement owners.

#### Disclosure - Local Government (Financial Management) Regulations 1996 - Reg 23B

Description	Details of Rate or Payment set forth in Public Notice	Adopted Rate or Payment	Reasons
GRV Residential	5.7904 cents	5.6920 cents	In respose to ratepayer submissions Council resolved to reduce the
			yield from this category by 1.75% or \$260,499. A reduction in rates was
			applied to recognise the significant fall in residential property valuations.
GRV Tourist Accommodation	12.7926 cents	11.4339 cents	Under the advertised rates model, two rateable assessments were to
			receive a rate increase of between 15-17.5% due to their relative high
			valuations, exacerbated by the reclassification of two properties from
			the GRV Mass Accommodation rate category. In response to ratepayer
			submissions Council resolved to discount the rate yield by \$100,000,
			effectively providing an average 7.94% reduction in rates payable.
GRV Mass Accommodation	28.6116 cents	26.0000 cents	The Town was requested by the Department of Local Government and
			Communities to consider reducing the rate in the dollar due to lower
			occupancy rates in mass accommodation facilities and the application
			of the 'Benefits' principle being that there would be a lesser amount
			of services being consumed by this category.
UV Mining Other - Minimum	\$1,260	\$260	As the Town does not propose a vacant land differential general rate
Payment			category, the Town is required to adjust the minimum payment so
			no more than 50% of the properties in this category are subject
			to the minimum payment. The amount of \$260 is the upper amount
			whereby if it was increased, more than 50% of properties would move
			onto the minimum.

#### 9. SPECIFIED AREA RATE - 2015/16 FINANCIAL YEAR

The Town does not propose to impose specified area rates for the 2015/16 financial year.

#### 10. SERVICE CHARGES - 2015/16 FINANCIAL YEAR

The Town does not propose to impose service charges for the 2015/16 financial year.

11. FEES & CHARGES REVENUE	2015/16 Budget \$000's	2014/15 Actual \$000's
Governance	0	1
General Purpose Funding	417	397
Law, Order, Public Safety	166	193
Health	64	81
Education and Welfare	2	2
Housing	0	0
Community Amenities	11,015	13,043
Recreation and Culture	724	699
Transport	16,097	16,915
Economic Services	574	581
Other Property and Services	0	0
	29,059	31,913

### 12. RATE PAYMENT DISCOUNTS, WAIVERS AND CONCESSIONS - 2015/16 FINANCIAL YEAR

The Town does not provide a discount for early payment of rates.

The Town is committed to assisting ratepayers in managing cash flow with Council resolving as follows:

"Ratepayers who elect to pay rates by direct debit in 2015/16 and commit to paying their rates bill in full by 30 June 2016 will be exempt from the administration fee and interest penalties."

The Town also provides a number of rate concessions, at varying percentages, to not-for-profit community based organisations occupying rateable land. The framework for rates concessions are set out in the Town's Rates Concession (Rateable Land) Policy.

Rates concessions are approved for a two year period. Approved concessions for 2014/15 and 2015/16 are:

			15/16	15/16 Budget
Organisation	Assessment	Address	Proposed rates	Concession
Royal Flying Doctor Service Western Operations	A102320	3 Finlay Street, Port Hedland	\$ 3,078.23	\$ 1,025.98
UCA Assesmbly Limited (Frontier Services)	A113927	22 Beroona Loop, South Hedland	\$ 2,515.86	\$ 2,515.86
Royal Flying Doctor Service Western Operations	A116509	8 Martin Court, South Hedland	\$ 2,723.05	\$ 907.59
Royal Flying Doctor Service Western Operations	A117190	15 Woodman Street, Port Hedland	\$ 3,078.23	\$ 1,025.98
Royal Flying Doctor Service Western Operations	A117310	3 Thetis Place, Port Hedland	\$ 4,114.18	\$ 1,371.26
Royal Flying Doctor Service Western Operations	A119270	17 Woodman Street, Port Hedland	\$ 3,078.23	\$ 1,025.98
Hope Community Services INC	A120580	14 Nyanda Place, South Hedland	\$ 3,255.82	\$ 3,255.82
Royal Flying Doctor Service Western Operations	A121420	15 Craig Street, Port Hedland	\$ 3,344.62	\$ 1,114.76
Royal Flying Doctor Service Western Operations	A122640	21 Finlay Street, Port Hedland	\$ 3,403.82	\$ 1,134.49
Royal Flying Doctor Service Western Operations	A123020	159 Athol Street, Port Hedland	\$ 7,222.01	\$ 2,407.10
Royal Flying Doctor Service Western Operations	A123140	1 Neptune Place, Port Hedland	\$ 3,966.19	\$ 1,321.93
Port Hedland Lodge No. 174 WAC	A123310	Lot 1628 Moore Street	\$ 1,579.25	\$ 789.62
Royal Flying Doctor Service Western Operations	A125790	185 Athol Street, Port Hedland	\$ 3,078.23	\$ 1,025.98
Royal Flying Doctor Service Western Operations	A125800	2 Hall Street, Port Hedland	\$ 3,729.40	\$ 1,243.01
Royal Flying Doctor Service Western Operations	A125810	4 Hall Street, Port Hedland	\$ 3,167.03	\$ 1,055.57
Royal Flying Doctor Service Western Operations	A125820	187 Athol Street, Port Hedland	\$ 3,078.23	\$ 1,025.98
Royal Flying Doctor Service Western Operations	A127350	5 Grant Street, Port Hedland	\$ 2,871.04	\$ 956.92
UCA Assesmbly Limited (Frontier Services)	A152556	Unit 6, 35 Egret Crescent, South Hedland	\$ 1,835.10	\$ 1,835.10
Royal Flying Doctor Service Western Operations	A153246	16B Spoonbill Crescent, South Hedland	\$ 1,775.90	\$ 591.91
Treloar Child Care Centre Inc.	A154780	4 Treloar Close, South Hedland	\$ 1,792.03	\$ 896.02
WA Family Violence Prevention Legal Service Aboriginal Corp	A155850	Unit 5 22-26 Throssell Road, South Hedland	\$ 1,342.41	\$ 1,342.41
Port Hedland Speedway Club	A156260	118 Madigan Road, Port Hedland	\$ 19,582.88	\$ 19,582.88
Port Hedland Golf Club	A156490	L5164 Shoata Road, South Hedland	\$ 3,078.34	\$ 1,539.17
Royal Flying Doctor Service Western Operations	A300057	33 Styles Road, Port Hedland	\$ 3,966.19	\$ 1,321.93
UCA Assesmbly Limited (Frontier Services)	A400610	10 Smith Street, South Hedland	\$ 1,835.10	\$ 1,835.10
WA Family Violence Prevention Legal Service Aboriginal Corp	A401480	32 Demarchi Road , South Hedland	\$ 2,693.45	\$ 897.73
Children Services Support Unit (CSSU) Inc.	A402430	Lot 2513 Dempster Street, Port Hedland	\$ 1,389.74	\$ 694.87
Youth Involvement Council	A406870	69 Stanley Street, South Hedland	\$ 2,427.07	\$ 2,427.07
Rose Nowers Early Learning Centre	A800200	Lot 2791 Boronia Close, South Hedland	\$ 1,465.47	\$ 732.73
Youth Involvement Council	A802207	L304 Lawson Street, South Hedland	\$ 1,260.00	\$ 1,260.00
South Hedland Owners & Trainers Association INC.	A802155	L254 Shoata Road, Boodarie	\$ 40,214.40	\$ 40,214.40
Port Hedland Seafarers Centre Inc.	A803051	P48 Wharf Road, Port Hedland	\$ -	\$ -
Port Hedland Pony Club	A805022	L29 (LS1) Johnson Lane, Port Hedland	\$ 2,947.28	\$ 2,947.28
Port Hedland Turf Club	A805022	L29 (LS2) Johnson Lane, Port Hedland	\$ 2,947.28	\$ 1,473.64
Youth Involvement Council	A805519	9 Corbet Place, South Hedland	\$ 1,260.00	\$ 1,260.00
ADDITIONAL 15/16 + 16/17				
Hedland Women's Refuge Inc	A115030	2 Thompson Street, Port Hedland	\$ 3,818.19	\$ 3,818.19
Total				\$ 107,874.24

#### 13. INTEREST CHARGES AND INSTALMENTS - 2015/16 FINANCIAL YEAR

	Interest Rate %	Admin. Charge \$	2015/16 Budget \$000's	2014/15 Actual \$000's
Interest on Unpaid Rates	11.00%		150	116
Interest on Instalments Plan	5.50%		130	131
Charges on Instalment Plan		14.00	75	82
			355	329

The Town charges an interest rate of 11% on all overdue rates.

The Town offers a number of options for the timing of rates payments, and a number of payment mechanisms including Bpay, over the counter payments at NAB, the Towns libraries and the Civic Centre. Alternative arrangements are available via Direct Debit. Those ratepayers who elect to pay via Direct Debit and commit to paying their rates in full by 30 June 2016 will not be charged an administration fee and will not incur penalty interest.

Three separate option plans will be available to ratepayers for payment of their rates:

#### Option 1 (Full Payment)

Full amount of rates and charges including arrears to be paid on or before 29 September 2015 or 35 days after the date of service appearing on the rate notice whichever is the later.

#### Option 2 (4 Instalments)

This option allows ratepayers to pay their rates and charges in four equal instalments across the course of the financial year. Instalment reminder notices are issued a minimum of 35 days prior to the instalment due dates. Instalment due dates are as follows:

Instalment No.	Date
Instalment 1	29-Sep-15
Instalment 2	04-Dec-15
Instalment 3	12-Feb-16
Instalment 4	15-Apr-16

Instalment interest is charged at a rate of 5.5% and an administration charge of \$14.00 per instalment applies, excluding the first instalment which attracts nil charge.

#### Option 3 (Payment by Arrangement)

This option allows ratepayers to request an alternative payment arrangement, where payments are deducted via Direct Debit on a weekly, fortnightly or monthly basis. All requests for alternative payment arrangements are subject to approval by the Manager Financial Services under delegated authority. Where rates and charges including arrears are to be paid in full by 30 June 2016, no administration charge or late payment interest penalty will apply. Where rate and charges including arrears are not to be paid in full by 30 June 2016, an administration charge of \$60.00 will apply for the establishment of the alternative arrangement for each financial year that rates remain outstanding plus penalty interest of 11%. Where direct debit payments are dishonoured, a fee of \$20 will be applied for each and every instance.

14.	ELECTED MEMBERS REMUNERATION	2015/16 Budget \$000's	2014/15 Actual \$000's
	The following fees, expenses and allowances were paid to council members and/or the Mayor.		
	Meeting Fees	286	221
	Mayors Allowance	88	75
	Deputy Mayors Allowance	22	19
	Travelling/Conference Expenses	90	111
	Telecommunications Allowance	31	28
		517	454

#### 15. NOTES TO THE STATEMENT OF CASH FLOWS

#### (a) Reconciliation of Cash

For the purposes of the statement of cash flows, cash includes cash and cash equivalents, net of outstanding bank overdrafts. Estimated cash at the end of the reporting period is as follows:

	is as follows:			
		2015/16	2014/15	2014/15
		Budget	Actual	Budget
		\$000's	\$000's	\$000's
	Cash - Unrestricted	1,972	4,812	1,941
	Cash - Restricted	63,502	72,850	49,367
		65,474	77,662	51,308
	The following restrictions have been imposed by re	gulation or other externa	illy imposed requirements:	
	Employee Leave Entitlements	876	876	920
	Plant Replacement	2,085	837	387
	Car Parking	367	367	236
	Airport	7,062	15,463	3,688
	BHP Sustainability Partnership	0	481	28
	Spoilbank	37,319	39,319	38,960
	Royalties for Regions	0	0	26
	Community Facilities	485	10	(324)
	GP Housing	185	185	184
	Asset Management	1,378	494	130
	Waste Management	12,171	9,200	4.924
	Developer Contributions	158	1,374	208
	Unfinished and Committed Works	0	2,281	0
	Staff Housing	510	730	0
	Strategic Projects	906	0	0
	Unspent Grants, Loans and Contributions	0	1,233	0
	Onspent Grants, Loans and Contributions	63,502	72,850	49,367
(b)	Reconciliation of Net Cash Provided By			
	Operating Activities to Net Result			
	Net Result	4,786	25,226	18,978
	Depreciation	14,462	6,361	11,349
	(Profit)/Loss on Sale of Asset	31	(39)	(31)
	(Increase)/Decrease in Receivables	1,938	(7,058)	0
	(Increase)/Decrease in Inventories	100	(590)	0
	Increase/(Decrease) in Payables	(3,800)	1,344	25
	Increase/(Decrease) in Employee Provisions	(100)	668	0
	Grants/Contributions for the Development of Assets	(4,258)	(5,418)	(14,881)
	Net Cash from Operating Activities	13,160	20,494	15,440
(c)	Undrawn Borrowing Facilities			
	Credit Standby Arrangements			
	Bank Overdraft Limit	0	0	0
	Bank Overdraft at Balance Date	0	0	0
	Credit Card Limit	100	100	0
	Credit Card Balance at Balance Date	0	0	0
	Total Amount of Credit Unused	100	100	0
	Loan Facilities			
	Loan Facilities in use at Balance Date	29,884	25,718	33,845
	Unused Loan Facilities at Balance Date	0	0	0

#### 16. TRUST FUNDS

Funds held at balance date over which the local government has no control and which are not included in the financial statements are as follows:

Detail	Balance 01-Jul-15 \$	Estimated Amounts Received \$	Estimated Amounts Paid \$	Estimated Balance 30-Jun-16 \$	
Grants for Special Projects	2,200	0	0	2,200	
Building Retentions	4,616	0	0	4,616	
Staff Bonds	36,255	0	0	36,255	
Ranger Services Bonds	2,799	6,000	(6,000)	2,799	
Community Bank	960	0	0	960	
Hall Hire Bonds	7,750	3,000	(3,000)	7,750	
Community Bus Bonds	1,240	1,000	(1,000)	1,240	
Sportsgrounds Bonds	21,540	32,000	(32,000)	21,540	
Public Open Space Contributions	898	0	0	898	
Black Rock Stakes Donations	178	0	0	178	
BRB Levy	37,052	250,000	(250,000)	37,052	
BCITF Levy	2,827	500,000	(500,000)	2,827	
DAP Levy	9,672	50,000	(50,000)	9,672	
Technical Services Bonds	65,576	50,000	(50,000)	65,576	
Catamore Court Housing Project	1,127,052	0	(1,127,052)	0	
Unclaimed Money	3,721	0	0	3,721	
Sundry Receipts	694	0	0	694	
Tidy Towns	4,850	0	0	4,850	
Matt Dann Hire Bonds	250	2,000	(2,000)	250	
Building Bonds	22,280	0	0	22,280	
Cyclone George Funds	103,410	0	(103,410)	0	
-	1,455,820	894,000	(2,124,462)	225,358	

#### 17. MAJOR LAND TRANSACTIONS

From time to time, the Town enters in to major land transactions with third parties. Set out below is a summary of major land transactions previously entered into by the Town, with financial implications relating to the 2015/16 financial year and beyond, together with new major land transactions anticipated to be entered into, that may have financial implications for the 2015/16 financial year and beyond.

For the purpose of future year estimates, an assumption of CPI at 2.5% has been made for lease revenue; and 3% for rates revenue, in accordance with the Towns proposed rating model for 2015/16. It is important to note however that individual lease agreements may provide for full market reviews at specified intervals during the lease term, and that valuations for rating purposes may be amended by the Office of the Valuer-General.

#### PORT HEDLAND INTERNATIONAL AIRPORT: LONG TERM LEASE

A Business Plan has been prepared detailing a proposal by the Town of Port Hedland to enter into a major land transaction for the long term lease of the Port Hedland International Airport. A decision has yet to be made on the disposal of the Port Hedland International Airport, with a report to be presented to Council at the August Ordinary Council Meeting for consideration.

#### **Description of the Land:**

The Airport consists of four main precincts and designated airside facilities, which are as follows:

- Precinct one Terminal and Regular Public Transport precinct. This is the most developed component
  of the Airport and includes a variety of land uses. Most are directly or incidentally related to the
  function of the runway and terminal, including car hire, terminal services, RFDS and Bureau of
  Meteorology, as well as freight and general aviation;
- Precinct two Transient Worker Accommodation precinct. This precinct has been predominantly developed with two Transient Workforce Accommodation developments; the Mia Mia site, and the 2000+ person Port Haven site. Airservices Australia's navigation and communications infrastructure is also located within this precinct.
- Precinct three the ARFFS and Control Tower is located in this precinct, and it's expected that a portion of the Kingsford Smith Business Park will be included in the Lease.
- Precinct four This precinct is located at the junction of Great Northern Highway and Port Hedland Road. This precinct is bounded by the Great Northern Highway which effectively wraps around the precinct, and both runways. This precinct is undeveloped.
- Airside Facilities consisting of the existing airfield movement areas and comprises of two runways and adjoining taxiways.

#### **Description of the Proposed Transaction:**

The Town is proposing to grant a long term lease to a private sector party for fair value.

The Town would be looking to the Lessee to fund the future infrastructure and redevelopment of the Airport as passenger numbers grow, and partner with the Town in the operations, maintenance and development of the Airport (including by taking responsibility for the operating services). The proposed transaction will enable the Town to fund other priority public infrastructure over time. The Town may reserve certain rights in relation to land use, planning and potential commercial outcomes.

#### **Expected Effect on the Provision of Facilities and Services by the Local Government:**

The Town will no longer be responsible for providing facilities and services at the Airport. Such services include management oversight of the Airport, airport operational and compliance management, all Airport administrative matters and financial management of the Airport. The Lessee will provide those services. On this basis, it is expected that the Town will be released from the administration and running of the Airport.

#### **Expected Financial Effect on the Local Government:**

As the outcome of the proposed Lease Transaction is not yet known, the Town is unable to provide specific financial modelling. However, it is expected the proposed transaction will have the following financial effects on the Town:

- 1. Remove the responsibility of operation of the Airport from the Town.
- As part of the proposed transaction the responsibility for the day to day operation of the Airport will transfer to the Lessee. This will include airport management oversight, airport operational and compliance management, all airport administrative matters and financial management.
- 2. Remove the revenue streams that are derived from Airport operations.
- The current dividends and internal revenue transfers that are provided from airport operations will cease under the proposed lease. These revenue streams will be replaced by a different set of revenue streams. These may include the payment of a one-off capital payment for the granting of the lease. These may also include the payment of rates and other outgoings by the Lessee.
- 3. Airport will be removed off the Towns Balance Sheet.
- The assessed fair value of the Airport's land and the depreciated value of the Airport assets will be taken off the Town's balance sheet under the proposed transaction. As described above, it is expected that a substantive capital payment will also be brought to account on the Towns balance sheet.
- 4. Shift the obligation for capital investment from the Town to the Airport Lessee.
- Under the terms of the proposed lease, the responsibility for future capital investment in the Airport will be shifted to the Lessee. This should have the net effect of freeing up future capital and Town resources for other community based projects.
- 5. Allow for the leverage of investment from the private sector.
- This includes the provision of investment opportunities that the Town is unable to currently access, and the attraction of business to the Airport from the Lessee's existing relationships. This may include future commercial and business development opportunities, which would generate further economic development opportunities for the Town.

### PORT HEDLAND INTERNATIONAL AIRPORT: TRANSIENT WORKFORCE ACCOMMODATION - COMPASS GROUP PTY LTD

In March 2009 the Town of Port Hedland entered into a 10 year lease agreement with Compass Group Pty Ltd for an 11.895ha parcel of land adjacent to the Port Hedland International Airport. In accordance with the terms of their lease, Compass Group Pty Ltd has developed the land for the purpose of non-residential workforce accommodation. The land is owned freehold by the Town. The financial return (excluding rates) is approximately \$8.6 million over the term of the lease which will increase the net operating income of the Town, and will provide additional funds to provide improved services and facilities for Town of Port Hedland residents. There are no new assets or liabilities expected to be realised in association with this major land transaction.

During 2014/15, the Town formalised a further lease with Compass Group Pty Ltd for an additional 2.2724ha parcel of land to the 11.985ha lease site. In accordance with the terms of the additional lease, Compass Group will utilise the land for the purposes of car parking ancillary to the non-residential workforce accommodation. Formalisation of this arrangement also included back dated lease revenue to the commencement of the principal lease terms.

41 of 107

	14/15 Actuals	15/16 Budget	16/17 Budget	17/18 Budget	18/19 Budget	19/20 Budget	TOTAL
Revenue							
- Rates	1,033	1,027	1,058	1,090	1,122		5,330
- Lease Revenue	1,040	1,072	1,099	1,126	1,154		5,491
Expenditure							
- Nil							
Net Result	2,073	2,099	2,157	2,216	2,276		10,821

PORT HEDLAND INTERNATIONAL AIRPORT: TRANSIENT WORKFORCE ACCOMMODATION - MIA MIA PORT HEDLAND INTERNATIONAL AIRPORT PTY

In March 2009 the Town of Port Hedland entered into a 5 year lease agreement with Mia Mia Port Hedland International Airport Pty Ltd for a 2.794ha parcel of land adjacent to the Port Hedland International Airport. In March 2012, an extension to the term of the lease of five years was approved by Council. The land is owned freehold by the Town. In accordance with the terms of their lease, Mia Mia Port Hedland International Airport Pty Ltd has developed the land for the purposes of non-residential workforce accommodation. The conditions of the lease include a Community Contribution based on the number of available beds. This originally resulted in an annual contribution to the Town of \$350,000. In May 2011, an additional 63 rooms were added to the camp facilities, increasing the annual contribution to \$487,000. There are no new assets or liabilities expected to be realised in association with this major land transaction.

The land subject to this lease agreement is included in consideration of the proposed Airport Lease transaction.

	14/15 Actuals	15/16 Budget	16/17 Budget	17/18 Budget	18/19 Budget	19/20 Budget	TOTAL
Revenue							
- Rates	304	342	352	363	373		1,734
- Lease Revenue	192	196	199	204	208		999
- Community	465	487	487	487	487		2,413
Contribution							
Expenditure							
- Nil							
Net Result	961	1,025	1,038	1,054	1,068		5,146

#### **CATAMORE COURT**

Following a Request for Proposal, Council resolved to enter into a Major Land Transaction with Megara Constructions for the construction of housing on a 9,070 square metre parcel of land at Catamore Court, South Hedland. The Town has undertaken subdivision construction works in conjunction with the Department of Housing at a cost of \$1.682m, funded predominantly by way of \$1.618m in loan funds. The subdivision construction is now complete.

The proposal from Megara involves the construction of 12 single family homes to be sold to the general public, and an 8 unit group dwelling that will be retained by the Town for staff housing. Construction of housing is contingent upon the presale of a minimum of 12 of the lots (with Lot 201 to be further subdivided) that will not remain with the Town. Proceeds from the sale of those lots will be held in the Town's Trust Account, and utilised to pay Megara for the construction of the staff houses. 9 of the minimum 12 lots have been presold.

Recognised in the 2014/15 Budget were land sales of \$2.977m and corresponding acquisition of housing of \$2.977m. The unspent portion of the land proceeds will be carried into the 15/16 Budget.

	14/15 Actuals	15/16 Budget	16/17 Budget	17/18 Budget	18/19 Budget	19/20 Budget	TOTAL
Revenue							
- Proceeds from		522					522
Borrowings							
- Proceeds from Sale	2,462						2,462
Expenditure							
- Purchase of Land	-250						-250
- Acquisition of Housing	-1,336	-1,398					-2,734
- Loan Repayments	-131	-172	-172	-172	-172	-172	-991
Net Result	745	-1,048	-172	-172	-172	-172	-991

#### GENERAL PRACTITIONER HOUSING

During 2010/11, the Town of Port Hedland undertook a General Practitioner (GP) housing project in conjunction with BHP Billiton and State Government. The total scope of the project provided for a maximum yield of 23 lots. Stage 1 of this project resulted in the construction of seven residential premises for accommodation GP's. The Town funded its \$1.5m contribution by way of a loan. The Town owns the land and the houses.

Following an Expressions of Interest process, the Town allocated four houses to OSH Group and three to Sonic Health Plus on a lease term of three years. For the purposes of cash flow projections, the Town has assumed that a lease of some form, albeit with potentially amended parties and terms, will be entered into at the end of the current lease.

In October 2013, the Town endorsed the Business Case for Stage 2 of the GP Housing Project. The proposal would see the construction of a further 3 houses within the subdivision, to be fully funded and managed by BHP Billiton Iron Ore. The development was completed in December 2014 and the assets gifted to the Town. A non cash contribution and corresponding non cash asset acquisition was incorporated in the 14/15 Budget.

An Expressions of Interest process was completed in November 2014, allocating an additional house to OSH Group, one house to Wirraka Maya Health Service and one house to Port Hedland Family Practice. At the time of disposal of each of these leases, all ten agreements were brought in line with fresh lease terms of 3 years with one option to extend for a further 3 years.

	14/15 Actuals	15/16 Budget	16/17 Budget	17/18 Budget	18/19 Budget	19/20 Budget	TOTAL
Revenue							
- Lease Revenue	346	353	359	367	376	385	2,186
Expenditure							
- Materials and	-12	-21	-21	-21	-21	-21	-117
Contracts							
- Utilities	-24	-60	-60	-60	-60	-60	-324
- Depreciation	-106	-145	-145	-145	-145	-145	-831
- Interest	-56	-75	-75	-75	-75	-75	-431
- Insurance	-17	-23	-23	-23	-23	-23	-132
- Loan Repayments	-48	-51	-51	-51	-51	-51	-303
Net Result	83	-22	-16	-8	1	10	48

#### JD HARDIE LAND

The Town is currently in the process of obtaining control of an 8,600 square metre parcel of land adjacent to the JD Hardie Centre in South Hedland, in accordance with the Government Land Policy Manual - Policy No. 04.0105, commonly referred to as the 5% Policy. It is the Town's intention to secure control of the land at a cost of \$150k, and then develop the land for the purposes of expanding the Town's staff housing stock. In September 2013, the Town issued a Request for Proposal for the development of the land, however until such time as control of the land is secured, the RFP cannot be pursued further.

43 of 107

The 2014/15 Budget included estimates for the acquisition of the land at \$150k, wholly funded by way of a loan. This purchase did not proceed in 2014/15 as the State Government is currently reviewing the Lazy Lands residential infill policy.

No further estimates relating to housing construction, or sale of any part of the land have been included in future years.

	14/15 Actuals	15/16 Budget	16/17 Budget	17/18 Budget	18/19 Budget	19/20 Budget	TOTAL
Revenue							
- Proceeds from	0						0
Borrowings							
Expenditure							
- Purchase of Land	0						0
Net Result	0	0	0	0	0	0	0

#### KINGSFORD SMITH BUSINESS PARK

Set out below are details of Major Land Transactions relating to the area of land between Wallwork Road and the Port Hedland International Airport, formally known as Kingsford Smith Business Park.

Based on current land values, all sales of land within this subdivision will fall below the threshold for a major land transaction. In February 2015, the Town entered into a Sales and Marketing agreement with Hedland First National Real Estate to manage the sales and marketing of the land for sale and or lease. Aside from the transactions identified below, no additional revenue sources from major land transactions have been incorporated into cash flow projections.

#### **BHP BILLITON IRON ORE**

In June 2012, the Town entered into a private treaty arrangement with BHP Billiton Iron Ore (BHBP) to facilitate the subdivision of a portion of an area of land previously known as Precinct 3, now formally known as Kingsford Smith Business Park. Under the arrangement, BHP constructed a 40 lot subdivision, 38 lots of which to be retained by the Town. Lot 34 of the development has been sold to BHPB, with the intention that they utilise the site for a warehouse facility. Should BHPB wish to dispose of the site, the Town holds the first right of refusal. Lot 35 is the subject of a lease agreement between the Town and BHP. The term of the lease is 10 years. In accordance with the terms of the lease, it was proposed that BHP would utilise the land for the purposes of non-residential workforce accommodation, up to 4000 beds.

The land subject to this lease agreement is included in consideration of the proposed Airport Lease transaction.

The Town estimates that at the completion of subdivision construction works, the Town will recognise an asset estimated to be worth some \$45m.

Handover occurred in the 2014/15 financial year and as such the Town will recognise a non-cash contribution and corresponding non cash asset acquisition (Real Estate Inventory). The Town now has a number of fully serviced lots within the KSBP, available for sale or lease.

Proceeds from the sale of Lot 34 has been allocated by the Town to the Spoilbank Marina Project. Any lease or sales proceeds from subdivision lots created other than Lots 34 and 35, are planned to be allocated from Municipal to the Airport Reserve up to an existing commitment of \$40m, to help fund the proposed Airport Redevelopment Capital Works program. Any associated rates revenue generated as a result of sale or lease will remain within normal Municipal operations, as will any interest earned on the investment of any such proceeds.

	14/15 Actuals	15/16 Budget	16/17 Budget	17/18 Budget	18/19 Budget	19/20 Budget	TOTAL
Revenue							
- Rates	240	338	348	359	369	380	2,034
- Lease Revenue	3,684	3,795	3,909	4,026	4,147	4,272	23,833
Expenditure							
- Nil							
Net Result	3,924	4,133	4,257	4,385	4,516	4,652	25,867

#### **AUSCO MODULAR**

The Town is proposing to enter into a lease agreement with Ausco Modular for a 4.5ha parcel of land, Lot 36, within Kingsford Smith Business Park. In accordance with the proposed lease, Ausco Modular will utilise the land for the purposes of non-residential workforce accommodation. Council has endorsed the business plan governing this major land transaction, which encompassed lease revenue and a community contribution.

Due to the uncertainty surrounding the execution of a lease agreement, the Town has not incorporated any potential financial implications arising from this major land transaction. However, it is anticipated that the Town will realise additional rates revenue, lease revenue, and a voluntary community contribution. Any lease revenue resulting from this transaction will be transferred to the Airport Reserve.

#### **BUNNINGS**

In May 2013, the Town entered into a private treaty arrangement with Bunnings Properties Pty Ltd for the sale of part Lot 12 in the Kingsford Smith Business Park at a value of \$2.695m. The transfer of land occurred in May 2015. The sale proceeds and a corresponding transfer to the Airport Reserve have been recognised in the 2014/15 financial year. The sale of the land will cause the land to change from non-rateable to rateable. The Town has received a vacant land valuation, and all rate estimates for outward years are based on this valuation.

There are no new assets or liabilities expected to be realised in association with this major land transaction.

	14/15 Actuals	15/16 Budget	16/17 Budget	17/18 Budget	18/19 Budget	19/20 Budget	TOTAL
Revenue							
- Rates	0	6	6	6	7	7	32
- Sale Proceeds	2,695						2,695
Expenditure							
- Materials and	-10						-10
Contracts (Property							
Settlement Costs)							
Net Result	2,685	6	6	6	7	7	2,717

#### 18. TRADING UNDERTAKINGS AND MAJOR TRADING UNDERTAKINGS

It is not anticipated any trading undertakings or major trading undertakings will occur in 2015/16.

# 2015/16 Budget

**Chart of Account** 

ount Type	DRAFT 2015/16 Bud
ount Number & Description	
General Purpose Funding	\$20,221
Finance & Borrowing Conital Europediture	\$20,221,
Capital Expenditure	\$6,626
304401 Transfer - To Reserves : Asset Management - Finance & Borrowing	\$1,050
304402 Transfer - To Reserves : Strategic - Finance & Borrowing 304403 Transfer - To Reserves : Plant - Finance & Borrowing	\$906
304405 T/F TO RESERVES - WASTE	\$1,248 \$2,917
304405 Transfer - To Reserves : Staff Housing - Finance & Borrowing	\$2,917
	\$30
304408 Transfer - To Reserves: Community Facilities - Finance & Borrowing	· · · · · · · · · · · · · · · · · · ·
Capital Income	\$21,365
304300 Transfer - From Reserves: Unspent Grants & Contributions - Finance & Borrowing	\$1,232
304302 Transfer - From Reserves : Asset Management - Finance & Borrowing	\$166
304303 Transfer - From Reserves : Unfinished Works & Committed Works - Finance & Borrowing	\$2,281
304304 Transfer - From Reserves : BHP - Finance & Borrowing	\$481
304306 Transfer - From Reserves: Spoilbank - Finance & Borrowing	\$2,000
304308 T/F FROM RESERVES - AIRPORT	\$8,415
304309 T/F FROM RESERVES - DEVELOPER CONTRIBUTIONS PUBLIC OPEN SPACE	\$1,216
304310 Transfer - From Reserves: Staff Housing - Finance & Borrowing	\$250
304320 NEW LOAN BORROWINGS	\$5,322
Operating Income	\$5,483
304380 Interest Revenue - Interest on Investments - Finance & Borrowing	\$2,100
304399 Internal Transfer - Transfer From Airport: Return On Investment - Finance & Borrowing	\$3,383
General Purpose Income	\$877
Operating Income	\$877
302390 Operating Grants Subsidies & Contributions - Grants Commission - General Purpose Grant	\$560
302391 Operating Grants Subsidies & Contributions - Grants Commission - Formula Local Road Grant	\$317
Rates	\$25,664
Operating Expenditure	\$372
301201 Employee Costs - Salaries - Rates	\$155
301211 Employee Costs - Superannuation - Rates	\$14
301216 Employee Costs - Workers Compensation Insurance - Rates	\$4
301241 Materials and Contracts - Printing Postage & Stationery - Rates	\$12
301259 Materials and Contracts - Valuation & Search Fees - Rates	\$70
301260 Materials and Contracts - Collection Fees - Rates	\$61
301276 Other Expenditure - Rates Written Off - Rates	\$5
301278 Other Expenditure - Rates Incentive Prize - Rates	\$7
301299 Other Expenditure - Admin Costs Distributed - Rates	\$43
Operating Income	\$26,037
301275 Rates Revenue - Rate Concessions	\$108
301301 Rates Revenue - Rates Levied GRV	\$22,441
301302 Rates Revenue - Rates Levied GRV Minimum	\$1,057
301303 Rates Revenue - Rates Levied UV	\$1,600
301304 Rates Revenue - Rates Levied UV Minimum	\$129
301305 Rates Revenue - Rates Interim Levies	\$500
301306 Fees & Charges: Discretionary - Rates Legal Charges - Rates	\$40
301308 Fees & Charges: Discretionary - Late Payment Penalty - Rates	\$150
301309 Fees & Charges: Discretionary - Installment Interest Charge - Rates	\$130
301310 Fees & Charges: Discretionary - Instalment Admin Fee - Rates	\$75
301315 Fees & Charges: Discretionary - ESL Administration Fee - Rates Revenue	\$11
301322 Fees & Charges: Discretionary - Search Fees - Rates Revenue	\$10
Governance	
Corporate Information	
Operating Expenditure	
407201 Employee Costs - Salaries - Corporate Information	\$1,086
407211 Employee Costs - Superannuation - Corporate Information	\$109
407212 Employee Costs - Superannuation Co Contribution - Corporate Information	\$14
407215 Employee Costs - Fringe Benefits Tax - Corporate Information	\$10
	910
407216 Employee Costs - Workers Compensation Insurance - Corporate Information	\$22

407246 Materials and Contracts - Wings Disscription - Corporate Information 407258 Materials and Contracts - Wings Disscription - Corporate Information 407258 Materials and Contracts - Wings Disscription - Corporate Information 5.407259 Materials and Contracts - Communications & Marketing - Corporate Information 5.407259 Materials and Contracts - Recovery of Plant Operating Costs - Corporate Information 5.407259 Materials and Contracts - Recovery of Plant Operating Costs - Corporate Information 5.51 6072679 Materials and Contracts - Recovery of Plant Operating Costs - Corporate Information 5.52 6072015 Employee Costs - Salaries - Corporate Management 6072015 Employee Costs - Superannuation - Corporate Management 607215 Employee Costs - Superannuation - Corporate Management 60726 Materials and Contracts - Legal Expense - Corporate Management 607276 Materials and Contracts - Legal Expense - Corporate Management 607277 Materials and Contracts - Subscriptions - Corporate Management 607277 Materials and Contracts - Subscriptions - Corporate Management 607277 Materials and Contracts - Subscriptions - Corporate Management 607277 Materials and Contracts - Subscriptions - Corporate Management 607277 Materials and Contracts - Subscriptions - Corporate Management 607277 Materials and Contracts - Subscriptions - Corporate Management 607277 Materials and Contracts - Subscriptions - Corporate Management 607277 Materials and Contracts - Subscriptions - Corporate Management 607278 Materials and Contracts - Subscriptions - Corporate Management 607279 Materials and Contracts - Subscriptions - Corporate Management 607279 Materials and Contracts - Superannuation of Contribution - Financial Services 607279 Materials and Contrac	407742 Materials and Contracts - Dectage - Community Information	ć2F (
407249 Materials and Contracts - Brand Strategy - Corporate Information 407264 Materials and Contracts - Brand Strategy - Corporate Information 407264 Materials and Contracts - Brand Strategy - Corporate Information 5.1 407299 Other Expenditure - Admin Costs Distributed - Corporate Information 5.2 407299 Other Expenditure - Admin Costs Distributed - Corporate Information 407299 Other Expenditure - Admin Costs Distributed - Corporate Information 407299 Other Expenditure - Admin Costs Distributed - Corporate Information 407201 Employee Costs - Salaries - Corporate Management 406201 Employee Costs - Superannuation - Corporate Management 406212 Employee Costs - Superannuation - Corporate Management 406216 Employee Costs - Workers Compensation Insurance - Corporate Management 406216 Employee Costs - Workers Compensation Insurance - Corporate Management 406216 Employee Costs - Workers Compensation Insurance - Corporate Management 406216 Employee Costs - Workers Compensation Insurance - Corporate Management 406216 Employee Costs - Workers Compensation Insurance - Corporate Management 406217 Materials and Contracts - Recovery of Plant Operating Costs - Corporate Management 406218 Materials and Contracts - Recovery of Plant Operating Costs - Corporate Management 406220 Other Expenditure - Admin Costs Distributed - Corporate Management 406230 Other Expenditure - Admin Costs Distributed - Corporate Management 406230 Other Expenditure - Admin Costs Distributed - Corporate Management 5.2 5.1 5.2 6.1 6.1 6.1 6.1 6.1 6.1 6.1 6.1 6.1 6.1	407242 Materials and Contracts - Postage - Corporate Information	\$25,0 \$15,0
407258 Materials and Contracts - Brand Strategy - Corporate Information  \$ 1407269 Materials and Contracts - Communications & Marketing - Corporate Information  \$ 1407289 Materials and Contracts - Communications & Marketing - Corporate Information  \$ 1407299 Other Expenditure - Admic Costs Distributed - Corporate Information  \$ 151, Corporate Management  # 140201 Employee Costs - Salaries - Corporate Management  # 140201 Employee Costs - Salaries - Corporate Management  # 140201 Employee Costs - Superanuation - Corporate Management  # 1402012 Employee Costs - Superanuation - Corporate Management  # 1402012 Employee Costs - Superanuation - Corporate Management  # 1402012 Employee Costs - Superanuation - Corporate Management  # 1402013 Employee Costs - Corporate Management  # 1402013 Materials and Contracts - Legal Expense - Corporate Management  # 1402014 Employee Costs - Market Compensation Insurance - Corporate Management  # 1402015 Materials and Contracts - Legal Expense - Corporate Management  # 1402015 Materials and Contracts - Legal Expense - Corporate Management  # 1402020 Materials and Contracts - Subscriptions - Corporate Management  # 1402030 Employee Costs - Subscriptions - Corporate Management  # 1402030 Employee Costs - Subscriptions - Corporate Management  # 1402030 Employee Costs - Subscriptions - Corporate Management  # 1402030 Employee Costs - Subscriptions - Corporate Management  # 1402030 Employee Costs - Subscriptions - Corporate Management  # 1402030 Employee Costs - Subscriptions - Corporate Management  # 1402030 Employee Costs - Subscriptions - Corporate Management  # 1402030 Employee Costs - Subscriptions - Corporate Management  # 1402030 Employee Costs - Subscriptions - Corporate Management  # 1402030 Employee Costs - Subscriptions - Employee Costs - Subscriptions - Subscriptions - Corporate Management  # 1402030 Employee Costs - Subscriptions - Employee Costs - Subscriptions - Subscriptions - Corporate Management  # 1402030 Employee Costs - Subscriptions - Employee Costs - Subscriptions	·····	
407264 Materials and Contracts - Communications & Marketing - Corporate Information 407299 Other Expenditure - Admin Costs Distributed - Corporate Information 51. 6072676 Marketials and Contracts - Recovery of Plant Operating Costs - Corporate Information 51. 6072676 Marketials and Contracts - Recovery of Plant Operating Costs - Corporate Information 51. 6072676 Marketials Septembrus 6072676 Marketials - Corporate Management 6072676 Marketials - Corporate Management 6072677 Marketials - Superamuation - Corporate Management 6072677 Marketials - Legal Expense - Corporate Management 6072677 Marketials - Legal Expense - Corporate Management 6072677 Marketials and Contracts - Legal Expense - Corporate Management 6072677 Marketials and Contracts - Legal Expense - Corporate Management 607277 Marketials and Contracts - Recovery of Plant Operating Costs - Corporate Management 607277 Marketials and Contracts - Recovery of Plant Operating Costs - Corporate Management 607277 Marketials and Contracts - Recovery of Plant Operating Costs - Corporate Management 607277 Marketials and Contracts - Subscriptions - Corporate Management 607277 Marketials and Contracts - Subscriptions - Corporate Management 60727 Marketials and Contracts - Subscriptions - Corporate Management 60727 Marketials and Contracts - Subscriptions - Corporate Management 60727 Marketials and Contracts - Subscriptions - Corporate Management 60727 Marketials - Ma		\$3,5
407299 Ohter Expenditure - Admin Costs Distributed - Corporate Information 51.  A07290 Other Expenditure - Admin Costs Distributed - Corporate Information 51.  A07290 Other Expenditure - Admin Costs Distributed - Corporate Information 51.  A07291 Employee Costs - Salaries - Corporate Management 51.  A07291 Employee Costs - Superannuation - Corporate Management 52.  A07291 Employee Costs - Superannuation - Corporate Management 63.  A07291 Employee Costs - Superannuation - Corporate Management 64.  A07291 Employee Costs - Workers Compensation Insurance - Corporate Management 64.  A07291 Employee Costs - Workers Compensation Insurance - Corporate Management 74.  A07291 Employee Costs - Workers Compensation Insurance - Corporate Management 74.  A07291 Employee Costs - Workers Compensation Insurance - Corporate Management 74.  A07292 Employee Costs - Subrist Superannuation - Corporate Management 74.  A07292 Employee Costs - Subiness Meetings & Travel - Corporate Management 74.  A07292 Employee Costs - Subiness Meetings & Travel - Corporate Management 74.  A07292 Employee Costs - Subiness Meetings & Travel - Corporate Management 74.  A07292 Employee Costs - Subiness Meetings & Travel - Corporate Management 74.  A07292 Employee Costs - Subjects - Financial Services 75.  A072921 Employee Costs - Subjects - Financial Services 75.  A072921 Employee Costs - Subjects - Financial Services 75.  A072921 Employee Costs - Subjects - Financial Services 75.  A072922 Employee Costs - Subjects - Financial Services 75.  A072922 Employee Costs - Financial Services 75.  A072923 Employee Costs - Financial Services 75.  A072923 Employee Costs - Financial Services 75.  A072923 Employee Costs - Financi		\$20,0
A07299 Other Expenditure - Admin Costs Distributed - Corporate Information ocroprate Management  Operating Expenditure  406201 Employee Costs - Sularies - Corporate Management  406212 Employee Costs - Superannuation - Corporate Management  406212 Employee Costs - Superannuation - Corporate Management  406212 Employee Costs - Superannuation Co Contribution - Corporate Management  406215 Employee Costs - Workers Compensation Insurance - Corporate Management  406216 Employee Costs - Workers Compensation Insurance - Corporate Management  406226 Materials and Contracts - Legal Expense - Corporate Management  406227 Materials and Contracts - Recovery of Plant Operating Costs - Corporate Management  406229 Materials and Contracts - Recovery of Plant Operating Costs - Corporate Management  406229 Materials and Contracts - Recovery of Plant Operating Costs - Corporate Management  406229 Other Expenditure - Admin Costs Distributed - Corporate Management  406229 Other Expenditure - Admin Costs Distributed - Corporate Management  406220 Employee Costs - Sularies - Financial Services  50	- · · · · · · · · · · · · · · · · · · ·	\$295,0
Corporate Management  Operating Expenditure  406201 Employee Costs - Salaries - Corporate Management  406201 Employee Costs - Superannuation - Corporate Management  406212 Employee Costs - Superannuation - Corporate Management  406212 Employee Costs - Superannuation - Corporate Management  406212 Employee Costs - Fringe Bernfits Tax - Corporate Management  406218 Employee Costs - Workers Compensation Insurance - Corporate Management  406218 Materials and Contracts - Legal Expense - Corporate Management  406220 Materials and Contracts - Management Support - Corporate Management  406220 Materials and Contracts - Superannuation - Corporate Management  406220 Materials and Contracts - Superannuation - Corporate Management  406220 Employee Costs - Subiness Meetings & Travel - Corporate Management  406220 Employee Costs - Subiness Meetings & Travel - Corporate Management  406220 Employee Costs - Subiness Meetings & Travel - Corporate Management  406220 Employee Costs - Subries - Financial Services  402212 Employee Costs - Subries - Financial Services  402212 Employee Costs - Superannuation - Financial Services  402212 Employee Costs - Superannuation - Contribution - Financial Services  402212 Employee Costs - Superannuation - Contribution - Financial Services  402212 Employee Costs - Officers Liability Insurance - Financial Services  402212 Employee Costs - Officers Liability Insurance - Financial Services  402223 Materials - Marchael - Sank Charges - Financial Services  402225 Materials and Contracts - Staff Function - Financial Services  402225 Materials and Contracts - Staff Function - Financial Services  402225 Materials and Contracts - Staff Function - Financial Services  402225 Materials and Contracts - Sank Amagement Costs - Financial Services  402226 Materials and Contracts - Sank Amagement Support - Financial Services  402226 Materials and Contracts - Sank Amagement Support - Financial Services  402227 Materials and Contracts - Sank Amagement Support - Financial Services  402228 Materials and Contracts - Rec	· · · · · · · · · · · · · · · · · · · ·	\$80,0
Operating Expenditure  406211 Employee Costs - Subries - Corporate Management  5.5.1.  406212 Employee Costs - Subries - Corporate Management  5.5.1.  406212 Employee Costs - Superannuation - Corporate Management  606215 Employee Costs - Finge Benefits Tax - Corporate Management  606216 Employee Costs - Workers Compensation Insurance - Corporate Management  606216 Employee Costs - Workers Compensation Insurance - Corporate Management  606216 Marterials and Contracts - Legal Expense - Corporate Management  606226 Materials and Contracts - Legal Expense - Corporate Management  606270 Materials and Contracts - Subscriptions - Corporate Management  606270 Materials and Contracts - Recovery of Plant Operating Costs - Corporate Management  606280 Planterials and Contracts - Subscriptions - Corporate Management  606280 Planterials and Contracts - Subscriptions - Corporate Management  606290 Other Expenditure - Admin Costs Distributed - Corporate Management  606280 Planterials and Contracts - Subscriptions - Corporate Management  606280 Planterials - Financial Services  607  607  607  607  607  607  607  60		\$1,736,5
406211 Employee Costs - Salaries - Corporate Management 406211 Employee Costs - Superannuation - Corporate Management 406211 Employee Costs - Firinge Benefits Tax - Corporate Management 406215 Employee Costs - Fringe Benefits Tax - Corporate Management 406216 Indeproyee Costs - Fringe Benefits Tax - Corporate Management 406216 Materials and Contracts - Legal Expense - Corporate Management 406216 Materials and Contracts - Management Support - Corporate Management 4062070 Materials and Contracts - Management Support - Corporate Management 4062070 Materials and Contracts - Recovery of Plant Operating Costs - Corporate Management 406229 Employee Costs - Business Meetings & Travel - Corporate Management 406229 Other Expenditure - Admin Costs Distributed - Corporate Management 406290 Other Expenditure - Admin Costs Distributed - Corporate Management 406290 Other Expenditure - Admin Costs Distributed - Corporate Management 406290 Other Expenditure - Admin Costs Distributed - Corporate Management 406290 Other Expenditure - Admin Costs Distributed - Corporate Management 406290 Other Expenditure - Admin Costs Distributed - Corporate Management 406291 Distributed - Corporate Management 52. 62. 62. 62. 62. 62. 62. 62. 62. 62. 6	· · · · · ·	
406211 Employee Costs - Superannuation - Corporate Management 406215 Employee Costs - Superannuation Co Contribution - Corporate Management 406215 Employee Costs - Workers Compensation Insurance - Corporate Management 406216 Employee Costs - Workers Compensation Insurance - Corporate Management 406261 Marterials and Contracts - Management Support - Corporate Management 406262 Materials and Contracts - Management Support - Corporate Management 406270 Materials and Contracts - Management Support - Corporate Management 406270 Materials and Contracts - Subscriptions - Corporate Management 406280 Employee Costs - Business Meetings & Travel - Corporate Management 406280 Employee Costs - Business Meetings & Travel - Corporate Management 406280 Employee Costs - Business Meetings & Travel - Corporate Management 406280 Employee Costs - Subscriptions - Corporate Management 406280 Employee Costs - Salaries - Financial Services 51, 402201 Employee Costs - Superannuation - Financial Services 402201 Employee Costs - Superannuation - Financial Services 402212 Employee Costs - Superannuation - Financial Services 402215 Employee Costs - Workers Compensation Insurance - Financial Services 402216 Employee Costs - Officers Liability Insurance - Financial Services 4022217 Employee Costs - Officers Liability Insurance - Financial Services 402230 Materials and Contracts - Staff Functions - Financial Services 402238 Other Expenditure - Bank Charges - Financial Services 402258 Materials and Contracts - Staff Functions - Financial Services 402259 Materials and Contracts - Staff Functions - Financial Services 402259 Materials and Contracts - Staff Functions - Financial Services 402250 Materials and Contracts - Audit Fees - Financial Services 402250 Depreciation on Assets - Financial Services 402250 Depreciation on Assets - Financial Services 402250 Materials and Contracts - Audit Fees - Financial Services 402250 The Expenditure - Debtor Write Off - Financial Services 402250 Depreciation on Assets - Financial Services 402250 Depreciation o	Operating Expenditure	
406212 Employee Costs - Superannuation Co Contribution - Corporate Management 406216 Employee Costs - Fringe Benefits Tax - Corporate Management 406216 Employee Costs - Workers Compensation Insurance - Corporate Management 406216 Employee Costs - Workers Compensation Insurance - Corporate Management 406261 Materials and Contracts - Management Support - Corporate Management 4062620 Materials and Contracts - Management Support - Corporate Management 4062620 Employee Costs - Business Meetings & Travel - Corporate Management 406260 Employee Costs - Business Meetings & Travel - Corporate Management 406260 Employee Costs - Business Meetings & Travel - Corporate Management 406260 Employee Costs - Business Meetings & Travel - Corporate Management 406260 Employee Costs - Suberian Costs Distributed - Corporate Management 52. 406271 Employee Costs - Superanuation - Financial Services 53. 402211 Employee Costs - Superanuation - Financial Services 402212 Employee Costs - Superanuation - Financial Services 402212 Employee Costs - Superanuation - Contribution - Financial Services 402213 Employee Costs - Ordinose Contribution - Financial Services 402214 Employee Costs - Ordinose Contribution - Financial Services 402215 Employee Costs - Ordinose Superanuation Revices 402216 Employee Costs - Ordinose Superanuation Revices 402217 Employee Costs - Ordinose Superanuation Revices 402237 Utilities - Water Corporation Charges - Financial Services 402239 Utilities - Water Corporation Charges - Financial Services 402250 Meterials and Contracts - Staff Functions - Financial Services 402250 Meterials and Contracts - Staff Functions - Financial Services 402250 Meterials and Contracts - Staff Functions - Financial Services 402250 Meterials and Contracts - Recovery of Plant Operating Co	406201 Employee Costs - Salaries - Corporate Management	\$1,959,0
406215 Employee Costs - Workers Compensation Insurance - Corporate Management 406216 Materials and Contracts - Legal Expense - Corporate Management 406267 Materials and Contracts - Legal Expense - Corporate Management 406270 Materials and Contracts - Legal Expense - Corporate Management 406270 Materials and Contracts - Recovery of Plant Operating Costs - Corporate Management 406290 Other Expenditure - Admin Costs Distributed - Corporate Management 406290 Other Expenditure - Admin Costs Distributed - Corporate Management 406290 Other Expenditure - Admin Costs Distributed - Corporate Management 406290 Other Expenditure - Admin Costs Distributed - Corporate Management 406290 Other Expenditure - Standard Services 50 Operating Expenditure 402201 Employee Costs - Salaries - Financial Services 402201 Employee Costs - Superannuation - Financial Services 402212 Employee Costs - Superannuation - Financial Services 402212 Employee Costs - Superannuation - Financial Services 402212 Employee Costs - Workers Compensation Insurance - Financial Services 402217 Employee Costs - Officers Liability Insurance - Financial Services 402227 Employee Costs - Officers Liability Insurance - Financial Services 402228 Other Expenditure - Bank Charges - Financial Services 402228 Other Expenditure - Bank Charges - Financial Services 402225 Materials and Contracts - Staff Functions - Financial Services 402257 Materials and Contracts - Staff Functions - Financial Services 402258 Materials and Contracts - Collection Fees - Financial Services 402258 Materials and Contracts - Collection Fees - Financial Services 402259 Other Expenditure - Other Minor Sundry - Financial Services 402259 Other Expenditure - Other Minor Sundry - Financial Services 402259 Other Expenditure - Other Minor Sundry - Financial Services 402259 Other Expenditure - Other Minor Sundry - Financial Services 402259 Other Expenditure - Other Minor Sundry - Financial Services 402259 Other Expenditure - Other Minor Sundry - Financial Services 402259 Other Expenditure - Other Minor S	406211 Employee Costs - Superannuation - Corporate Management	\$211,5
406216 Employee Costs - Workers Compensation Insurance - Corporate Management 406267 Materials and Contracts - Legal Expense - Corporate Management 406267 Materials and Contracts - Recovery of Plant Operating Costs - Corporate Management 406270 Materials and Contracts - Subscriptions - Corporate Management 406290 Charlerials and Contracts - Subscriptions - Corporate Management 406290 Charlerials and Contracts - Subscriptions - Corporate Management 406290 Charlerials and Contracts - Subscriptions - Corporate Management 406290 Charlerials - Business Meetings & Travel - Corporate Management 406290 Charlerials - Business Meetings & Travel - Corporate Management 406290 Charlerials - Subscriptions - Financial Services 402211 Employee Costs - Superannuation - Financial Services 402211 Employee Costs - Superannuation - Contribution - Financial Services 402215 Employee Costs - Workers Compensation Insurance - Financial Services 402215 Employee Costs - Workers Compensation Insurance - Financial Services 402217 Multitles - Water Corporation Charges - Financial Services 402223 Materials and Contracts - Staff Functions - Financial Services 402230 Materials and Contracts - Staff Functions - Financial Services 402250 Materials and Contracts - Collection Fees - Financial Services 402250 Materials and Contracts - Collection Fees - Financial Services 402250 Materials and Contracts - Recovery of Plant Operating Costs - Financial Services 402250 Materials and Contracts - Recovery of Plant Operating Costs - Financial Services 402250 Materials and Contracts - Recovery of Plant Operating Costs - Financial Services 402290 Ober Expenditure - Other Minagement Subscription - Financial Services 402290 Ober Expenditure - Debtor Write Off - Financial Services 402290 Ober Expenditure - Debtor Write Off - Financial Services 402290 Ober Expenditure - Debtor Write Off - Fin	406212 Employee Costs - Superannuation Co Contribution - Corporate Management	\$9,3
406261 Materials and Contracts - Legal Expense - Corporate Management 406270 Materials and Contracts - Management Support - Corporate Management 406270 Materials and Contracts - Recovery of Plant Operating Costs - Corporate Management 406297 Materials and Contracts - Subscriptions - Corporate Management 406290 Other Expenditure - Admin Costs Distributed - Corporate Management 406299 Other Expenditure - Admin Costs Distributed - Corporate Management 522, dinandal Services 532, dinandal Services 5402201 Employee Costs - Salaries - Financial Services 550201 Employee Costs - Superannuation - Financial Services 550201 Employee Costs - Superannuation - Financial Services 550201 Employee Costs - Superannuation Co Contribution - Financial Services 550201 Employee Costs - Superannuation Co Contribution - Financial Services 550201 Employee Costs - Fringe Benefits Tax - Financial Services 560201 Employee Costs - Officers Liability Insurance - Financial Services 570201 Employee Costs - Officers Liability Insurance - Financial Services 570201 Employee Costs - Officers Liability Insurance - Financial Services 570201 Employee Costs - Officers Liability Insurance - Financial Services 570201 Employee Costs - Officers Liability Insurance - Financial Services 570201 Employee Costs - Officers Liability Insurance - Financial Services 570201 Employee Costs - Officers Liability Insurance - Financial Services 570201 Employee Costs - Officers Liability Insurance - Financial Services 570201 Employee Costs - Other Minor Sundy - Financial Services 570202 Employee Costs - Other Minor Morty - Financial Services 570202 Employee Costs - Other Minor Sundy - Financial Services 570202 Employee Costs - Collection Fees - Financial Services 570202 Employee Costs - Audit Fees - Financial Services 570202 Employee Costs - Management Costs - Financial Services 570202 Employee Costs - Superannuation - Contribution - Property and Asset Strategy 570203 Employee Costs - Superannuation - Property and Asset Strategy 570203 Employee Costs - Superannuation - P	406215 Employee Costs - Fringe Benefits Tax - Corporate Management	\$14,3
406262 Materials and Contracts - Management Support - Corporate Management 406270 Materials and Contracts - Recovery of Plant Operating Costs - Corporate Management 406280 Employee Costs - Business Meetings & Travel - Corporate Management 406280 Employee Costs - Business Meetings & Travel - Corporate Management 406290 Other Expenditure - Admin Costs Distributed - Corporate Management 500 Poerating Expenditure - Admin Costs Distributed - Corporate Management 406290 Other Expenditure - 402201 Employee Costs - Salaries - Financial Services 500 Poerating Expenditure 402201 Employee Costs - Superannuation - Financial Services 402211 Employee Costs - Superannuation Co Contribution - Financial Services 4022121 Employee Costs - Superannuation Co Contribution - Financial Services 4022121 Employee Costs - Superannuation Co Contribution - Financial Services 402212 Employee Costs - Officers Liability Insurance - Financial Services 402217 Utilities - Water Corporation Charges - Financial Services 402237 Utilities - Water Corporation Charges - Financial Services 402233 Materials and Contracts - Staff Functions - Financial Services 402253 Materials and Contracts - Staff Functions - Financial Services 402254 Other Expenditure - Other Minor Sundry - Financial Services 402256 Materials and Contracts - Collection Fees - Financial Services 402256 Materials and Contracts - Collection Fees - Financial Services 402256 Materials and Contracts - Audit Fees - Financial Services 402256 Materials and Contracts - Audit Fees - Financial Services 402256 Materials and Contracts - Audit Fees - Financial Services 402256 Materials and Contracts - Record Management Support - Financial Services 402250 Depreciation on Assets - Financial Services 40	406216 Employee Costs - Workers Compensation Insurance - Corporate Management	\$26,4
406276 Materials and Contracts - Subscriptions - Corporate Management 406280 Employee Costs - Business Meetings & Travel - Corporate Management 406280 Pher Expenditure - Admin Costs Distributed - Corporate Management 406280 Pher Expenditure - Admin Costs Distributed - Corporate Management 52.  Inancial Services 53.  Operating Expenditure 54.  402201 Employee Costs - Subarianuation - Financial Services 55.  402211 Employee Costs - Superannuation - Financial Services 55.  402212 Employee Costs - Superannuation Co Contribution - Financial Services 56.  402212 Employee Costs - Superannuation Co Contribution - Financial Services 57.  402212 Employee Costs - Fringe Benefits Tax - Financial Services 58.  402216 Employee Costs - Fringe Benefits Tax - Financial Services 59.  402217 Employee Costs - Fringe Benefits Tax - Financial Services 69.  402217 Employee Costs - Officers Liability Insurance - Financial Services 69.  4022248 Other Expenditure - Bank Charges - Financial Services 69.  402225 Materials and Contracts - Staff Functions - Financial Services 69.  402225 Materials and Contracts - Staff Functions - Financial Services 69.  402225 Materials and Contracts - Financial Services 69.  402225 Materials and Contracts - Financial Services 69.  402226 Materials and Contracts - Financial Services 69.  402226 Materials and Contracts - Recovery of Plant Operating Costs - Financial Services 69.  402229 Materials and Contracts - Recovery of Plant Operating Costs - Financial Services 69.  402229 Other Expenditure - Admin Costs Distributed - Financial Services 69.  402229 Other Expenditure - Admin Costs Distributed - Financial Services 69.  402229 Other Expenditure - Admin Costs Distributed - Financial Services 69.  402230 Depreciation on Assets - Financial Services 69.  402230 Employee Costs - Superannuation - Property and Asset Strategy 69.  402311 Employee Costs - Superannuation - Property and Asset Strategy 69.  402321 Employee Costs - Superannuation - Property and Asset Strategy 69.  402321 Employee Costs - Superannuatio	406261 Materials and Contracts - Legal Expense - Corporate Management	\$100,0
406276 Materials and Contracts - Subscriptions - Corporate Management 406280 Employee Costs - Business Meetings & Travel - Corporate Management 406280 Pher Expenditure - Admin Costs Distributed - Corporate Management 406280 Pher Expenditure - Admin Costs Distributed - Corporate Management 52.  Inancial Services 53.  Operating Expenditure 54.  402201 Employee Costs - Subarianuation - Financial Services 55.  402211 Employee Costs - Superannuation - Financial Services 55.  402212 Employee Costs - Superannuation Co Contribution - Financial Services 56.  402212 Employee Costs - Superannuation Co Contribution - Financial Services 57.  402212 Employee Costs - Fringe Benefits Tax - Financial Services 58.  402216 Employee Costs - Fringe Benefits Tax - Financial Services 59.  402217 Employee Costs - Fringe Benefits Tax - Financial Services 69.  402217 Employee Costs - Officers Liability Insurance - Financial Services 69.  4022248 Other Expenditure - Bank Charges - Financial Services 69.  402225 Materials and Contracts - Staff Functions - Financial Services 69.  402225 Materials and Contracts - Staff Functions - Financial Services 69.  402225 Materials and Contracts - Financial Services 69.  402225 Materials and Contracts - Financial Services 69.  402226 Materials and Contracts - Financial Services 69.  402226 Materials and Contracts - Recovery of Plant Operating Costs - Financial Services 69.  402229 Materials and Contracts - Recovery of Plant Operating Costs - Financial Services 69.  402229 Other Expenditure - Admin Costs Distributed - Financial Services 69.  402229 Other Expenditure - Admin Costs Distributed - Financial Services 69.  402229 Other Expenditure - Admin Costs Distributed - Financial Services 69.  402230 Depreciation on Assets - Financial Services 69.  402230 Employee Costs - Superannuation - Property and Asset Strategy 69.  402311 Employee Costs - Superannuation - Property and Asset Strategy 69.  402321 Employee Costs - Superannuation - Property and Asset Strategy 69.  402321 Employee Costs - Superannuatio	406262 Materials and Contracts - Management Support - Corporate Management	\$34,0
406275 Materials and Contracts - Subscriptions - Corporate Management 406290 Chiployee Costs - Business Meetings & Travel - Corporate Management 406290 Other Expenditure - Admin Costs Distributed - Corporate Management 52.  Coperating Expenditure - Admin Costs Distributed - Corporate Management 402201 Employee Costs - Salaries - Financial Services 52.  Coperating Expenditure - Admin Cost Subscription - Financial Services 53.  Coperating Expenditure - Superanuation Contribution - Financial Services 54.  Coperating Expenditure - Superanuation Contribution - Financial Services 65.  Coperating Expenditure - Superanuation Contribution - Financial Services 66.  Coperating Expenditure - Superanuation Contribution - Financial Services 67.  Coperating Expenditure - Superanuation Survance - Financial Services 67.  Coperating Expenditure - Superanuation Survance - Financial Services 67.  Coperating Expenditure - Bank Charges - Financial Services 67.  Coperating Expenditure - Bank Charges - Financial Services 67.  Coperating Coperation Contracts - Staff Functions - Financial Services 67.  Coperating Expenditure - Other Minor Sundry - Financial Services 67.  Coperating Expenditure - Other Minor Sundry - Financial Services 67.  Coperating Expenditure - Other Minor Sundry - Financial Services 67.  Coperating Expenditure - Other Minor Sundry - Financial Services 67.  Coperating Expenditure - Other Minor Sundry - Financial Services 67.  Coperating Expenditure - Other Minor Sundry - Financial Services 67.  Coperating Expenditure - Other Minor Sundry - Financial Services 78.  Coperating Expenditure - Debtor Write Off - Financial Services 79.  Coperating Expenditure - Debtor Write Off - Financial Services 79.  Coperating Expenditure - Debtor Write Off - Financial Services 79.  Coperating Honore 79.  Coper		\$130,0
406280 Employee Costs - Business Meetings & Travel - Corporate Management 406299 Other Expenditure - Admin Costs Distributed - Corporate Management 50 Operating Expenditure 402011 Employee Costs - Salaries - Financial Services 51, 402211 Employee Costs - Superannuation - Financial Services 52, 402212 Employee Costs - Superannuation Co Contribution - Financial Services 53, 402212 Employee Costs - Superannuation Co Contribution - Financial Services 54, 402215 Employee Costs - Superannuation Co Contribution - Financial Services 55, 402215 Employee Costs - Superannuation Financial Services 56, 402215 Employee Costs - Vorkers Compensation Insurance - Financial Services 57, 402217 Employee Costs - Officers Liability Insurance - Financial Services 58, 402217 Employee Costs - Officers Liability Insurance - Financial Services 59, 402217 Employee Costs - Officers Liability Insurance - Financial Services 50, 402217 Employee Costs - Officers Liability Insurance - Financial Services 50, 402218 Utilities - Water Corporation Charges - Financial Services 50, 402225 Other Expenditure - Bank Charges - Financial Services 50, 402225 Other Expenditure - Other Minor Sundry - Financial Services 50, 402225 Materials and Contracts - Asset Management Costs - Financial Services 50, 402226 Materials and Contracts - Asset Management Support - Financial Services 50, 402229 Other Expenditure - Debtor Write Off - Financial Services 50, 402229 Other Expenditure - Debtor Write Off - Financial Services 50, 402229 Other Expenditure - Debtor Write Off - Financial Services 51, 40220 Financial Services 52, 52, 52, 52, 52, 52, 52, 52, 52, 52,	· · · · · · · · · · · · · · · · · · ·	\$25,0
402201 Employee Costs - Superannuation - Contributed - Corporate Management  indicated Services  Operating Expenditure  402201 Employee Costs - Superannuation - Financial Services  402211 Employee Costs - Superannuation - Financial Services  402212 Employee Costs - Superannuation - Financial Services  402215 Employee Costs - Fringe Benefits Tax - Financial Services  402215 Employee Costs - Fringe Benefits Tax - Financial Services  402215 Employee Costs - Fringe Benefits Tax - Financial Services  402217 Employee Costs - Workers Compensation Insurance - Financial Services  402217 Employee Costs - Officers Liability Insurance - Financial Services  402237 Utilities - Water Corporation Charges - Financial Services  402237 Utilities - Water Corporation Charges - Financial Services  402238 Materials and Contracts - Staff Functions - Financial Services  402253 Materials and Contracts - Staff Functions - Financial Services  402254 Other Expenditure - Other Minor Sundry - Financial Services  402255 Materials and Contracts - Collection Fees - Financial Services  402256 Materials and Contracts - Asset Management Cusport - Financial Services  402256 Materials and Contracts - Asset Management Cost - Financial Services  402256 Materials and Contracts - Augit Fees - Financial Services  402256 Materials and Contracts - Augit Fees - Financial Services  402267 Materials and Contracts - Walpe Subscription - Financial Services  402290 Depreciation on Assets - Financial Services  51.402395 Other Expenditure - Admin Cost Distributed - Financial Services  402290 Depreciation on Assets - Financial Services  52.402395 Other Expenditure - Admin Cost Distributed - Financial Services  53.402395 Other Expenditure - Admin Cost Distribu		\$80,0
Signatia Services  Operating Expenditure  4 02201 Employee Costs - Salaries - Financial Services  \$1,1, 402211 Employee Costs - Superannuation - Financial Services  \$2, 402212 Employee Costs - Superannuation Co Contribution - Financial Services  \$3, 402215 Employee Costs - Superannuation Co Contribution - Financial Services  \$402216 Employee Costs - Fringe Benefits Tax - Financial Services  \$402216 Employee Costs - Fringe Benefits Tax - Financial Services  \$402217 Employee Costs - Workers Compensation Insurance - Financial Services  \$402217 Employee Costs - Officers Liability Insurance - Financial Services  \$402217 Employee Costs - Workers Compensation Services  \$402218 Utilities - Water Corporation Charges - Financial Services  \$402225 Utilities - Water Corporation Charges - Financial Services  \$402225 Materials and Contracts - Staff Functions - Financial Services  \$402225 Materials and Contracts - Staff Functions - Financial Services  \$402225 Materials and Contracts - Collection Fees - Financial Services  \$402225 Materials and Contracts - Audit Fees - Financial Services  \$402225 Materials and Contracts - Audit Fees - Financial Services  \$402226 Materials and Contracts - Audit Fees - Financial Services  \$402226 Materials and Contracts - Audit Fees - Financial Services  \$402226 Materials and Contracts - Audit Fees - Financial Services  \$402229 Depreciation on Assets - Financial Services  \$402290 Depreciation on Assets - Financial Services  \$402290 Other Expenditure - Debtor Write Off - Financial Services  \$402290 Other Expenditure - Debtor Write Off - Financial Services  \$402290 Other Expenditure - Debtor Write Off - Financial Services  \$402290 Other Expenditure - Admin Costs Distributed - Financial Services  \$402290 Utility - Write Off - Financial Services  \$402290 Other Expenditure - Admin Costs Distributed - Financial Services  \$402290 Other Expenditure - Admin Costs Distributed - Financial Services  \$500000000000000000000000000000000000	· · · · · · · · · · · · · · · · · · ·	\$2,589,0
Operating Expenditure  402201 Employee Costs - Superannuation - Financial Services  51, 402212 Employee Costs - Superannuation - Financial Services  52, 402212 Employee Costs - Superannuation Co Contribution - Financial Services  402215 Employee Costs - Superannuation Co Contribution - Financial Services  402216 Employee Costs - Workers Compensation Insurance - Financial Services  402217 Employee Costs - Officers Liability Insurance - Financial Services  402217 Employee Costs - Officers Liability Insurance - Financial Services  402218 Other Expenditure - Bank Charges - Financial Services  402248 Other Expenditure - Bank Charges - Financial Services  402248 Other Expenditure - Bank Charges - Financial Services  402253 Materials and Contracts - Staff Functions - Financial Services  402254 Materials and Contracts - Staff Functions - Financial Services  402255 Materials and Contracts - Collection Fees - Financial Services  402256 Materials and Contracts - Collection Fees - Financial Services  402257 Materials and Contracts - Audit Fees - Financial Services  402258 Materials and Contracts - Audit Fees - Financial Services  402259 Materials and Contracts - Audit Fees - Financial Services  402259 Materials and Contracts - Necovery of Plant Operating Costs - Financial Services  402290 Depreciation on Assets - Financial Services  402290 Depreciation on Assets - Financial Services  402290 Oper Expenditure - Debtor Write Off - Financial Services  402290 Other Expenditure - Debtor Write Off - Financial Services  402290 Other Expenditure - Debtor Write Off - Financial Services  402290 Other Expenditure - Admin Costs Distributed - Financial Services  402290 Unit Employee Costs - Superannuation - Property and Asset Strategy  403212 Employee Costs - Superannuation - Property and Asset Strategy  403212 Employee Costs - Superannuation - Property and Asset Strategy  403213 Materials and Contracts - Asset Management Support Costs - Property and Asset Strategy  403215 Employee Costs - Superannuation - Property and Asset Strategy  4		\$702,
402201 Employee Costs - Salaries - Financial Services 402211 Employee Costs - Superannuation - Financial Services 5, 402212 Employee Costs - Superannuation Co Contribution - Financial Services 402215 Employee Costs - Fringe Benefits Tax - Financial Services 402216 Employee Costs - Officers Liability Insurance - Financial Services 402217 Employee Costs - Officers Liability Insurance - Financial Services 402237 Utilities - Water Corporation Charges - Financial Services 402237 Utilities - Water Corporation Charges - Financial Services 402238 Other Expenditure - Bank Charges - Financial Services 402248 Other Expenditure - Other Minor Sundry - Financial Services 402254 Other Expenditure - Other Minor Sundry - Financial Services 402255 Materials and Contracts - Staff Functions - Financial Services 402256 Materials and Contracts - Collection Fees - Financial Services 402256 Materials and Contracts - Financial Management Support - Financial Services 402256 Materials and Contracts - Asset Management Costs - Financial Services 402262 Materials and Contracts - Audit Fees - Financial Services 402263 Materials and Contracts - Audit Fees - Financial Services 402269 Materials and Contracts - Audit Fees - Financial Services 402269 Materials and Contracts - Recovery of Plant Operating Costs - Financial Services 402290 Depreciation on Assets - Financial Services 402290 Depreciation on Assets - Financial Services 402290 Other Expenditure - Debtor Write Off - Financial Services 402290 Other Expenditure - Admin Costs Distributed - Financial Services 402211 Employee Costs - Superannuation - Property and Asset Strategy 403212 Employee Costs - Superannuation - Property and Asset Strategy 403213 Materials and Contracts - Asset Management Support Costs - Property and Asset Strategy 403215 Employee Costs - Superannuation - Property and Asset Strategy 403216 Employee Costs - Superannuation - Property and Asset Strategy 403216 Employee Costs - Superannuation - Property and Asset Strategy 403216 Employee Costs - Winders Compensation - Prope		\$702,3
402211 Employee Costs - Superannuation - Financial Services 402212 Employee Costs - Superannuation - Financial Services 402215 Employee Costs - Superannuation Co Contribution - Financial Services 402216 Employee Costs - Workers Compensation Insurance - Financial Services 402217 Employee Costs - Workers Compensation Insurance - Financial Services 402217 Employee Costs - Officers Liability Insurance - Financial Services 402228 Other Expenditure - Bank Charges - Financial Services 402248 Other Expenditure - Bank Charges - Financial Services 402253 Materials and Contracts - Staff Functions - Financial Services 402254 Other Expenditure - Other Minor Sundry - Financial Services 402255 Materials and Contracts - Collection Fees - Financial Services 402256 Materials and Contracts - Collection Fees - Financial Services 402257 Materials and Contracts - Asset Management Support - Financial Services 402258 Materials and Contracts - Audit Fees - Financial Services 402258 Materials and Contracts - Audit Fees - Financial Services 402269 Materials and Contracts - Walga Subscription - Financial Services 402269 Materials and Contracts - Walga Subscription - Financial Services 402290 Open Expenditure - Debtor Write Off - Financial Services 402290 Other Expenditure - Debtor Write Off - Financial Services 402290 Other Expenditure - Debtor Write Off - Financial Services 402290 Other Expenditure - Admin Costs Distributed - Financial Services 402291 Employee Costs - Superannuation - Property and Asset Strategy 403211 Employee Costs - Superannuation - Property and Asset Strategy 403212 Employee Costs - Superannuation - Property and Asset Strategy 403216 Employee Costs - Superannuation - Property and Asset Strategy 403216 Employee Costs - Superannuation - Property and Asset Strategy 403216 Employee Costs - Superannuation - Property and Asset Strategy 403216 Employee Costs - Superannuation - Property and Asset Strategy 403216 Employee Costs - Superannuation - Property and Asset Strategy 403216 Employee Costs - Superannuation - Property an		
402212 Employee Costs - Superannuation Co Contribution - Financial Services 402215 Employee Costs - Fringe Benefits Tax - Financial Services 402216 Employee Costs - Workers Compensation Insurance - Financial Services 402217 Employee Costs - Officers Liability Insurance - Financial Services 402237 Utilities - Water Corporation Charges - Financial Services 402237 Utilities - Water Corporation Charges - Financial Services 402248 Other Expenditure - Bank Charges - Financial Services 402253 Materials and Contracts - Staff Functions - Financial Services 402254 Other Expenditure - Other Minor Sundry - Financial Services 402255 Materials and Contracts - Collection Fees - Financial Services 402257 Materials and Contracts - Financial Management Support - Financial Services 402258 Materials and Contracts - Asset Management Costs - Financial Services 402258 Materials and Contracts - Asset Management Costs - Financial Services 402269 Materials and Contracts - Recovery of Plant Operating Costs - Financial Services 402269 Materials and Contracts - Recovery of Plant Operating Costs - Financial Services 402290 Other Expenditure - Debtor Write Off - Financial Services 402290 Other Expenditure - Debtor Write Off - Financial Services 402290 Other Expenditure - Debtor Write Off - Financial Services 51.403201 Employee Costs - Superannuation - Property and Asset Strategy 403211 Employee Costs - Superannuation - Property and Asset Strategy 403212 Employee Costs - Superannuation - Property and Asset Strategy 403212 Employee Costs - Superannuation - Property and Asset Strategy 403216 Employee Costs - Superannuation - Property and Asset Strategy 403216 Employee Costs - Superannuation - Property and Asset Strategy 403216 Employee Costs - Superannuation - Property and Asset Strategy 403216 Employee Costs - Superannuation - Property and Asset Strategy 403216 Employee Costs - Superannuation - Property and Asset Strategy 403216 Employee Costs - Superannuation - Property and Asset Strategy 403216 Employee Costs - Superannuation - Property and	···	\$1,225,8
402215 Employee Costs - Workers Compensation Insurance - Financial Services 402216 Employee Costs - Workers Compensation Insurance - Financial Services 402237 Utilities - Water Corporation Charges - Financial Services 402248 Other Expenditure - Bank Charges - Financial Services 402253 Materials and Contracts - Staff Functions - Financial Services 402254 Other Expenditure - Other Minor Sundry - Financial Services 402256 Materials and Contracts - Collection Fees - Financial Services 402256 Materials and Contracts - Collection Fees - Financial Services 402257 Materials and Contracts - Financial Management Support - Financial Services 402258 Materials and Contracts - Asset Management Support - Financial Services 402257 Materials and Contracts - Asset Management Costs - Financial Services 402256 Materials and Contracts - Asset Management Support - Financial Services 402267 Materials and Contracts - Recovery of Plant Operating Costs - Financial Services 402267 Materials and Contracts - Recovery of Plant Operating Costs - Financial Services 402290 Depreciation on Assets - Financial Services 402290 Depreciation on Assets - Financial Services 402290 Depreciation on Assets - Financial Services 5000 Depreciation on Assets - Financial Services 51.403201 Employee Costs - Salaries - Property and Asset Strategy 52.403211 Employee Costs - Superannuation - Property and Asset Strategy 53.403211 Employee Costs - Superannuation - Property and Asset Strategy 63.403211 Employee Costs - Superannuation - Property and Asset Strategy 63.403216 Employee Costs - Workers Compensation - Property and Asset Strategy 63.50vernance & Records Management 64.60325 Fees & Charges: Regulatory - FOI Application & Fees - Financial Services 65.60vernance & Records Management 64.60325 Fees & Charges: Regulatory - FOI Application & Fees - Financial Services 65.60vernance & Records Management 64.60326 Materials and Contracts - Records Management - Corporate Information 64.60326 Other Expenditure - Admin Costs Distributed - Governance & Records Management		\$119,
402216 Employee Costs - Workers Compensation Insurance - Financial Services 402217 Utilities - Water Corporation Charges - Financial Services 402237 Utilities - Water Corporation Charges - Financial Services 402248 Other Expenditure - Bank Charges - Financial Services 402253 Materials and Contracts - Staff Functions - Financial Services 402254 Other Expenditure - Other Minor Sundry - Financial Services 402254 Other Expenditure - Other Minor Sundry - Financial Services 402256 Materials and Contracts - Staff Functions - Financial Services 402257 Materials and Contracts - Financial Management Support - Financial Services 402258 Materials and Contracts - Asset Management Costs - Financial Services 402262 Materials and Contracts - Asset Management Costs - Financial Services 402262 Materials and Contracts - Recovery of Plant Operating Costs - Financial Services 402269 Materials and Contracts - Walga Subscription - Financial Services 402290 Depreciation on Assets - Financial Services 402290 Depreciation on Assets - Financial Services 402290 Other Expenditure - Debtor Write Off - Financial Services 402299 Other Expenditure - Admin Costs Distributed - Financial Services 402299 Other Expenditure - Admin Costs Distributed - Financial Services 403201 Employee Costs - Salaries - Property and Asset Strategy 403211 Employee Costs - Superannuation - Property and Asset Strategy 403212 Employee Costs - Superannuation - Property and Asset Strategy 403213 Materials and Contracts - Asset Management Support Costs - Property and Asset Strategy 403216 Employee Costs - Workers Compensation - Property and Asset Strategy 403217 Employee Costs - Superannuation - Property and Asset Strategy 403218 Employee Costs - Superannuation - Property and Asset Strategy 403219 Fees & Charges: Regulatory - FOI Application & Fees - Financial Services 402340 Other Revenue - Sundry Receipts - Financial Services 50vernance & Records Management 408215 Employee Costs - Fringe Benefits Tax - Corporate Information 408290 Materials and Contracts - Review of Loc	···	\$25,
402217 Employee Costs - Officers Liability Insurance - Financial Services 402237 Utilities - Water Corporation Charges - Financial Services 402236 Other Expenditure - Bank Charges - Financial Services 402253 Materials and Contracts - Staff Functions - Financial Services 402254 Other Expenditure - Other Minor Sundry - Financial Services 402256 Materials and Contracts - Collection Fees - Financial Services 402257 Materials and Contracts - Collection Fees - Financial Services 402258 Materials and Contracts - Financial Management Support - Financial Services 402258 Materials and Contracts - Audit Fees - Financial Services 402262 Materials and Contracts - Audit Fees - Financial Services 402262 Materials and Contracts - Audit Fees - Financial Services 402269 Materials and Contracts - Audit Fees - Financial Services 402269 Materials and Contracts - Walga Subscription - Financial Services 402269 Materials and Contracts - Walga Subscription - Financial Services 402290 Depreciation on Assets - Financial Services 402290 Other Expenditure - Debtor Write Off - Financial Services 402290 Other Expenditure - Admin Costs Distributed - Financial Services 402291 Employee Costs - Superannuation - Property and Asset Strategy 403211 Employee Costs - Superannuation - Property and Asset Strategy 403212 Employee Costs - Superannuation - Property and Asset Strategy 403213 Materials and Contracts - Asset Management Support Costs - Property and Asset Strategy 403216 Employee Costs - Workers Compensation - Property and Asset Strategy 403216 Employee Costs - Workers Compensation - Property and Asset Strategy 403216 Employee Costs - Workers Compensation - Property and Asset Strategy 403217 Employee Costs - Superannuation - Property and Asset Strategy 403218 Employee Costs - Superannuation - Property and Asset Strategy 403219 Employee Costs - Financial Services 402340 Other Revenue - Sundry Receipts - Financial Services 50vernance & Records Management 408215 Employee Costs - Financial Services 60vernance & Records Management 61 A08299 Other E	. ,	\$14,3
402237 Utilities - Water Corporation Charges - Financial Services 40248 Other Expenditure - Bank Charges - Financial Services 402253 Materials and Contracts - Staff Functions - Financial Services 402254 Other Expenditure - Other Minor Sundry - Financial Services 402256 Materials and Contracts - Collection Fees - Financial Services 402257 Materials and Contracts - Financial Management Support - Financial Services 402258 Materials and Contracts - Audit Fees - Financial Services 402258 Materials and Contracts - Audit Fees - Financial Services 402260 Materials and Contracts - Audit Fees - Financial Services 402267 Materials and Contracts - Recovery of Plant Operating Costs - Financial Services 402269 Materials and Contracts - Walga Subscription - Financial Services 402269 Depreciation on Assets - Financial Services 402290 Other Expenditure - Debtor Write Off - Financial Services 402290 Other Expenditure - Debtor Write Off - Financial Services 402290 Other Expenditure - Admin Costs Distributed - Financial Services 403201 Employee Costs - Salaries - Property and Asset Strategy 403211 Employee Costs - Superannuation - Property and Asset Strategy 403212 Employee Costs - Superannuation - Property and Asset Strategy 403213 Materials and Contracts - Asset Management Support Costs - Property and Asset Strategy 403216 Employee Costs - Workers Compensation - Property and Asset Strategy 403216 Employee Costs - Workers Compensation - Property and Asset Strategy 403216 Employee Costs - Workers Compensation - Property and Asset Strategy 403216 Employee Costs - Workers Compensation - Property and Asset Strategy 403216 Employee Costs - Financial Services 402340 Other Revenue - Sundry Receipts - Financial Services 50vernance & Records Management 408215 Employee Costs - Fringe Benefits Tax - Corporate Information 408216 Materials and Contracts - Review of Local Laws - Corporate Information 408290 Other Expenditure	402216 Employee Costs - Workers Compensation Insurance - Financial Services	\$25,
402248 Other Expenditure - Bank Charges - Financial Services 402253 Materials and Contracts - Staff Functions - Financial Services 402254 Other Expenditure - Other Minor Sundry - Financial Services 402256 Materials and Contracts - Collection Fees - Financial Services 402257 Materials and Contracts - Financial Management Support - Financial Services 402258 Materials and Contracts - Asset Management Costs - Financial Services 402262 Materials and Contracts - Audit Fees - Financial Services 402267 Materials and Contracts - Audit Fees - Financial Services 402269 Materials and Contracts - Recovery of Plant Operating Costs - Financial Services 402290 Depreciation on Assets - Financial Services 402290 Depreciation on Assets - Financial Services 402290 Other Expenditure - Debtor Write Off - Financial Services 402290 Other Expenditure - Debtor Write Off - Financial Services 402290 Other Expenditure - Admin Costs Distributed - Financial Services 402291 Employee Costs - Salaries - Property and Asset Strategy 403201 Employee Costs - Superannuation - Property and Asset Strategy 403212 Employee Costs - Superannuation Co Contribution - Property and Asset Strategy 403213 Materials and Contracts - Asset Management Support Costs - Property and Asset Strategy 403216 Employee Costs - Workers Compensation - Property and Asset Strategy 403216 Employee Costs - Workers Compensation - Property and Asset Strategy  Operating Income 402325 Fees & Charges: Regulatory - FOI Application & Fees - Financial Services 402340 Other Revenue - Sundry Receipts - Financial Services  Operating Expenditure  408215 Employee Costs - Fringe Benefits Tax - Corporate Information 408215 Employee Costs - Fringe Benefits Tax - Corporate Information 408216 Employee Costs - Fringe Benefits Tax - Corporate Information 408216 Employee Costs - Fringe Benefits Tax - Corporate Information	402217 Employee Costs - Officers Liability Insurance - Financial Services	\$10,
402253 Materials and Contracts - Staff Functions - Financial Services 402254 Other Expenditure - Other Minor Sundry - Financial Services 402256 Materials and Contracts - Collection Fees - Financial Services 402257 Materials and Contracts - Financial Management Support - Financial Services 402258 Materials and Contracts - Asset Management Costs - Financial Services 402260 Materials and Contracts - Audit Fees - Financial Services 402267 Materials and Contracts - Audit Fees - Financial Services 402269 Materials and Contracts - Walga Subscription - Financial Services 402290 Depreciation on Assets - Financial Services 402290 Depreciation on Assets - Financial Services 402290 Other Expenditure - Debtor Write Off - Financial Services 402290 Other Expenditure - Debtor Write Off - Financial Services 402290 Other Expenditure - Admin Costs Distributed - Financial Services 402290 Other Expenditure - Admin Costs Distributed - Financial Services 402290 Costs - Superannuation - Property and Asset Strategy 403211 Employee Costs - Superannuation - Property and Asset Strategy 403212 Employee Costs - Superannuation Co Contribution - Property and Asset Strategy 403213 Materials and Contracts - Asset Management Support Costs - Property and Asset Strategy 403216 Employee Costs - Workers Compensation - Property and Asset Strategy 403216 Employee Costs - Workers Compensation - Property and Asset Strategy 403217 Fees & Charges: Regulatory - FOI Application & Fees - Financial Services 402340 Other Revenue - Sundry Receipts - Financial Services 50vernance & Records Management  Operating Expenditure  408215 Employee Costs - Fringe Benefits Tax - Corporate Information 408216 Employee Costs - Fringe Benefits Tax - Corporate Information 408216 Materials and Contracts - Review of Local Laws - Corporate Information 408290 Other Expenditure - Admin Costs Distributed - Governance & Records Management	402237 Utilities - Water Corporation Charges - Financial Services	\$8,
402254 Other Expenditure - Other Minor Sundry - Financial Services 402256 Materials and Contracts - Collection Fees - Financial Services 402257 Materials and Contracts - Financial Management Support - Financial Services 402258 Materials and Contracts - Asset Management Costs - Financial Services 402262 Materials and Contracts - Audit Fees - Financial Services 402267 Materials and Contracts - Recovery of Plant Operating Costs - Financial Services 402269 Materials and Contracts - Walga Subscription - Financial Services 402290 Depreciation on Assets - Financial Services 402290 Other Expenditure - Debtor Write Off - Financial Services 402290 Other Expenditure - Debtor Write Off - Financial Services 402290 Other Expenditure - Admin Costs Distributed - Financial Services 402290 Other Expenditure - Admin Costs Distributed - Financial Services 402291 Employee Costs - Superannuation - Property and Asset Strategy 403211 Employee Costs - Superannuation - Property and Asset Strategy 403212 Employee Costs - Superannuation Contribution - Property and Asset Strategy 403213 Materials and Contracts - Asset Management Support Costs - Property and Asset Strategy 403216 Employee Costs - Workers Compensation - Property and Asset Strategy 403216 Employee Costs - Workers Compensation - Property and Asset Strategy 403216 Employee Costs - Workers Compensation - Property and Asset Strategy 50perating Income 403235 Fees & Charges: Regulatory - FOI Application & Fees - Financial Services 50vernance & Records Management  Operating Expenditure 408215 Employee Costs - Fringe Benefits Tax - Corporate Information 408215 Employee Costs - Fringe Benefits Tax - Corporate Information 408276 Materials and Contracts - Review of Local Laws - Corporate Information 408290 Other Expenditure - Admin Costs Distributed - Governance & Records Management	402248 Other Expenditure - Bank Charges - Financial Services	\$44,
402256 Materials and Contracts - Collection Fees - Financial Services 402257 Materials and Contracts - Financial Management Support - Financial Services 402262 Materials and Contracts - Asset Management Costs - Financial Services 402262 Materials and Contracts - Audit Fees - Financial Services 402267 Materials and Contracts - Recovery of Plant Operating Costs - Financial Services 402269 Materials and Contracts - Walga Subscription - Financial Services 402290 Depreciation on Assets - Financial Services 402295 Other Expenditure - Debtor Write Off - Financial Services 402299 Other Expenditure - Admin Costs Distributed - Financial Services 402299 Other Expenditure - Admin Costs Distributed - Financial Services 402291 Employee Costs - Salaries - Property and Asset Strategy 403201 Employee Costs - Superannuation - Property and Asset Strategy 403211 Employee Costs - Superannuation - Property and Asset Strategy 403212 Employee Costs - Superannuation - Contribution - Property and Asset Strategy 403213 Materials and Contracts - Asset Management Support Costs - Property and Asset Strategy 403216 Employee Costs - Workers Compensation - Property and Asset Strategy 403215 Fees & Charges: Regulatory - FOI Application & Fees - Financial Services 402340 Other Revenue - Sundry Receipts - Financial Services 402340 Other Revenue - Sundry Receipts - Financial Services 402340 Other Revenue - Sundry Receipts - Financial Services 402340 Other Revenue - Sundry Receipts - Financial Services 402340 Other Revenue - Sundry Receipts - Financial Services 402340 Other Revenue - Sundry Receipts - Financial Services 402340 Other Revenue - Sundry Receipts - Financial Services 402340 Other Revenue - Sundry Receipts - Financial Services 402340 Other Revenue - Sundry Receipts - Financial Services 402340 Other Revenue - Sundry Receipts - Financial Services 402340 Other Revenue - Sundry Receipts - Financial Services 402340 Other Revenue - Sundry Receipts - Financial Services 402450 Materials and Contracts - Review of Local Laws - Corporate Informatio	402253 Materials and Contracts - Staff Functions - Financial Services	\$15,
402257 Materials and Contracts - Financial Management Support - Financial Services 402258 Materials and Contracts - Asset Management Costs - Financial Services 402267 Materials and Contracts - Audit Fees - Financial Services 402267 Materials and Contracts - Recovery of Plant Operating Costs - Financial Services 402269 Materials and Contracts - Walga Subscription - Financial Services 402290 Depreciation on Assets - Financial Services 402290 Depreciation on Assets - Financial Services 402290 Other Expenditure - Debtor Write Off - Financial Services 402290 Other Expenditure - Admin Costs Distributed - Financial Services 402290 Other Expenditure - Admin Costs Distributed - Financial Services 402291 Other Expenditure - Admin Costs Distributed - Financial Services 402291 Employee Costs - Superannuation - Property and Asset Strategy 403211 Employee Costs - Superannuation - Property and Asset Strategy 403212 Employee Costs - Superannuation Co Contribution - Property and Asset Strategy 403213 Materials and Contracts - Asset Management Support Costs - Property and Asset Strategy 403216 Employee Costs - Workers Compensation - Property and Asset Strategy  Operating Income 402325 Fees & Charges: Regulatory - FOI Application & Fees - Financial Services 402340 Other Revenue - Sundry Receipts - Financial Services  Sovernance & Records Management  Operating Expenditure  408215 Employee Costs - Fringe Benefits Tax - Corporate Information 408276 Materials and Contracts - Review of Local Laws - Corporate Information 408280 Materials and Contracts - Review of Local Laws - Corporate Information 408290 Other Expenditure - Admin Costs Distributed - Governance & Records Management	402254 Other Expenditure - Other Minor Sundry - Financial Services	\$3,!
402258 Materials and Contracts - Asset Management Costs - Financial Services 402262 Materials and Contracts - Audit Fees - Financial Services 402267 Materials and Contracts - Recovery of Plant Operating Costs - Financial Services 402269 Materials and Contracts - Walga Subscription - Financial Services 402290 Depreciation on Assets - Financial Services 402290 Ober Expenditure - Debtor Write Off - Financial Services 402299 Other Expenditure - Admin Costs Distributed - Financial Services 402299 Other Expenditure - Admin Costs Distributed - Financial Services 402291 Employee Costs - Salaries - Property and Asset Strategy 403201 Employee Costs - Superannuation - Property and Asset Strategy 403212 Employee Costs - Superannuation Co Contribution - Property and Asset Strategy 403213 Materials and Contracts - Asset Management Support Costs - Property and Asset Strategy 403216 Employee Costs - Workers Compensation - Property and Asset Strategy  Operating Income 402325 Fees & Charges: Regulatory - FOI Application & Fees - Financial Services 402340 Other Revenue - Sundry Receipts - Financial Services  Governance & Records Management  Operating Expenditure  408215 Employee Costs - Fringe Benefits Tax - Corporate Information 408276 Materials and Contracts - Review of Local Laws - Corporate Information 408280 Materials and Contracts - Review of Local Laws - Corporate Information 408290 Other Expenditure - Admin Costs Distributed - Governance & Records Management	402256 Materials and Contracts - Collection Fees - Financial Services	\$6,5
402258 Materials and Contracts - Asset Management Costs - Financial Services 402262 Materials and Contracts - Audit Fees - Financial Services 402267 Materials and Contracts - Recovery of Plant Operating Costs - Financial Services 402269 Materials and Contracts - Walga Subscription - Financial Services 402290 Depreciation on Assets - Financial Services 402290 Ober Expenditure - Debtor Write Off - Financial Services 402299 Other Expenditure - Admin Costs Distributed - Financial Services 402299 Other Expenditure - Admin Costs Distributed - Financial Services 402291 Employee Costs - Salaries - Property and Asset Strategy 403201 Employee Costs - Superannuation - Property and Asset Strategy 403212 Employee Costs - Superannuation Co Contribution - Property and Asset Strategy 403213 Materials and Contracts - Asset Management Support Costs - Property and Asset Strategy 403216 Employee Costs - Workers Compensation - Property and Asset Strategy  Operating Income 402325 Fees & Charges: Regulatory - FOI Application & Fees - Financial Services 402340 Other Revenue - Sundry Receipts - Financial Services  Governance & Records Management  Operating Expenditure  408215 Employee Costs - Fringe Benefits Tax - Corporate Information 408276 Materials and Contracts - Review of Local Laws - Corporate Information 408280 Materials and Contracts - Review of Local Laws - Corporate Information 408290 Other Expenditure - Admin Costs Distributed - Governance & Records Management	402257 Materials and Contracts - Financial Management Support - Financial Services	\$50,0
402262 Materials and Contracts - Audit Fees - Financial Services 402267 Materials and Contracts - Recovery of Plant Operating Costs - Financial Services 402269 Materials and Contracts - Walga Subscription - Financial Services 402290 Depreciation on Assets - Financial Services 402295 Other Expenditure - Debtor Write Off - Financial Services 402299 Other Expenditure - Admin Costs Distributed - Financial Services 402299 Other Expenditure - Admin Costs Distributed - Financial Services 403201 Employee Costs - Salaries - Property and Asset Strategy 403211 Employee Costs - Superannuation - Property and Asset Strategy 403212 Employee Costs - Superannuation Co Contribution - Property and Asset Strategy 403213 Materials and Contracts - Asset Management Support Costs - Property and Asset Strategy 403216 Employee Costs - Workers Compensation - Property and Asset Strategy  Operating Income 402325 Fees & Charges: Regulatory - FOI Application & Fees - Financial Services 402340 Other Revenue - Sundry Receipts - Financial Services  Governance & Records Management  Operating Expenditure  408215 Employee Costs - Fringe Benefits Tax - Corporate Information 408215 Employee Costs - Fringe Benefits Tax - Corporate Information 408216 Materials and Contracts - Review of Local Laws - Corporate Information 408280 Materials and Contracts - Records Management - Corporate Information 408290 Other Expenditure - Admin Costs Distributed - Governance & Records Management		\$60,
402267 Materials and Contracts - Recovery of Plant Operating Costs - Financial Services 402269 Materials and Contracts - Walga Subscription - Financial Services 402290 Depreciation on Assets - Financial Services 402295 Other Expenditure - Debtor Write Off - Financial Services 402299 Other Expenditure - Admin Costs Distributed - Financial Services 402299 Other Expenditure - Admin Costs Distributed - Financial Services 402290 Employee Costs - Salaries - Property and Asset Strategy 403211 Employee Costs - Superannuation - Property and Asset Strategy 403212 Employee Costs - Superannuation Co Contribution - Property and Asset Strategy 403213 Materials and Contracts - Asset Management Support Costs - Property and Asset Strategy 403216 Employee Costs - Workers Compensation - Property and Asset Strategy  Operating Income 402325 Fees & Charges: Regulatory - FOI Application & Fees - Financial Services 402340 Other Revenue - Sundry Receipts - Financial Services  Governance & Records Management  Operating Expenditure 408215 Employee Costs - Fringe Benefits Tax - Corporate Information 408215 Employee Costs - Fringe Benefits Tax - Corporate Information 408280 Materials and Contracts - Review of Local Laws - Corporate Information 408280 Materials and Contracts - Records Management - Corporate Information	· · · · · · · · · · · · · · · · · · ·	\$74,
402269 Materials and Contracts - Walga Subscription - Financial Services  402290 Depreciation on Assets - Financial Services  402295 Other Expenditure - Debtor Write Off - Financial Services  402299 Other Expenditure - Admin Costs Distributed - Financial Services  402299 Other Expenditure - Admin Costs Distributed - Financial Services  403201 Employee Costs - Salaries - Property and Asset Strategy  403211 Employee Costs - Superannuation - Property and Asset Strategy  403212 Employee Costs - Superannuation Co Contribution - Property and Asset Strategy  403213 Materials and Contracts - Asset Management Support Costs - Property and Asset Strategy  403216 Employee Costs - Workers Compensation - Property and Asset Strategy  Operating Income  402325 Fees & Charges: Regulatory - FOI Application & Fees - Financial Services  402340 Other Revenue - Sundry Receipts - Financial Services  Governance & Records Management  Operating Expenditure  408215 Employee Costs - Fringe Benefits Tax - Corporate Information  408276 Materials and Contracts - Review of Local Laws - Corporate Information  408280 Materials and Contracts - Review of Local Laws - Corporate Information  408290 Other Expenditure - Admin Costs Distributed - Governance & Records Management		\$9,
402290 Depreciation on Assets - Financial Services  402295 Other Expenditure - Debtor Write Off - Financial Services  402299 Other Expenditure - Admin Costs Distributed - Financial Services  403201 Employee Costs - Salaries - Property and Asset Strategy  403211 Employee Costs - Superannuation - Property and Asset Strategy  403212 Employee Costs - Superannuation Co Contribution - Property and Asset Strategy  403213 Materials and Contracts - Asset Management Support Costs - Property and Asset Strategy  403216 Employee Costs - Workers Compensation - Property and Asset Strategy  Operating Income  402325 Fees & Charges: Regulatory - FOI Application & Fees - Financial Services  402340 Other Revenue - Sundry Receipts - Financial Services  Governance & Records Management  Operating Expenditure  408215 Employee Costs - Fringe Benefits Tax - Corporate Information  408276 Materials and Contracts - Review of Local Laws - Corporate Information  408280 Materials and Contracts - Records Management - Corporate Information  408299 Other Expenditure - Admin Costs Distributed - Governance & Records Management		\$2,
402295 Other Expenditure - Debtor Write Off - Financial Services 402299 Other Expenditure - Admin Costs Distributed - Financial Services \$1,403201 Employee Costs - Salaries - Property and Asset Strategy \$1,403211 Employee Costs - Superannuation - Property and Asset Strategy \$1,403212 Employee Costs - Superannuation Co Contribution - Property and Asset Strategy \$1,403213 Materials and Contracts - Asset Management Support Costs - Property and Asset Strategy \$1,403216 Employee Costs - Workers Compensation - Property and Asset Strategy \$2,403216 Employee Costs - Workers Compensation - Property and Asset Strategy \$3,403216 Employee Costs - Workers Compensation - Property and Asset Strategy \$4,403216 Employee Costs - Workers Compensation & Fees - Financial Services \$4,403216 Employee Strategy - FOI Application & Fees - Financial Services \$4,403216 Employee Costs - Sundry Receipts - Financial Services \$4,403216 Employee Costs - Fringe Benefits Tax - Corporate Information \$4,403216 Employee Costs - Fringe Benefits Tax - Corporate Information \$4,403216 Employee Costs - Fringe Benefits Tax - Corporate Information \$4,403216 Employee Costs - Fringe Benefits Tax - Corporate Information \$4,403216 Employee Costs - Records Management - Corporate Information \$4,403216 Employee Costs - Records Management - Corporate Information \$4,403216 Employee Costs - Records Management - Corporate Information \$4,403216 Employee Costs - Records Management - Corporate Information \$4,403216 Employee Costs - Employee Costs - Records Management - Corporate Information	- · · · · · · · · · · · · · · · · · · ·	\$240,
402299 Other Expenditure - Admin Costs Distributed - Financial Services  403201 Employee Costs - Salaries - Property and Asset Strategy  403211 Employee Costs - Superannuation - Property and Asset Strategy  403212 Employee Costs - Superannuation Co Contribution - Property and Asset Strategy  403213 Materials and Contracts - Asset Management Support Costs - Property and Asset Strategy  403216 Employee Costs - Workers Compensation - Property and Asset Strategy  Operating Income  402325 Fees & Charges: Regulatory - FOI Application & Fees - Financial Services  402340 Other Revenue - Sundry Receipts - Financial Services  Governance & Records Management  Operating Expenditure  408215 Employee Costs - Fringe Benefits Tax - Corporate Information  408276 Materials and Contracts - Review of Local Laws - Corporate Information  408280 Materials and Contracts - Records Management - Corporate Information  408299 Other Expenditure - Admin Costs Distributed - Governance & Records Management	'	
403201 Employee Costs - Salaries - Property and Asset Strategy 403211 Employee Costs - Superannuation - Property and Asset Strategy 403212 Employee Costs - Superannuation Co Contribution - Property and Asset Strategy 403213 Materials and Contracts - Asset Management Support Costs - Property and Asset Strategy 403216 Employee Costs - Workers Compensation - Property and Asset Strategy  Operating Income 402325 Fees & Charges: Regulatory - FOI Application & Fees - Financial Services 402340 Other Revenue - Sundry Receipts - Financial Services  Governance & Records Management  Operating Expenditure  408215 Employee Costs - Fringe Benefits Tax - Corporate Information 408276 Materials and Contracts - Review of Local Laws - Corporate Information 408280 Materials and Contracts - Records Management - Corporate Information 408299 Other Expenditure - Admin Costs Distributed - Governance & Records Management	-	\$2,
403211 Employee Costs - Superannuation - Property and Asset Strategy 403212 Employee Costs - Superannuation Co Contribution - Property and Asset Strategy 403213 Materials and Contracts - Asset Management Support Costs - Property and Asset Strategy 403216 Employee Costs - Workers Compensation - Property and Asset Strategy  Operating Income  402325 Fees & Charges: Regulatory - FOI Application & Fees - Financial Services 402340 Other Revenue - Sundry Receipts - Financial Services  Governance & Records Management  Operating Expenditure  408215 Employee Costs - Fringe Benefits Tax - Corporate Information 408276 Materials and Contracts - Review of Local Laws - Corporate Information 408280 Materials and Contracts - Records Management - Corporate Information 408299 Other Expenditure - Admin Costs Distributed - Governance & Records Management	•	\$1,932,
403212 Employee Costs - Superannuation Co Contribution - Property and Asset Strategy 403213 Materials and Contracts - Asset Management Support Costs - Property and Asset Strategy 403216 Employee Costs - Workers Compensation - Property and Asset Strategy  Operating Income 402325 Fees & Charges: Regulatory - FOI Application & Fees - Financial Services 402340 Other Revenue - Sundry Receipts - Financial Services  Governance & Records Management  Operating Expenditure  408215 Employee Costs - Fringe Benefits Tax - Corporate Information 408276 Materials and Contracts - Review of Local Laws - Corporate Information 408280 Materials and Contracts - Records Management - Corporate Information 408299 Other Expenditure - Admin Costs Distributed - Governance & Records Management	· · · · · · · · · · · · · · · · · · ·	\$611,
403213 Materials and Contracts - Asset Management Support Costs - Property and Asset Strategy 403216 Employee Costs - Workers Compensation - Property and Asset Strategy  Operating Income  402325 Fees & Charges: Regulatory - FOI Application & Fees - Financial Services 402340 Other Revenue - Sundry Receipts - Financial Services  Governance & Records Management  Operating Expenditure  408215 Employee Costs - Fringe Benefits Tax - Corporate Information 408276 Materials and Contracts - Review of Local Laws - Corporate Information 408280 Materials and Contracts - Records Management - Corporate Information 408299 Other Expenditure - Admin Costs Distributed - Governance & Records Management	· · · · · · · · · · · · · · · · · · ·	\$61,
403216 Employee Costs - Workers Compensation - Property and Asset Strategy  Operating Income  402325 Fees & Charges: Regulatory - FOI Application & Fees - Financial Services  402340 Other Revenue - Sundry Receipts - Financial Services  Governance & Records Management  Operating Expenditure  408215 Employee Costs - Fringe Benefits Tax - Corporate Information  408276 Materials and Contracts - Review of Local Laws - Corporate Information  408280 Materials and Contracts - Records Management - Corporate Information  408299 Other Expenditure - Admin Costs Distributed - Governance & Records Management	· · · · · · · · · · · · · · · · · · ·	\$9,
Operating Income  402325 Fees & Charges: Regulatory - FOI Application & Fees - Financial Services 402340 Other Revenue - Sundry Receipts - Financial Services  Governance & Records Management  Operating Expenditure  408215 Employee Costs - Fringe Benefits Tax - Corporate Information 408276 Materials and Contracts - Review of Local Laws - Corporate Information 408280 Materials and Contracts - Records Management - Corporate Information 408299 Other Expenditure - Admin Costs Distributed - Governance & Records Management	403213 Materials and Contracts - Asset Management Support Costs - Property and Asset Strategy	\$7,
402325 Fees & Charges: Regulatory - FOI Application & Fees - Financial Services 402340 Other Revenue - Sundry Receipts - Financial Services  Governance & Records Management  Operating Expenditure  408215 Employee Costs - Fringe Benefits Tax - Corporate Information 408276 Materials and Contracts - Review of Local Laws - Corporate Information 408280 Materials and Contracts - Records Management - Corporate Information 408299 Other Expenditure - Admin Costs Distributed - Governance & Records Management	403216 Employee Costs - Workers Compensation - Property and Asset Strategy	\$12,
402340 Other Revenue - Sundry Receipts - Financial Services  Governance & Records Management  Operating Expenditure  408215 Employee Costs - Fringe Benefits Tax - Corporate Information  408276 Materials and Contracts - Review of Local Laws - Corporate Information  408280 Materials and Contracts - Records Management - Corporate Information  408299 Other Expenditure - Admin Costs Distributed - Governance & Records Management	Operating Income	\$3,
Operating Expenditure  408215 Employee Costs - Fringe Benefits Tax - Corporate Information  408276 Materials and Contracts - Review of Local Laws - Corporate Information  408280 Materials and Contracts - Records Management - Corporate Information  408299 Other Expenditure - Admin Costs Distributed - Governance & Records Management	402325 Fees & Charges: Regulatory - FOI Application & Fees - Financial Services	\$
Operating Expenditure  408215 Employee Costs - Fringe Benefits Tax - Corporate Information  408276 Materials and Contracts - Review of Local Laws - Corporate Information  408280 Materials and Contracts - Records Management - Corporate Information  408299 Other Expenditure - Admin Costs Distributed - Governance & Records Management	402340 Other Revenue - Sundry Receipts - Financial Services	\$3,
Operating Expenditure  408215 Employee Costs - Fringe Benefits Tax - Corporate Information  408276 Materials and Contracts - Review of Local Laws - Corporate Information  408280 Materials and Contracts - Records Management - Corporate Information  408299 Other Expenditure - Admin Costs Distributed - Governance & Records Management	Governance & Records Management	
408215 Employee Costs - Fringe Benefits Tax - Corporate Information  408276 Materials and Contracts - Review of Local Laws - Corporate Information  408280 Materials and Contracts - Records Management - Corporate Information  408299 Other Expenditure - Admin Costs Distributed - Governance & Records Management	<u> </u>	
408276 Materials and Contracts - Review of Local Laws - Corporate Information 408280 Materials and Contracts - Records Management - Corporate Information 408299 Other Expenditure - Admin Costs Distributed - Governance & Records Management	• • •	\$9,
408280 Materials and Contracts - Records Management - Corporate Information 408299 Other Expenditure - Admin Costs Distributed - Governance & Records Management	· · · · · · · · · · · · · · · · · · ·	\$30,
408299 Other Expenditure - Admin Costs Distributed - Governance & Records Management	·	\$40,
		\$40, \$79,
mormation communication reciniously	· · · · · · · · · · · · · · · · · · ·	
Control Franco ditaria		\$450,
	• •	\$806,
· · · · · · · · · · · · · · · · · · ·	· · · · · · · · · · · · · · · · · · ·	\$200,
	· · · · · · · · · · · · · · · · · · ·	\$158,
405423 Capital Expenditure - Furniture & Equipment - Computer Software: Records Management - Information Communication To \$3	405423 Capital Expenditure - Furniture & Equipment - Computer Software: Records Management - Information Communication To	\$250,
405424 Capital Expenditure - Furniture & Equipment - ICT Implementation Plan 2012-2017 - Information Communication Technolc \$	405424 Capital Expenditure - Furniture & Equipment - ICT Implementation Plan 2012-2017 - Information Communication Technolc	\$198,0
Operating Expenditure \$	Operating Expenditure	\$356,

405004.5	6244 205
405201 Employee Costs - Salaries - Information Communication Technology 405211 Employee Costs - Superannuation - Information Communication Technology	\$341,205 \$36,002
405211 Employee Costs - Superannuation Contribution - Information Communication Technology	\$8,897
405215 Employee Costs - Fringe Benefits Tax - Information Communication Technology	\$4,100
405216 Employee Costs - Workers Compensation Insurance - Information Communication Technology	\$8,132
405231 Insurance - Property Insurance - Information Communication Technology	\$20,747
405243 Utilities - Telephone - Information Communication Technology	\$250,000
405244 Materials and Contracts - Printing & Photocopying - Information Communication Technology	\$230,000
405249 Materials and Contracts - Corporate Software Licences - Information Communication Technology	\$690,000
405250 Materials and Contracts - Computer Support - Information Communication Technology	\$100,000
405271 Materials and Contracts - Recovery of Plant Operating Costs - Information Communication Technology	\$28,000
405275 Materials and Contracts - Subscriptions - Information Communication Technology	\$11,500
405276 Materials and Contracts - Website Development - Information Communication Technology	\$9,000
405299 Other Expenditure - Admin Costs Distributed - Information Communication Technology	\$2,093,583
Members Of Council	\$2,291,930
Operating Expenditure	\$2,291,930
401220 Employee Costs - Training & Development - Members Of Council	\$90,000
401270 Materials and Contracts - Election - Members Of Council	\$37,000
401271 Materials and Contracts - Subscriptions - Members Of Council	\$1,500
401275 Materials and Contracts - Public Relations - Members Of Council	\$15,000
401277 Other Expenditure - Mayoral Annual Allowance - Members Of Council	\$87,550
401278 Other Expenditure - Councillors Allowance : Council Meetings - Members Of Council	\$286,000
401279 Other Expenditure - Deputy Mayoral Annual Allowance - Members Of Council	\$21,890
401280 Materials and Contracts - Refreshments & Receptions - Members Of Council	\$45,000
401281 Materials and Contracts - Corporate Sponsorship - Members Of Council	\$20,000
401283 Other Expenditure - Regional Contributions - Members Of Council  401289 Other Expenditure - Elected Members ICT Allowance - Members Of Council	\$263,000 \$30,625
401299 Other Expenditure - Admin Costs Distributed - Members Of Council	\$1,394,365
People And Culture	\$1,354,305
Operating Expenditure	\$0
404201 Employee Costs - Salaries - People & Culture	\$590,821
404211 Employee Costs - Superannuation - People & Culture	\$59,628
404212 Employee Costs - Superannuation Co Contribution - People & Culture	\$7,404
404213 Employee Costs - Staff Uniforms - People & Culture	\$60,000
404215 Employee Costs - Fringe Benefits Tax - People & Culture	\$6,100
404216 Employee Costs - Workers Compensation Insurance - People & Culture	\$9,880
404269 Materials and Contracts - Recovery of Plant Operating Costs - People & Culture	\$16,000
404271 Materials and Contracts - Walga Subscription - People and Culture	\$11,200
404275 Employee Costs - Organisational Development & Consultancy - People & Culture	\$50,000
404277 Employee Costs - Organisational Wellness Program - People & Culture	\$25,000
404278 Employee Costs - Recruitment Costs - People & Culture	\$45,000
404281 Employee Costs - Occupational Safety & Health - People & Culture	\$45,000
404282 Employee Costs - Training & Development - People & Culture	\$425,000
404284 Employee Costs - Rewards & Recognition - People & Culture	\$50,000
404287 Materials and Contracts - Advertising & Promotion - People & Culture	\$70,000 \$80,000
404288 Employee Costs - Relocation - People & Culture  404299 Other Expenditure - Admin Costs Distributed - People and Culture	\$1,551,033
05 Law, Order, Public Safety	\$1,551,055
Animal Control	\$1,185,363
Operating Expenditure	\$1,311,363
502201 Employee Costs - Salaries - Animal Control	\$839,738
502211 Employee Costs - Superannuation - Animal Control	\$82,879
502212 Employee Costs - Superannuation Co Contribution - Animal Control	\$13,573
502213 Employee Costs - Staff Uniforms - Animal Control	\$10,000
502215 Employee Costs - Fringe Benefits Tax - Animal Control	\$6,663
502216 Employee Costs - Workers Compensation Insurance - Animal Control	\$22,363
502230 Materials and Contracts - Fines Enforcements & Registrations - Animal Control	\$22,400
502241 Materials and Contracts - Printing Postage & Stationery - Animal Control	\$3,500
502249 Materials and Contracts - Advertising & Promotion - Animal Control	\$3,100
502254 Materials and Contracts - Minor Equipment - Animal Control	\$9,600
502255 Materials and Contracts - Dog Bag Dispensers - Animal Control	\$500 \$118,000
502270 Materials and Contracts - Recovery of Plant Operating Costs - Animal Control	\$118,000

500277 Misteriila and Contracts Dog & Cat Diss - Animal Control 500278 Misteriila and Contracts - Dog Poundage - Animal Control 500280 Materiila and Contracts - Firearm - Animal Control 500280 Materiila and Contracts - Dog Doundage - Animal Control 500280 Materiila and Contracts - Dog Stellisation Program - Animal Control 500280 Materiila and Contracts - Dog Stellisation Program - Animal Control 500290 Other Expenditure - Animal Cost Distributed - Animal Control 500290 Other Expenditure - Animal Cost Distributed - Animal Control 5003247 Fees & Charges: Regulatory - Dog & Cat Registration - Animal Control 5003237 Fees & Charges: Regulatory - Pog & Cat Registration - Animal Control 500330 Fees & Charges: Regulatory - Fines Enforcements & Registrations - Animal Control 500330 Fees & Charges: Regulatory - Fines Enforcements & Registrations - Animal Control 500330 Fees & Charges: Regulatory - Fines Enforcements & Registrations - Animal Control 500330 Fees & Charges: Regulatory - Fines Enforcements & Registrations - Animal Control 500330 Fees & Charges: Regulatory - Fines Enforcements & Registrations - Animal Control 500330 Fees & Charges: Regulatory - Fines Enforcements & Registrations - Animal Control 500330 Fees & Charges: Regulatory - Fines Enforcements & Registrations - Animal Control 500330 Fees & Charges: Regulatory - Fines Enforcements & Registrations - Animal Control 500330 Fees & Charges: Regulatory - Fines Enforcements & Registration Fees & Fines Regulatory - Fines Regulatory - Personal Regulator	502276 Materials and Contracts - Fox Trapping Activities - Animal Control	\$2,0
50228 Materials and Contracts - Firearm - Animal Control 502281 Materials and Contracts - Firearm - Animal Control 502282 Materials and Contracts - Priesum - Animal Control 502282 Materials and Contracts - Dog Sterilisation Program - Animal Control 502282 Materials and Contracts - Dog Sterilisation Program - Animal Control 502287 Other Expenditure - Admin Costs Distributed - Animal Control 502287 Fore & Charges: Regulatory - Dog & Cat Registration - Animal Control 50237 Fore & Charges: Regulatory - Dog Act Tieses Remaities - Animal Control 50237 Fore & Charges: Discretionary - Animal Equipment Hire - Animal Control 502387 Fore & Charges: Discretionary - Fines Enforcements & Registrations - Animal Control 502387 Fore & Charges: Regulatory - Fines Enforcements & Registrations - Animal Control 502387 Fore & Charges: Regulatory - Fines Enforcements & Registrations - Animal Control 502387 Fore & Charges: Regulatory - Fines Enforcements & Registrations - Animal Control 502387 Capital Expenditure - Repayment of Debentures - Loan Principal Payments: SES Shed (123) - Department Of Fire & Emergency Services 503481 Starentials and Contracts - SES Operating - Department of Fire & Emergency Services 505287 Departments and Contracts - SES Operating - Department of Fire & Emergency Services 5052930 Departments and Contracts - SES Operating - Department of Fire & Emergency Services 5052930 Department Septimes - Loan Interest Payments: SES Shed (123) - Department Of Fire & Emergency Services 5052930 Detreats Expense - Loan Interest Payments: SES Shed (123) - Department Of Fire & Emergency Services 5052930 Detreats Expense - Loan Interest Payments: SES Shed (123) - Department Of Fire & Emergency Services 5052930 Detreats Expense - Loan Interest Payments: SES Shed (123) - Department Of Fire & Emergency Services 5052930 Detreats Expensition - Department Of Fire & Emergency Services 5052930 Detreats Revenue - Reimbursement: SES Property & Vehicle Insurance and Registration - Department Of Fire & Emergency 100230 Interest Revenue -		\$2,0
50228M Materials and Contracts - Animal Carosto Disposal - Animal Control 50228M Materials and Contracts - Animal Carosto Disposal - Animal Control 50228M Materials and Contracts - Dog Stedikation Program - Animal Control 502390 Other Spenditure - Animal Costs Distributed - Animal Control 502390 Other Spenditure - Animal Costs Distributed - Animal Control 502327 Fees & Charges: Regulatory - Dog & Cat Registration - Animal Control 502327 Fees & Charges: Regulatory - Dog & Cat Registration - Animal Control 502327 Fees & Charges: Discretionary - Animal Ediplement Hire - Animal Control 502327 Fees & Charges: Regulatory - Fines Enforcements & Registrations - Animal Control 502330 Fees & Charges: Regulatory - Fines Enforcements & Registrations - Animal Control 502330 Fees & Charges: Regulatory - Fines Enforcements & Registrations - Animal Control 502330 Fees & Charges: Regulatory - Fines Enforcements & Registration Fines - Animal Control 502330 Fees & Charges: Regulatory - Fines Enforcements & Registration Fines - Animal Control 502330 Fees & Charges: Regulatory - Fines Enforcements & Registration Fines - Animal Control 50230 Fees & Charges: Regulatory - Fines Enforcements & Registration Fines - Animal Control 50230 Fees & Charges: Regulatory - Fines Enforcements & Sposa0 Fees & Charges - Sposa0 Fees & Charges		\$15,2
502299 Other Expenditure - Abrun Cost Distribution - Department of Fire & Emergency Services  502314 Fees & Charges: Regulatory - Dog & Cat Registration - Animal Control  502325 Fees & Charges: Regulatory - Dog & Cat Registration - Animal Control  502327 Fees & Charges: Regulatory - Dog & Cat Registration - Animal Control  502327 Fees & Charges: Regulatory - Dog & Cat Registration - Animal Control  502327 Fees & Charges: Regulatory - Dog & Cat Registration - Animal Control  502327 Fees & Charges: Regulatory - Fines Enforcements & Registrations - Animal Control  502327 Fees & Charges: Regulatory - Fines Enforcements & Registrations - Animal Control  502330 Fees & Charges: Regulatory - Fines Enforcements & Registration Fines - Animal Control  502380 Fees & Charges: Regulatory - Fines Enforcements & Registration Fines - Animal Control  502381 Fees & Charges: Regulatory - Fines Enforcements & Registration Fines - Animal Control  502480 Fees - Fines		\$3
502299 Other Expenditure - Admin Costs Distributed - Animal Control  502224 Fees & Chargers: Regulatory - Dog & Cat Registration - Animal Control  502225 Fees & Chargers: Regulatory - Dog & Cat Registration - Animal Control  502237 Fees & Chargers: Regulatory - Fines & Penalties - Animal Control  502237 Fees & Chargers: Discretionary - Animal Equipment Hire - Animal Control  502303 Fees & Chargers: Discretionary - Animal Equipment Hire - Animal Control  502303 Fees & Chargers: Regulatory - Fines Enforcements & Registrations - Animal Control  503230 Fees & Chargers: Regulatory - Fines Enforcements & Registrations - Animal Control  505498 Capital Expenditure - Repayment of Debentures - Loan Principal Payments: SES Shed (123) - Department Of Fire & Emergency Services  505398 Capital Income - Self Supporting Loan Income (Principal): SES Shed (123) - Department Of Fire & Emergency Services  505291 Materials and Contracts - SES Operating - Department of Fire & Emergency Services  505231 Insurance - SES Properating - Department of Fire & Emergency Services  505230 Depreciation on Assets - Department Of Fire & Emergency Services  505290 There Expenditure - Admin Costs Distributed - Department Of Fire & Emergency Services  505290 There Expenditure - Admin Costs Distributed - Department Of Fire & Emergency Services  505290 There Expenditure - Admin Costs Distributed - Department Of Fire & Emergency Services  505320 Interest Revenue - Loan (123) Interest Expenses Reimburse Department Of Fire & Emergency Services  505320 There Revenue - Reimbursement : SES Property & Vehicle Insurance and Registration - Department Of Fire & Emergency Services  505320 There Revenue - Reimbursement : SES Property & Vehicle Insurance and Registration - Department Of Fire & Emergency Services  505320 There Revenue - Reimbursement : SES Property & Vehicle Insurance and Registration - Department Of Fire & Emergency Services  505320 There Revenue - Reimbursement : SES Property & Vehicle Insurance - Department Of Fire & Emergency Services  5053	502281 Materials and Contracts - Animal Carcass Disposal - Animal Control	\$7,1
Operating Income  \$ 502234 Fees & Charges: Regulatory - Dog & Cat Registration - Animal Control 502326 Fees & Charges: Regulatory - Dog & Cat: Files & Prenalities - Animal Control 502330 Fees & Charges: Regulatory - Dog & Cat: Files & Prenalities - Animal Control 502330 Fees & Charges: Regulatory - Fines Enforcements & Registrations - Animal Control 502330 Fees & Charges: Regulatory - Fines Enforcements & Registrations - Animal Control 502330 Fees & Charges: Regulatory - Fines Enforcements & Registrations - Animal Control 505396 Capital Expenditure 505398 Capital ixpenditure - Repayment of Debentures - Loan Principal Payments: \$ES Shed (123) - Department Of Fire & Emergency Services 605398 Capital Income - Self Supporting Loan Income (Principal): \$ES Shed (123) - Department Of Fire & Emergency Services 505212 Materials and Contracts - Self Operating - Department of Fire & Emergency Services 505212 Materials and Contracts - Emergency Management - Department of Fire & Emergency Services 5052910 Materials and Contracts - Department of Fire & Emergency Services 5052910 Materials and Contracts - Department of Fire & Emergency Services 505290 Department of Expenditure - Anim Interest Payments : SES Shed (123) - Department of Fire & Emergency Services 505391 Operating Income 505391 Operating Grants Subsidies & Contributions - State Emergency Services Operating Grant - Department of Fire & Emergency Services 5053920 Department Sepanditure - Reimbursement : SES Property & Vehicle Insurance and Registration - Department of Fire & Emergency Services 5053930 Interest Revenue - Loan (123) Interest Expense Reimburse Department of Fire & Emergency Services 5053930 Department Sepanditure 5013930 Department Sepanditure 5013930 Department Sepanditure 5033930 Department Services Services Services	502282 Materials and Contracts - Dog Sterilisation Program - Animal Control	\$1,5
SO2224 Fees & Charges: Regulatory - Dog & Car Registration - Animal Control		\$151,4
502224 Fees & Charges: Regulatory - Dog & Car Registration - Animal Control 502325 Fees & Charges: Regulatory - Dog & Car Registrations - Animal Control 502327 Fees & Charges: Regulatory - Fines Enforcements & Registrations - Animal Control 502307 Fees & Charges: Regulatory - Fines Enforcements & Registrations - Animal Control 502307 Fees & Charges: Regulatory - Fines Enforcements & Registrations - Animal Control 505498 Capital Expenditure 505498 Capital Expenditure - Repayment of Debentures - Loan Principal Payments: SES Shed (123) - Department Of Fire & Emergency 505498 Capital Expenditure - Self Supporting Loan Income (Principal): SES Shed (123) - Department Of Fire & Emergency Services 505293 Materials and Contracts - SES Operating - Department of Fire & Emergency Services 505217 Materials and Contracts - SES Operating - Department of Fire & Emergency Services 505221 Insurance - SES Properating - Department of Fire & Emergency Services 505221 Insurance - SES Properating - SES Shed (123) - Department of Fire & Emergency Services 505227 Insurance - SES Properating - SES Shed (123) - Department of Fire & Emergency Services 505297 Interest Expense - Loan Interest Payments - SES Shed (123) - Department of Fire & Emergency Services 505297 Operating Consone 505321 Operating Grant Subsidies & Contributions - State Emergency Services Operating Grant - Department of Fire & Emergency Services 505392 Other Revenue - Relimbursement : SES Property & Vehicle Insurance and Registration - Department of Fire & Emergency Services 505392 Other Revenue - Relimbursement : SES Property & Vehicle Insurance and Registration - Department of Fire & Emergency Services 505392 Other Revenue - Relimbursement : SES Property & Vehicle Insurance and Registration - Department of Fire & Emergency Services 505392 Other Revenue - Relimbursement : SES Property & Vehicle Insurance and Registration - Department of Fire & Emergency Services 505392 Other Revenue - Relimbursement : SES Property & Vehicle Insurance and Registration - Department of Fir	·	\$126,0
50222 Fees & Charges: Regulatory - Dog Act : Fines & Penalties - Animal Control 50223 Fees & Charges: Act Charges: Regulatory - Fines Enforcements & Registrations - Animal Control 502330 Fees & Charges: Regulatory - Fines Enforcements & Registrations - Animal Control 502330 Fees & Charges: Regulatory - Fines Enforcements & Registrations - Animal Control 502330 Fees & Charges: Regulatory - Fines Enforcements & Registrations - Animal Control 505430 Fees & Charges: Regulatory - Fines Enforcements & Registrations - Animal Control 505430 Capital Expenditure - Repayment of Debentures - Loan Principal Payments: SES Shed (123) - Department Of Fire & Emergency Services 505211 Matterials and Contracts - SES Operating - Department of Fire & Emergency Services 505212 Matterials and Contracts - Emergency Management - Department of Fire & Emergency Services 505290 Department of Fire & Emergency Services 505390 Operating Expenditure - Anim Interest Payments : SES Shed (123) - Department of Fire & Emergency Services 505391 Operating Income 505391 Operating Grants Subsidies & Contributions - State Emergency Services Operating Grant - Department of Fire & Emergency Services 5053920 Other Revenue - Reimbursement : SES Property & Vehicle Insurance and Registration - Department of Fire & Emergency Services 5053920 Other Revenue - Reimbursement : SES Property & Vehicle Insurance and Registration - Department of Fire & Emergency Services 5053920 Other Revenue - Reimbursement : SES Property & Vehicle Insurance and Registration - Department of Fire & Emergency Services 5053920 Temperation and Contracts - Fire Mitigation Programme - Fire Prevention 501264 Matterials and Contracts - Fire Mitigation Programme - Fire Prevention 501264 Matterials and Contracts - Fire Mitigation Programme - Fire Prevention 5039	• •	\$35,0
Soz330 Fees & Charges: Regulatory - Fines Enforcements & Registrations - Animal Control begarinment of Fire & Emergency Services  Softhal Expenditure - Repayment of Debentures - Loan Principal Payments: SES Shed (123) - Department Of Fire & Emerge Capital Income - Self Supporting Loan Income (Principal): SES Shed (123) - Department Of Fire & Emergency Services  Softsal Sarderial and Contracts - SES Operating - Department of Fire & Emergency Services  Softsal Sarderials and Contracts - SES Operating - Department of Fire & Emergency Services  Softsal Sarderials and Contracts - Emergency Management - Department of Fire & Emergency Services  Softsal Sarderials and Contracts - Emergency Management - Department of Fire & Emergency Services  Softsal Sarderials and Contracts - Emergency Management - Department of Fire & Emergency Services  Softsal Sarderials and Contracts - Emergency Management - Department of Fire & Emergency Services  Softsal Sarderials and Contracts - Emergency Management - Department of Fire & Emergency Services  Softsal Sarderials and Contracts - Emergency Services  Softsal Sarderials Sarderials and Contracts - Standard - Department of Fire & Emergency Services  Operating Income  Softsal Toperating Grants Subsidies & Contributions - State Emergency Services Operating Grant - Department of Fire & Emergency Services  Softsal Other Revenue - Reimbursement : SES Property & Vehicle Insurance and Registration - Department Of Fire & Emergency Services  Softsal Sarderials and Contracts - Fire Miligation Programme - Fire Prevention  Softsal Sarderials and Contracts - Fire Miligation Programme - Fire Prevention  Softsal Employee Costs - Salaries - Other Law Order & Public Safety  Softsal Employee Costs - Salaries - Other Law Order & Public Safety  Softsal Employee Costs - Salaries - Other Law Order & Public Safety  Softsal Employee Costs - Salaries - Other Law Order & Public Safety  Softsal Employee Costs - Salaries - Other Law Order & Public Safety  Softsal Employee Costs - Salaries - Other Law Order & Pub		\$40,0
Speartment Of Fire & Emergency Services   Speartment Of Fire & Emergency Capital Expenditure   So5949 Capital Expenditure - Repayment of Debentures - Loan Principal Payments: SES Shed (123) - Department Of Fire & Emergency Services   So5930 Capital Income   So59330 Capital Income   So59330 Capital Income   So59330	502327 Fees & Charges: Discretionary - Animal Equipment Hire - Animal Control	\$1,0
Speartment Of Fire & Emergency Services   Speartment Of Fire & Emergency Capital Expenditure   So5949 Capital Expenditure - Repayment of Debentures - Loan Principal Payments: SES Shed (123) - Department Of Fire & Emergency Services   So5930 Capital Income   So59330 Capital Income   So59330 Capital Income   So59330		\$50,0
Capital Expenditure  S05498 Capital Expenditure - Repayment of Debentures - Loan Principal Payments: SES Shed (123) - Department Of Fire & Emerger  Capital Income  S05498 Capital Income - Self Supporting Loan Income (Principal): SES Shed (123) - Department Of Fire & Emergency Services  S05217 Materials and Contracts - SES Operating - Department of Fire & Emergency Services  S05218 Insurance - SES Property & Vehicle Insurance & Registration Recovery - Department Of Fire & Emergency Services  S05290 Departed Seventials and Contracts - Department of Fire & Emergency Services  S05290 Support Services - Department Of Fire & Emergency Services  S05290 Operating income  S05290 Services - Department Of Fire & Emergency Services  S05290 Services Expenditure - Admin Costs Distributed - Department Of Fire & Emergency Services  S05290 Services Expenditure - Admin Costs Distributed - Department Of Fire & Emergency Services  S05290 Services Expenditure - Admin Costs Distributed - Department Of Fire & Emergency Services  S05290 Services Expenditure - Loan (123) Interest Expense Reimburse - Department Of Fire & Emergency Services  S05390 Other Revenue - Loan (123) Interest Expense Reimburse - Department Of Fire & Emergency Services  S05290 Other Revenue - Reimbursement : SES Property & Vehicle Insurance and Registration - Department Of Fire & Emergency : Interest Revenue - Loan (123) Interest Expense Reimburse - Department Of Fire & Emergency Services  S01257 Materials and Contracts - Fire Mitigation Programme - Fire Prevention  S01264 Materials and Contracts - Fire Mitigation Programme - Fire Prevention  S01264 Materials and Contracts - Fire Mitigation Programme - Fire Prevention  S01265 Materials and Contracts - Ventre Law Order & Public Safety  S0216 Employee Costs - Salaries - Other Law Order & Public Safety  S0216 Employee Costs - Salaries - Other Law Order & Public Safety  S02272 Materials and Contracts - Vehicle Impunding - Other Law Order & Public Safety  S02272 Materials and Contracts - Vehicle Impunding - Other Law O		\$111,4
SoS-498 Capital Expenditure - Repayment of Debentures - Loan Principal Payments: SES Shed (123) - Department Of Fire & Emerge Capital Income SoS398 Capital Income - Self Supporting Loan Income (Principal): SES Shed (123) - Department Of Fire & Emergency Services SoS217 Materials and Contracts - SES Operating - Department of Fire & Emergency Services SoS218 Materials and Contracts - Emergency Management - Department of Fire & Emergency Services SoS2218 Materials and Contracts - Emergency Management - Department of Fire & Emergency Services SoS229 Depreciation on Assets - Department Of Fire & Emergency Services SoS229 Operating Control on Assets - Department Of Fire & Emergency Services SoS229 Operating Grant Subsidies & Contributions - State Emergency Services SoS229 Other Expenditure - Admin Costs Distributed - Department Of Fire & Emergency Services SoS3210 Interest Revenue - Loan (L123) Interest Expense Reimburse - Department Of Fire & Emergency Services SoS329 Other Revenue - Reimbursement : SES Property & Vehicle Insurance and Registration - Department Of Fire & Emergency: ire Prevention Operating Expenditure Sol1254 Materials and Contracts - Fire Mitigation Programme - Fire Prevention Sol1264 Materials and Contracts - Fire Fighting Equipment - Fire Prevention Sol1264 Materials and Contracts - Fire Fighting Equipment - Fire Prevention Sol1264 Materials and Contracts - Fire Fighting Equipment - Fire Prevention Sol1264 Materials and Contracts - Vorkers Compensation Insurance - Other Law Order & Public Safety Sol3216 Employee Costs - Safaries - Other Law Order & Public Safety Sol326 Materials and Contracts - Community Safety Projects - Other Law Order & Public Safety Sol3279 Materials and Contracts - Vehicle Impounding - Other Law Order & Public Safety Sol3299 Deprec		\$34,6
Sos393 Capital Income - Self Supporting Loan Income (Principal): SES Shed (123) - Department Of Fire & Emergency Services SoS217 Materials and Contracts - Emergency Management - Department of Fire & Emergency Services SoS2218 Materials and Contracts - Emergency Management - Department of Fire & Emergency Services SoS2218 Materials and Contracts - Emergency Management - Department of Fire & Emergency Services SoS229 Obereciation on Assets - Department of Fire & Emergency Services SoS229 Obereciation on Assets - Department of Fire & Emergency Services SoS229 Obereciation on Assets - Department of Fire & Emergency Services SoS229 Other Expenditure - Admin Costs Distributed - Department Of Fire & Emergency Services SoS229 Other Expenditure - Admin Costs Distributed - Department Of Fire & Emergency Services SoS231 Operating Grants Subsidies & Contributions - State Emergency Services Operating Grant - Department Of Fire & Emergency Services SoS321 Other Revenue - Loan (L123) Interest Expense Reimburse Department Of Fire & Emergency Services SoS329 Other Revenue - Reimbursement : SES Property & Vehicle Insurance and Registration - Department Of Fire & Emergency : Irie Prevention Sol1264 Materials and Contracts - Fire Mitigation Programme - Fire Prevention Sol1264 Materials and Contracts - Fire Mitigation Programme - Fire Prevention Sol1264 Materials and Contracts - Fire Mitigation Programme - Fire Prevention Sol1264 Materials and Contracts - Fire Fighting Equipment - Fire Prevention Sol1264 Department of Sol1264 Materials and Contracts - Fire Mitigation Programme - Fire Prevention Sol1264 Department of Sol1264 Sol1265 Sol1	505498 Capital Expenditure - Repayment of Debentures - Loan Principal Payments: SES Shed (123) - Department Of Fire & Emerge	\$34,
Operating Expenditure  505221 Materials and Contracts - SES Operating - Department of Fire & Emergency Services 5052218 Materials and Contracts - Emergency Management - Department of Fire & Emergency Services 505231 Insurance - SES Property & Vehicle Insurance & Registration Recovery - Department of Fire & Emergency Services 505290 Departedation on Assets - Department of Fire & Emergency Services 505290 Properciation on Assets - Department of Fire & Emergency Services 505290 Properciation on Assets - Department of Fire & Emergency Services 505290 Properciation on Assets - Department of Fire & Emergency Services 505290 Proper Expenditure - Admin Costs Distribution - State Emergency Services Operating Grant - Department of Fire & Emergency Services 505317 Operating Grants Subsidies & Contributions - State Emergency Services Operating Grant - Department of Fire & Emergency Services 505320 Other Revenue - Reimbursement : SES Property & Vehicle Insurance and Registration - Department of Fire & Emergency: ire Prevention 501257 Materials and Contracts - Fire Mitigation Programme - Fire Prevention 501264 Materials and Contracts - Fire Flighting Equipment - Fire Prevention 501264 Materials and Contracts - Fire Flighting Equipment - Fire Prevention 501264 Materials and Contracts - Fire Flighting Equipment - Fire Prevention 501264 Materials and Contracts - Superannuation - Other Law Order & Public Safety 503201 Employee Costs - Workers Compensation Insurance - Other Law Order & Public Safety 503211 Employee Costs - Superannuation - Other Law Order & Public Safety 503221 Materials and Contracts - Vehicle Impounding - Other Law Order & Public Safety 50327 Materials and Contracts - Vehicle Impounding - Other Law Order & Public Safety 503290 Other Expenditure - Admin Costs Distributed - Other Law Order & Public Safety 503290 Other Expenditure - Admin Costs Distributed - Other Law Order & Public Safety 503290 Other Expenditure - Admin Costs Distributed - Other Law Order & Public Safety 503290 Other Expenditure 704280 Materials	Capital Income	\$34,
Operating Expenditure  505221 Materials and Contracts - SES Operating - Department of Fire & Emergency Services 5052218 Materials and Contracts - Emergency Management - Department of Fire & Emergency Services 505231 Insurance - SES Property & Vehicle Insurance & Registration Recovery - Department of Fire & Emergency Services 505290 Departedation on Assets - Department of Fire & Emergency Services 505290 Properciation on Assets - Department of Fire & Emergency Services 505290 Properciation on Assets - Department of Fire & Emergency Services 505290 Properciation on Assets - Department of Fire & Emergency Services 505290 Proper Expenditure - Admin Costs Distribution - State Emergency Services Operating Grant - Department of Fire & Emergency Services 505317 Operating Grants Subsidies & Contributions - State Emergency Services Operating Grant - Department of Fire & Emergency Services 505320 Other Revenue - Reimbursement : SES Property & Vehicle Insurance and Registration - Department of Fire & Emergency: ire Prevention 501257 Materials and Contracts - Fire Mitigation Programme - Fire Prevention 501264 Materials and Contracts - Fire Flighting Equipment - Fire Prevention 501264 Materials and Contracts - Fire Flighting Equipment - Fire Prevention 501264 Materials and Contracts - Fire Flighting Equipment - Fire Prevention 501264 Materials and Contracts - Superannuation - Other Law Order & Public Safety 503201 Employee Costs - Workers Compensation Insurance - Other Law Order & Public Safety 503211 Employee Costs - Superannuation - Other Law Order & Public Safety 503221 Materials and Contracts - Vehicle Impounding - Other Law Order & Public Safety 50327 Materials and Contracts - Vehicle Impounding - Other Law Order & Public Safety 503290 Other Expenditure - Admin Costs Distributed - Other Law Order & Public Safety 503290 Other Expenditure - Admin Costs Distributed - Other Law Order & Public Safety 503290 Other Expenditure - Admin Costs Distributed - Other Law Order & Public Safety 503290 Other Expenditure 704280 Materials	·	\$34,
505217 Materials and Contracts - SES Operating - Department of Fire & Emergency Services 505218 Materials and Contracts - Emergency Management - Department of Fire & Emergency Services 505290 Depreciation on Assets - Department Of Fire & Emergency Services 505290 Depreciation on Assets - Department Of Fire & Emergency Services 505290 Depreciation on Assets - Department Of Fire & Emergency Services 505297 Other Expenditure - Admin Costs Distributed - Department Of Fire & Emergency Services 505299 Other Expenditure - Admin Costs Distributed - Department Of Fire & Emergency Services 505317 Operating Grants Subsidies & Contributions - State Emergency Services Operating Grant - Department Of Fire & Emergency Services 505317 Operating Grants Subsidies & Contributions - State Emergency Services Operating Grant - Department Of Fire & Emergency Services 505392 Other Revenue - Loan (L123) Interest Expense Reimburse Department Of Fire & Emergency Services 505392 Other Revenue - Reimbursement : SES Property & Vehicle Insurance and Registration - Department Of Fire & Emergency: ire Prevention  Operating Expenditure 501257 Materials and Contracts - Fire Mitigation Programme - Fire Prevention 501264 Materials and Contracts - Fire Mitigation Programme - Fire Prevention 501264 Materials and Contracts - Fire Fighting Equipment - Fire Prevention 503106 Employee Costs - Workers Compensation Insurance - Other Law Order & Public Safety 503201 Employee Costs - Superannuation - Other Law Order & Public Safety 503211 Employee Costs - Superannuation - Other Law Order & Public Safety 503215 Employee Costs - Community Safety Projects - Other Law Order & Public Safety 503226 Materials and Contracts - Vehicle Impounding - Other Law Order & Public Safety 503227 Materials and Contracts - Vehic Impounding - Other Law Order & Public Safety 503229 Ober Expenditure - Admin Costs Distributed - Other Law Order & Public Safety 503290 Ober Expenditure - Admin Costs Distributed - Other Law Order & Public Safety 503331 Fees & Charges: Regulatory - P		\$198,
S05218 Materials and Contracts - Emergency Management - Department of Fire & Emergency Services		\$73,
\$ 505231 Insurance - \$CS Property & Vehicle Insurance & Registration Recovery - Department Of Fire & Emergency Services \$ 505290 Depreciation on Assets - Department of Fire & Emergency Services \$ 505297 Interest Expense - Loan Interest Payments : \$ES Sned (123) - Department of Fire & Emergency Services \$ 505297 Interest Expense - Loan Interest Payments : \$ES Sned (123) - Department of Fire & Emergency Services \$ 505397 Operating from Costs Distributed - Department of Fire & Emergency Services Operating Grant - Department of Fire & Emergency \$ 505317 Operating Grants Subsidies & Contributions - State Emergency Services Operating Grant - Department of Fire & Emergency \$ 505317 Operating Grants Subsidies & Contributions - State Emergency Services Operating Grant - Department of Fire & Emergency \$ 505330 Other Revenue - Reimbursement : \$ 5ES Property & Vehicle Insurance and Registration - Department of Fire & Emergency : \$ 105300 Other Revenue - Reimbursement : \$ 105300 Other Revenue - Reimbursement : \$ 105300 Other Expenditure - Admin Costs Distributed - Other Law Order & Public Safety \$ 105300 Other Revenue - Sale of Impounded Vehicle Charges - Other Law Order & Public Safety \$ 105300 Other Revenue - Sale of Impounded Vehicle Charges - Other Law Order & Public Safety \$ 105300 Other Revenue - Sale of Impounded Vehicle Charges - Other Law Order & Public Safety \$ 105300 Other Revenue - Sale of Impounded Other Expenditure \$ 105300 Oth		\$50,
S05290 Depreciation on Assets - Department Of Fire & Emergency Services		\$4,
S05297 Interest Expense - Loan Interest Payments : SES Shed (123) - Department Of Fire & Emergency Services 505299 Other Expenditure - Admin Costs Distributed - Oepartment Of Fire & Emergency Services 0perating income 505317 Operating Grants Subsidies & Contributions - State Emergency Services Operating Grant - Department Of Fire & Emergen 505320 Other Revenue - Loan (L123) Interest Expense Reimburse Department Of Fire & Emergency Services 505392 Other Revenue - Reimbursement : SES Property & Vehicle Insurance and Registration - Department Of Fire & Emergency : ire Prevention 000000000000000000000000000000000000		\$37,
So5299 Other Expenditure - Admin Costs Distributed - Department Of Fire & Emergency Services Operating Income So5310 Interest Revenue - Loan (L123) Interest Expense Reimburse Department Of Fire & Emergency Services So5320 Interest Revenue - Reimbursement : SES Property & Vehicle Insurance and Registration - Department Of Fire & Emergency: ire Prevention Operating Expenditure So11257 Materials and Contracts - Fire Mitigation Programme - Fire Prevention So11264 Materials and Contracts - Fire Mitigation Programme - Fire Prevention So11264 Materials and Contracts - Fire Fighting Equipment - Fire Prevention So11264 Materials and Contracts - Fire Fighting Equipment - Fire Prevention So11264 Materials and Contracts - Fire Fighting Equipment - Fire Prevention So11265 Mitigate Expenditure So1366 Employee Costs - Solaries - Other Law Order & Public Safety So13016 Employee Costs - Solaries - Other Law Order & Public Safety So13011 Employee Costs - Solaries - Other Law Order & Public Safety So13215 Employee Costs - Fringe Benefits Tax - Other Law Order & Public Safety So13265 Materials and Contracts - Community Safety Projects - Other Law Order & Public Safety So13274 Materials and Contracts - Community Safety Projects - Other Law Order & Public Safety So13275 Materials and Contracts - CCTV Maintenance - Other Law Order & Public Safety So13276 Materials and Contracts - CCTV Maintenance - Other Law Order & Public Safety So13290 Depreciation on Assets - Other Law Order & Public Safety So13331 Fees & Charges: Discretionary - Impounded Vehicle Charges - Other Law Order & Public Safety So13325 Morder Expenditure - Admin Costs Distributed - Other Law Order & Public Safety So13331 Fees & Charges: Regulatory - Parking Fines & Penalties - Parking Facilities So13332 Other Revenue - Sale of Impounded Items - Other Law Order & Public Safety So13333 Fees & Charges: Regulatory - Parking Fines & Penalties - Parking Facilities So13333 Other Revenue - Sale of Impounded Items - Other Law Order & Public Safety So13333 Tees & Charges: Regu	·	\$10,
Operating Income  505317 Operating Grants Subsidies & Contributions - State Emergency Services Operating Grant - Department Of Fire & Emergen 505320 Other Revenue - Loan (L123) Interest Expense Reimburse Department Of Fire & Emergency Services 505320 Other Revenue - Reimbursement : SES Property & Vehicle Insurance and Registration - Department Of Fire & Emergency: ire Prevention  Operating Expenditure 501257 Materials and Contracts - Fire Mitigation Programme - Fire Prevention 501264 Materials and Contracts - Fire Flighting Equipment - Fire Prevention 501264 Materials and Contracts - Fire Flighting Equipment - Fire Prevention 501264 Materials and Contracts - Fire Flighting Equipment - Fire Prevention 501265 Materials and Contracts - Fire Flighting Equipment - Fire Prevention 501264 Materials and Contracts - Superannuation - Other Law Order & Public Safety 503201 Employee Costs - Workers Compensation Insurance - Other Law Order & Public Safety 503215 Employee Costs - Superannuation - Other Law Order & Public Safety 503216 Materials and Contracts - Community Safety Projects - Other Law Order & Public Safety 503265 Materials and Contracts - Vehicle Impounding - Other Law Order & Public Safety 503271 Materials and Contracts - Recovery of Plant Operating Costs - Other Law Order & Public Safety 503272 Materials and Contracts - CCTV Maintenance - Other Law Order & Public Safety 503299 Other Expenditure - Admin Costs Distributed - Other Law Order & Public Safety 5033230 Depreciation on Assets - Other Law Order & Public Safety 503332 Other Revenue - Sale of Impounded Vehicle Charges - Other Law Order & Public Safety 503332 Other Revenue - Sale of Impounded Vehicle Charges - Other Law Order & Public Safety 503332 Other Revenue - Sale of Impounded Vehicle Charges - Other Law Order & Public Safety 503332 Other Revenue - Sale of Impounded Vehicle Charges - Other Law Order & Public Safety 503333 Operating Expenditure 704280 Materials and Contracts - Foreshore Rehabilitation - Environmental Health 60perating Expenditure 70		\$22,
505317 Operating Grants Subsidies & Contributions - State Emergency Services Operating Grant - Department Of Fire & Emergency 505320 Interest Revenue - Loan (L123) Interest Expense Reimburse Department Of Fire & Emergency Services 505392 Other Revenue - Reimbursement : SES Property & Vehicle Insurance and Registration - Department Of Fire & Emergency: irie Prevention  Operating Expenditure  501257 Materials and Contracts - Fire Mitigation Programme - Fire Prevention  Stolta Materials and Contracts - Fire Fighting Equipment - Fire Prevention  Sther Law Order & Public Safety  Sponsific Employee Costs - Fire Fighting Equipment - Fire Prevention  Sther Law Order & Public Safety  Sponsific Employee Costs - Workers Compensation Insurance - Other Law Order & Public Safety  Sponsific Employee Costs - Superannuation - Other Law Order & Public Safety  Sponsific Employee Costs - Firinge Benefits Tax - Other Law Order & Public Safety  Sponsific Employee Costs - Firinge Benefits Tax - Other Law Order & Public Safety  Sponsific Employee Costs - Firinge Benefits Tax - Other Law Order & Public Safety  Sponsific Employee Costs - Firinge Benefits Tax - Other Law Order & Public Safety  Sponsific Employee Costs - Firinge Benefits Tax - Other Law Order & Public Safety  Sponsific Employee Costs - Firinge Benefits Tax - Other Law Order & Public Safety  Sponsific Employee Costs - Firinge Benefits Tax - Other Law Order & Public Safety  Sponsific Employee Costs - Firinge Benefits Tax - Other Law Order & Public Safety  Sponsific Employee Costs - Firinge Benefits Tax - Other Law Order & Public Safety  Sponsific Employee Costs - Firinge Benefits Tax - Other Law Order & Public Safety  Sponsific Employee Costs - Firinge Benefits Tax - Other Law Order & Public Safety  Sponsific Employee Costs - Firinge Benefits Tax - Other Law Order & Public Safety  Sponsific Employee Costs - Firinge Benefits Tax - Other Law Order & Public Safety  Sponsific Employee Costs - Firinge Benefits Tax - Other Law Order & Public Safety  Sponsific Employee Costs -		\$87,
505320 Interest Revenue - Loan (L123) Interest Expense Reimburse Department Of Fire & Emergency Services 505392 Other Revenue - Reimbursement : SES Property & Vehicle Insurance and Registration - Department Of Fire & Emergency : ire Prevention  Operating Expenditure  501257 Materials and Contracts - Fire Mitigation Programme - Fire Prevention  501264 Materials and Contracts - Fire Fighting Equipment - Fire Prevention  Suther Law Order & Public Safety  Operating Expenditure  \$03160 Employee Costs - Workers Compensation Insurance - Other Law Order & Public Safety  503101 Employee Costs - Superanuation - Other Law Order & Public Safety  503201 Employee Costs - Superanuation - Other Law Order & Public Safety  503215 Employee Costs - Superanuation - Other Law Order & Public Safety  503215 Employee Costs - Fringe Benefits Tax - Other Law Order & Public Safety  503264 Materials and Contracts - Community Safety Projects - Other Law Order & Public Safety  503275 Materials and Contracts - Vehicle Impounding - Other Law Order & Public Safety  503271 Materials and Contracts - Recovery of Plant Operating Costs - Other Law Order & Public Safety  503290 Depreciation on Assets - Other Law Order & Public Safety  503290 Other Expenditure - Admin Costs Distributed - Other Law Order & Public Safety  5033331 Tess & Charges: Discretionary - Impounded Vehicle Charges - Other Law Order & Public Safety  503331 Fees & Charges: Discretionary - Impounded Vehicle Charges - Other Law Order & Public Safety  503331 Fees & Charges: Regulatory - Parking Fines & Penalties - Parking Facilities  60464 Preventing Income  503331 Fees & Charges: Regulatory - Parking Fines & Penalties - Parking Facilities  60474 Preventing Income  504324 Fees & Charges: Regulatory - Parking Fines & Penalties - Parking Facilities  60474 Preventing Income  504334 Fees & Charges: Regulatory - Parking Fines & Penalties - Parking Facilities  60474 Preventing Income  504334 Preventing Income  504334 Preventing Income  504334 Preventing Income  504334 Preventing Income  5	• •	\$73,
505392 Other Revenue - Reimbursement : SES Property & Vehicle Insurance and Registration - Department Of Fire & Emergency: ire Prevention  Operating Expenditure  501257 Materials and Contracts - Fire Mitigation Programme - Fire Prevention  Stote4 Materials and Contracts - Fire Fighting Equipment - Fire Prevention  Stote5 Materials and Contracts - Fire Fighting Equipment - Fire Prevention  Stote Law Order & Public Safety  Spanial Expenditure  \$03160 Employee Costs - Workers Compensation Insurance - Other Law Order & Public Safety  \$03201 Employee Costs - Superannuation - Other Law Order & Public Safety  \$03211 Employee Costs - Superannuation - Other Law Order & Public Safety  \$03212 Employee Costs - Superannuation - Other Law Order & Public Safety  \$03232 Employee Costs - Superannuation - Other Law Order & Public Safety  \$032325 Materials and Contracts - Community Safety Projects - Other Law Order & Public Safety  \$03265 Materials and Contracts - Community Safety Projects - Other Law Order & Public Safety  \$03271 Materials and Contracts - CCTV Maintenance - Other Law Order & Public Safety  \$03272 Materials and Contracts - CCTV Maintenance - Other Law Order & Public Safety  \$03290 Depreciation on Assets - Other Law Order & Public Safety  \$03290 Depreciation on Assets - Other Law Order & Public Safety  \$03290 Other Expenditure - Admin Costs Distributed - Other Law Order & Public Safety  \$03331 Fees & Charges: Discretionary - Impounded Vehicle Charges - Other Law Order & Public Safety  \$0320 Depreciating Income  \$03332 Other Revenue - Sale of Impounded Items - Other Law Order & Public Safety  \$0424 Fees & Charges: Regulatory - Parking Fines & Penalties - Parking Facilities  \$04324 Fees & Charges: Regulatory - Parking Fines & Penalties - Parking Facilities  \$04324 Fees & Charges: Regulatory - Parking Fines & Penalties - Parking Facilities  \$043324 Fees & Charges: Regulatory - Parking Fines & Penalties - Parking Facilities  \$043324 Fees & Charges: Regulatory - Parking Fines & Penalties - Parking Facilities  \$04445		\$9,
ire Prevention  Operating Expenditure  501257 Materials and Contracts - Fire Mitigation Programme - Fire Prevention  501264 Materials and Contracts - Fire Fighting Equipment - Fire Prevention  701264 Materials and Contracts - Fire Fighting Equipment - Fire Prevention  701265 Materials and Contracts - Fire Fighting Equipment - Fire Prevention  70276 Surge Expenditure  503160 Employee Costs - Workers Compensation Insurance - Other Law Order & Public Safety  503201 Employee Costs - Salaries - Other Law Order & Public Safety  503201 Employee Costs - Salaries - Other Law Order & Public Safety  503215 Employee Costs - Fringe Benefits Tax - Other Law Order & Public Safety  503264 Materials and Contracts - Community Safety Projects - Other Law Order & Public Safety  503275 Materials and Contracts - Vehicle Impounding - Other Law Order & Public Safety  503272 Materials and Contracts - Recovery of Plant Operating Costs - Other Law Order & Public Safety  503272 Materials and Contracts - CCTV Maintenance - Other Law Order & Public Safety  503290 Depreciation on Assets - Other Law Order & Public Safety  503290 Other Expenditure - Admin Costs Distributed - Other Law Order & Public Safety  503331 Fees & Charges: Discretionary - Impounded Vehicle Charges - Other Law Order & Public Safety  503332 Other Revenue - Sale of Impounded Items - Other Law Order & Public Safety  503331 Fees & Charges: Discretionary - Impounded Vehicle Charges - Other Law Order & Public Safety  503424 Fees & Charges: Regulatory - Parking Fines & Penalties - Parking Facilities  604242 Fees & Charges: Regulatory - Parking Fines & Penalties - Parking Facilities  604245 Fees & Charges: Regulatory - Parking Fines & Penalties - Parking Facilities  604246 Fees & Charges: Regulatory - Parking Fines & Penalties - Parking Facilities  604360 Materials and Contracts - Animal Control Program - Aboriginal Health Officer  704280 Materials and Contracts - Foreshore Rehabilitation - Environmental Health  60460 Operating Forants Subsidies & Contributions - Contributions:		\$4,
Operating Expenditure  S01257 Materials and Contracts - Fire Mitigation Programme - Fire Prevention  S01264 Materials and Contracts - Fire Mitigation Programme - Fire Prevention  Sther Law Order & Public Safety  Spoparting Expenditure  S03160 Employee Costs - Workers Compensation Insurance - Other Law Order & Public Safety  S03201 Employee Costs - Salaries - Other Law Order & Public Safety  S03211 Employee Costs - Superannuation - Other Law Order & Public Safety  S03211 Employee Costs - Superannuation - Other Law Order & Public Safety  S03213 Employee Costs - Fringe Benefits Tax - Other Law Order & Public Safety  S03213 Materials and Contracts - Community Safety Projects - Other Law Order & Public Safety  S03265 Materials and Contracts - Vehicle Impounding - Other Law Order & Public Safety  S03272 Materials and Contracts - Vehicle Impounding - Other Law Order & Public Safety  S03272 Materials and Contracts - Recovery of Plant Operating Costs - Other Law Order & Public Safety  S03290 Depreciation on Assets - Other Law Order & Public Safety  S03290 Depreciation on Assets - Other Law Order & Public Safety  S03290 Other Expenditure - Admin Costs Distributed - Other Law Order & Public Safety  Operating Income  S03331 Fees & Charges: Discretionary - Impounded Vehicle Charges - Other Law Order & Public Safety  S03332 Other Revenue - Sale of Impounded Items - Other Law Order & Public Safety  sarking Facilities  Operating Income  S04324 Fees & Charges: Regulatory - Parking Fines & Penalties - Parking Facilities  Operating Expenditure  704280 Materials and Contracts - Animal Control Program - Aboriginal Health Officer  **Normonental Health**  Operating Expenditure  704280 Materials and Contracts - Foreshore Rehabilitation - Environmental Health  Operating Income  803330 Operating Grants Subsidies & Contributions - Contributions: Foreshore Rehabilitation - Environmental Health  **S04300 Operating Grants Subsidies & Contributions - Contributions: Foreshore Rehabilitation - Environmental Health		\$56,
S01257 Materials and Contracts - Fire Mitigation Programme - Fire Prevention S01264 Materials and Contracts - Fire Fighting Equipment - Fire Prevention S01264 Materials and Contracts - Fire Fighting Equipment - Fire Prevention S01266 Materials and Contracts - Fire Fighting Equipment - Fire Prevention S01260 Employee Costs - Workers Compensation Insurance - Other Law Order & Public Safety S03201 Employee Costs - Salaries - Other Law Order & Public Safety S03211 Employee Costs - Superannuation - Other Law Order & Public Safety S03215 Employee Costs - Firinge Benefits Tax - Other Law Order & Public Safety S03264 Materials and Contracts - Community Safety Projects - Other Law Order & Public Safety S03265 Materials and Contracts - Vehicle Impounding - Other Law Order & Public Safety S03271 Materials and Contracts - Recovery of Plant Operating Costs - Other Law Order & Public Safety S03272 Materials and Contracts - CCTV Maintenance - Other Law Order & Public Safety S03290 Depreciation on Assets - Other Law Order & Public Safety S03299 Other Expenditure - Admin Costs Distributed - Other Law Order & Public Safety S03329 Other Expenditure - Admin Costs Distributed - Other Law Order & Public Safety S03332 Other Revenue - Sale of Impounded Vehicle Charges - Other Law Order & Public Safety S03332 Other Revenue - Sale of Impounded Items - Other Law Order & Public Safety S03332 Other Revenue - Sale of Impounded Items - Other Law Order & Public Safety S04324 Fees & Charges: Regulatory - Parking Fines & Penalties - Parking Facilities S04324 Fees & Charges: Regulatory - Parking Fines & Penalties - Parking Facilities S04324 Fees & Charges: Regulatory - Parking Fines & Penalties - Parking Facilities S04324 Fees & Charges: Regulatory - Parking Fines & Penalties - Parking Facilities S04324 Fees & Charges: Regulatory - Parking Fines & Penalties - Parking Facilities S04325 Fees & Charges: Regulatory - Parking Fines & Penalties - Parking Facilities S04326 Materials and Contracts - Foreshore Rehabilitation - Environmental Health S04280		\$56,
Solacid Materials and Contracts - Fire Fighting Equipment - Fire Prevention  Sther Law Order & Public Safety  Solation Employee Costs - Workers Compensation Insurance - Other Law Order & Public Safety  Solation Employee Costs - Salaries - Other Law Order & Public Safety  Solation Employee Costs - Salaries - Other Law Order & Public Safety  Solati Employee Costs - Superannuation - Other Law Order & Public Safety  Solati Employee Costs - Fringe Benefits Tax - Other Law Order & Public Safety  Solati Employee Costs - Fringe Benefits Tax - Other Law Order & Public Safety  Solati Employee Costs - Fringe Benefits Tax - Other Law Order & Public Safety  Solati Employee Costs - Fringe Benefits Tax - Other Law Order & Public Safety  Solati Materials and Contracts - Vehicle Impounding - Other Law Order & Public Safety  Solati Materials and Contracts - Vehicle Impounding - Other Law Order & Public Safety  Solati Materials and Contracts - CCTV Maintenance - Other Law Order & Public Safety  Solation Depreciation on Assets - Other Law Order & Public Safety  Solation Depreciation on Assets - Other Law Order & Public Safety  Solation Depreciation On Assets - Other Law Order & Public Safety  Solation Depreciation On Assets - Other Law Order & Public Safety  Solation Depreciation Depreciation On Assets - Other Law Order & Public Safety  Solation Depreciation On Assets - Other Law Order & Public Safety  Solation Depreciation Depreciation On Assets - Other Law Order & Public Safety  Solation Depreciation Depreciation On Assets - Other Law Order & Public Safety  Solation Depreciation Depreciation Depreciation Order & Public Safety  Solation Depreciation Depreciation Depreciation Order & Public Safety  Solation Depreciation		\$51,
Operating Expenditure  Signature	· · · · · · · · · · · · · · · · · · ·	\$5,
Operating Expenditure  503160 Employee Costs - Workers Compensation Insurance - Other Law Order & Public Safety  503201 Employee Costs - Salaries - Other Law Order & Public Safety  503201 Employee Costs - Superannuation - Other Law Order & Public Safety  503215 Employee Costs - Superannuation - Other Law Order & Public Safety  503215 Employee Costs - Fringe Benefits Tax - Other Law Order & Public Safety  503264 Materials and Contracts - Community Safety Projects - Other Law Order & Public Safety  503265 Materials and Contracts - Vehicle Impounding - Other Law Order & Public Safety  503271 Materials and Contracts - Recovery of Plant Operating Costs - Other Law Order & Public Safety  503272 Materials and Contracts - CCTV Maintenance - Other Law Order & Public Safety  503290 Depreciation on Assets - Other Law Order & Public Safety  503290 Other Expenditure - Admin Costs Distributed - Other Law Order & Public Safety  Operating Income  503331 Fees & Charges: Discretionary - Impounded Vehicle Charges - Other Law Order & Public Safety  Operating Income  504324 Fees & Charges: Regulatory - Parking Fines & Penalties - Parking Facilities  Operating Income  504324 Fees & Charges: Regulatory - Parking Fines & Penalties - Parking Facilities  Operating Expenditure  704280 Materials and Contracts - Animal Control Program - Aboriginal Health Officer  705280 Materials and Contracts - Foreshore Rehabilitation - Environmental Health  Operating Expenditure  705280 Materials and Contracts - Foreshore Rehabilitation - Environmental Health  Operating Income  705280 Materials and Contracts - Foreshore Rehabilitation - Environmental Health  Operating Income  705280 Materials and Contracts - Foreshore Rehabilitation - Environmental Health		\$477,
503160 Employee Costs - Workers Compensation Insurance - Other Law Order & Public Safety 503201 Employee Costs - Salaries - Other Law Order & Public Safety 503211 Employee Costs - Superannuation - Other Law Order & Public Safety 503215 Employee Costs - Fringe Benefits Tax - Other Law Order & Public Safety 503264 Materials and Contracts - Community Safety Projects - Other Law Order & Public Safety 503265 Materials and Contracts - Vehicle Impounding - Other Law Order & Public Safety 503271 Materials and Contracts - Recovery of Plant Operating Costs - Other Law Order & Public Safety 503272 Materials and Contracts - CCTV Maintenance - Other Law Order & Public Safety 503290 Depreciation on Assets - Other Law Order & Public Safety 503290 Depreciation on Assets - Other Law Order & Public Safety 503290 Other Expenditure - Admin Costs Distributed - Other Law Order & Public Safety 603329 Other Expenditure - Admin Costs Distributed - Other Law Order & Public Safety 603332 Other Revenue - Sale of Impounded Vehicle Charges - Other Law Order & Public Safety 503332 Other Revenue - Sale of Impounded Items - Other Law Order & Public Safety 60424 Fees & Charges: Discretionary - Impounded Vehicle Charges - Other Law Order & Public Safety 60424 Fees & Charges: Regulatory - Parking Fines & Penalties - Parking Facilities 60424 Fees & Charges: Regulatory - Parking Fines & Penalties - Parking Facilities 60424 Fees & Charges: Regulatory - Parking Fines & Penalties - Parking Facilities 60424 Fees & Charges: Regulatory - Parking Fines & Penalties - Parking Facilities 60425 Fees & Charges: Regulatory - Parking Fines & Penalties - Parking Facilities 60426 Fees & Charges: Regulatory - Parking Fines & Penalties - Parking Facilities 60427 Fees & Charges: Regulatory - Parking Fines & Penalties - Parking Facilities 60427 Fees & Charges: Regulatory - Parking Fines & Penalties - Parking Facilities 60428 Fees & Charges: Regulatory - Parking Fines & Penalties - Parking Facilities 60428 Fees & Charges: Regulatory - Parking Fines & Penalties - Parkin	•	\$497,
503201 Employee Costs - Salaries - Other Law Order & Public Safety 503211 Employee Costs - Superannuation - Other Law Order & Public Safety 503215 Employee Costs - Fringe Benefits Tax - Other Law Order & Public Safety 50326 Materials and Contracts - Community Safety Projects - Other Law Order & Public Safety 503265 Materials and Contracts - Vehicle Impounding - Other Law Order & Public Safety 503271 Materials and Contracts - Recovery of Plant Operating Costs - Other Law Order & Public Safety 503272 Materials and Contracts - CCTV Maintenance - Other Law Order & Public Safety 503279 Depreciation on Assets - Other Law Order & Public Safety 503290 Depreciation on Assets - Other Law Order & Public Safety 503299 Other Expenditure - Admin Costs Distributed - Other Law Order & Public Safety  Operating Income 503331 Fees & Charges: Discretionary - Impounded Vehicle Charges - Other Law Order & Public Safety 503320 Other Revenue - Sale of Impounded Items - Other Law Order & Public Safety  arking Facilities Operating Income 504324 Fees & Charges: Regulatory - Parking Fines & Penalties - Parking Facilities Operating Expenditure 704280 Materials and Contracts - Animal Control Program - Aboriginal Health Officer Invironmental Health Operating Expenditure 704280 Materials and Contracts - Foreshore Rehabilitation - Environmental Health Operating Income 705280 Materials and Contracts - Foreshore Rehabilitation - Environmental Health Operating Grants Subsidies & Contributions : Foreshore Rehabilitation - Environmental Health Operating Grants Subsidies & Contributions - Contributions : Foreshore Rehabilitation - Environmental Health Operating Grants Subsidies & Contributions - Contributions : Foreshore Rehabilitation - Environmental Health	• • •	\$2,
503211 Employee Costs - Superannuation - Other Law Order & Public Safety 503215 Employee Costs - Fringe Benefits Tax - Other Law Order & Public Safety 503264 Materials and Contracts - Community Safety Projects - Other Law Order & Public Safety 503265 Materials and Contracts - Vehicle Impounding - Other Law Order & Public Safety 503271 Materials and Contracts - Recovery of Plant Operating Costs - Other Law Order & Public Safety 503272 Materials and Contracts - CCTV Maintenance - Other Law Order & Public Safety 503290 Depreciation on Assets - Other Law Order & Public Safety 503290 Other Expenditure - Admin Costs Distributed - Other Law Order & Public Safety  Operating Income 503331 Fees & Charges: Discretionary - Impounded Vehicle Charges - Other Law Order & Public Safety 503329 Other Revenue - Sale of Impounded Items - Other Law Order & Public Safety 503332 Other Revenue - Sale of Impounded Items - Other Law Order & Public Safety 503332 Other Revenue - Sale of Impounded Items - Other Law Order & Public Safety 504324 Fees & Charges: Regulatory - Parking Fines & Penalties - Parking Facilities 604324 Fees & Charges: Regulatory - Parking Fines & Penalties - Parking Facilities 604324 Fees & Charges: Regulatory - Parking Fines & Penalties - Parking Facilities 604324 Materials and Contracts - Animal Control Program - Aboriginal Health Officer 604324 Materials and Contracts - Foreshore Rehabilitation - Environmental Health 605280 Materials and Contracts - Foreshore Rehabilitation - Environmental Health 606290 Materials and Contracts - Foreshore Rehabilitation - Environmental Health 705280 Materials and Contracts - Foreshore Rehabilitation - Environmental Health 705280 Materials and Contracts - Foreshore Rehabilitation - Environmental Health		\$94,
503215 Employee Costs - Fringe Benefits Tax - Other Law Order & Public Safety 503264 Materials and Contracts - Community Safety Projects - Other Law Order & Public Safety 503265 Materials and Contracts - Vehicle Impounding - Other Law Order & Public Safety 503271 Materials and Contracts - Recovery of Plant Operating Costs - Other Law Order & Public Safety 503272 Materials and Contracts - CCTV Maintenance - Other Law Order & Public Safety 503290 Depreciation on Assets - Other Law Order & Public Safety 503299 Other Expenditure - Admin Costs Distributed - Other Law Order & Public Safety  Operating Income 503331 Fees & Charges: Discretionary - Impounded Vehicle Charges - Other Law Order & Public Safety 503332 Other Revenue - Sale of Impounded Items - Other Law Order & Public Safety 503332 Other Revenue - Sale of Impounded Items - Other Law Order & Public Safety 504324 Fees & Charges: Regulatory - Parking Fines & Penalties - Parking Facilities  Operating Income 504324 Fees & Charges: Regulatory - Parking Fines & Penalties - Parking Facilities  Operating Expenditure 704280 Materials and Contracts - Animal Control Program - Aboriginal Health Officer  invironmental Health Operating Expenditure 705280 Materials and Contracts - Foreshore Rehabilitation - Environmental Health Operating Income 705280 Materials and Contracts - Foreshore Rehabilitation - Environmental Health Operating Income 705280 Operating Grants Subsidies & Contributions - Contributions : Foreshore Rehabilitation - Environmental Health		\$8,
503264 Materials and Contracts - Community Safety Projects - Other Law Order & Public Safety 503265 Materials and Contracts - Vehicle Impounding - Other Law Order & Public Safety 503271 Materials and Contracts - Recovery of Plant Operating Costs - Other Law Order & Public Safety 503272 Materials and Contracts - CCTV Maintenance - Other Law Order & Public Safety 503290 Depreciation on Assets - Other Law Order & Public Safety 503290 Other Expenditure - Admin Costs Distributed - Other Law Order & Public Safety  Operating Income 503331 Fees & Charges: Discretionary - Impounded Vehicle Charges - Other Law Order & Public Safety 503332 Other Revenue - Sale of Impounded Items - Other Law Order & Public Safety  Operating Income 504324 Fees & Charges: Regulatory - Parking Fines & Penalties - Parking Facilities  Operating Income 504324 Fees & Charges: Regulatory - Parking Fines & Penalties - Parking Facilities  Operating Expenditure 704280 Materials and Contracts - Animal Control Program - Aboriginal Health Officer  Operating Expenditure 705280 Materials and Contracts - Foreshore Rehabilitation - Environmental Health Operating Expenditure 705280 Materials and Contracts - Foreshore Rehabilitation - Environmental Health Operating Income 705280 Operating Grants Subsidies & Contributions - Contributions : Foreshore Rehabilitation - Environmental Health	• • •	\$1,
503265 Materials and Contracts - Vehicle Impounding - Other Law Order & Public Safety 503271 Materials and Contracts - Recovery of Plant Operating Costs - Other Law Order & Public Safety 503272 Materials and Contracts - CCTV Maintenance - Other Law Order & Public Safety 503290 Depreciation on Assets - Other Law Order & Public Safety 503299 Other Expenditure - Admin Costs Distributed - Other Law Order & Public Safety  Operating Income 503331 Fees & Charges: Discretionary - Impounded Vehicle Charges - Other Law Order & Public Safety 503332 Other Revenue - Sale of Impounded Items - Other Law Order & Public Safety arking Facilities Operating Income 504324 Fees & Charges: Regulatory - Parking Fines & Penalties - Parking Facilities  Operating Health Officer Operating Expenditure 704280 Materials and Contracts - Animal Control Program - Aboriginal Health Officer invironmental Health Operating Expenditure 705280 Materials and Contracts - Foreshore Rehabilitation - Environmental Health Operating Income 705330 Operating Grants Subsidies & Contributions - Contributions : Foreshore Rehabilitation - Environmental Health Inspection & Administration		\$5,
503271 Materials and Contracts - Recovery of Plant Operating Costs - Other Law Order & Public Safety 503272 Materials and Contracts - CCTV Maintenance - Other Law Order & Public Safety 503290 Depreciation on Assets - Other Law Order & Public Safety 503290 Other Expenditure - Admin Costs Distributed - Other Law Order & Public Safety  Operating Income 503331 Fees & Charges: Discretionary - Impounded Vehicle Charges - Other Law Order & Public Safety 503332 Other Revenue - Sale of Impounded Items - Other Law Order & Public Safety arking Facilities Operating Income 504324 Fees & Charges: Regulatory - Parking Fines & Penalties - Parking Facilities Operating Income 504324 Fees & Charges: Regulatory - Parking Fines & Penalties - Parking Facilities Operating Expenditure 704280 Materials and Contracts - Animal Control Program - Aboriginal Health Officer Operating Expenditure 705280 Materials and Contracts - Foreshore Rehabilitation - Environmental Health Operating Income 705280 Materials and Contracts - Foreshore Rehabilitation - Environmental Health Operating Income 705280 Materials and Contracts - Foreshore Rehabilitation - Environmental Health Operating Income 70530 Operating Grants Subsidies & Contributions - Contributions : Foreshore Rehabilitation - Environmental Health	· · · · · · · · · · · · · · · · · · ·	\$25,
503272 Materials and Contracts - CCTV Maintenance - Other Law Order & Public Safety 503290 Depreciation on Assets - Other Law Order & Public Safety 503299 Other Expenditure - Admin Costs Distributed - Other Law Order & Public Safety Operating Income 503331 Fees & Charges: Discretionary - Impounded Vehicle Charges - Other Law Order & Public Safety 503332 Other Revenue - Sale of Impounded Items - Other Law Order & Public Safety arking Facilities Operating Income 504324 Fees & Charges: Regulatory - Parking Fines & Penalties - Parking Facilities Operating Income 504324 Fees & Charges: Regulatory - Parking Fines & Penalties - Parking Facilities Operating Expenditure 704280 Materials and Contracts - Animal Control Program - Aboriginal Health Officer invironmental Health Operating Expenditure 705280 Materials and Contracts - Foreshore Rehabilitation - Environmental Health Operating Income 705300 Operating Grants Subsidies & Contributions - Contributions : Foreshore Rehabilitation - Environmental Health	· · · · · · · · · · · · · · · · · · ·	\$4,
503290 Depreciation on Assets - Other Law Order & Public Safety 503299 Other Expenditure - Admin Costs Distributed - Other Law Order & Public Safety  Operating Income 503331 Fees & Charges: Discretionary - Impounded Vehicle Charges - Other Law Order & Public Safety 503332 Other Revenue - Sale of Impounded Items - Other Law Order & Public Safety  Arking Facilities  Operating Income 504324 Fees & Charges: Regulatory - Parking Fines & Penalties - Parking Facilities  Operating Income 504324 Fees & Charges: Regulatory - Parking Fines & Penalties - Parking Facilities  Operating Expenditure 704280 Materials and Contracts - Animal Control Program - Aboriginal Health Officer  Operating Expenditure 705280 Materials and Contracts - Foreshore Rehabilitation - Environmental Health Operating Income 705330 Operating Grants Subsidies & Contributions - Contributions : Foreshore Rehabilitation - Environmental Health Gelath Inspection & Administration	· · · ·	\$187,
So3299 Other Expenditure - Admin Costs Distributed - Other Law Order & Public Safety  Operating Income  503331 Fees & Charges: Discretionary - Impounded Vehicle Charges - Other Law Order & Public Safety  503332 Other Revenue - Sale of Impounded Items - Other Law Order & Public Safety  arking Facilities  Operating Income  504324 Fees & Charges: Regulatory - Parking Fines & Penalties - Parking Facilities  Sealth  Aboriginal Health Officer  Operating Expenditure  704280 Materials and Contracts - Animal Control Program - Aboriginal Health Officer  invironmental Health  Operating Expenditure  705280 Materials and Contracts - Foreshore Rehabilitation - Environmental Health  Operating Income  705330 Operating Grants Subsidies & Contributions - Contributions : Foreshore Rehabilitation - Environmental Health		\$112,
Operating Income  503331 Fees & Charges: Discretionary - Impounded Vehicle Charges - Other Law Order & Public Safety 503332 Other Revenue - Sale of Impounded Items - Other Law Order & Public Safety  arking Facilities  Operating Income  504324 Fees & Charges: Regulatory - Parking Fines & Penalties - Parking Facilities  dealth  Aboriginal Health Officer  Operating Expenditure  704280 Materials and Contracts - Animal Control Program - Aboriginal Health Officer  invironmental Health  Operating Expenditure  705280 Materials and Contracts - Foreshore Rehabilitation - Environmental Health  Operating Income  705330 Operating Grants Subsidies & Contributions - Contributions: Foreshore Rehabilitation - Environmental Health	·	\$57,
503331 Fees & Charges: Discretionary - Impounded Vehicle Charges - Other Law Order & Public Safety 503332 Other Revenue - Sale of Impounded Items - Other Law Order & Public Safety Parking Facilities  Operating Income 504324 Fees & Charges: Regulatory - Parking Fines & Penalties - Parking Facilities  Idealth Aboriginal Health Officer  Operating Expenditure 704280 Materials and Contracts - Animal Control Program - Aboriginal Health Officer  Operating Expenditure 705280 Materials and Contracts - Foreshore Rehabilitation - Environmental Health Operating Income 705330 Operating Grants Subsidies & Contributions - Contributions : Foreshore Rehabilitation - Environmental Health Gealth Inspection & Administration		\$37, \$20,
503332 Other Revenue - Sale of Impounded Items - Other Law Order & Public Safety Parking Facilities  Operating Income  504324 Fees & Charges: Regulatory - Parking Fines & Penalties - Parking Facilities  Neoriginal Health Officer  Operating Expenditure  704280 Materials and Contracts - Animal Control Program - Aboriginal Health Officer  Invironmental Health Operating Expenditure  705280 Materials and Contracts - Foreshore Rehabilitation - Environmental Health Operating Income  705330 Operating Grants Subsidies & Contributions - Contributions: Foreshore Rehabilitation - Environmental Health	• •	\$20, \$10,
Operating Income 504324 Fees & Charges: Regulatory - Parking Fines & Penalties - Parking Facilities  dealth Aboriginal Health Officer Operating Expenditure 704280 Materials and Contracts - Animal Control Program - Aboriginal Health Officer invironmental Health Operating Expenditure 705280 Materials and Contracts - Foreshore Rehabilitation - Environmental Health Operating Income 705330 Operating Grants Subsidies & Contributions - Contributions : Foreshore Rehabilitation - Environmental Health		\$10, \$10,
Operating Income 504324 Fees & Charges: Regulatory - Parking Fines & Penalties - Parking Facilities  dealth  Aboriginal Health Officer Operating Expenditure 704280 Materials and Contracts - Animal Control Program - Aboriginal Health Officer  invironmental Health Operating Expenditure 705280 Materials and Contracts - Foreshore Rehabilitation - Environmental Health Operating Income 705330 Operating Grants Subsidies & Contributions - Contributions: Foreshore Rehabilitation - Environmental Health Health Inspection & Administration	· · · · · · · · · · · · · · · · · · ·	\$10, \$30,
504324 Fees & Charges: Regulatory - Parking Fines & Penalties - Parking Facilities  **Realth **Realth Officer**  Operating Expenditure  704280 Materials and Contracts - Animal Control Program - Aboriginal Health Officer  **Invironmental Health**  Operating Expenditure  705280 Materials and Contracts - Foreshore Rehabilitation - Environmental Health  Operating Income  705330 Operating Grants Subsidies & Contributions - Contributions : Foreshore Rehabilitation - Environmental Health  **Realth Inspection & Administration**  **Substitute	-	\$30, \$30,
Aboriginal Health Officer  Operating Expenditure  704280 Materials and Contracts - Animal Control Program - Aboriginal Health Officer  Invironmental Health Operating Expenditure  705280 Materials and Contracts - Foreshore Rehabilitation - Environmental Health Operating Income  705330 Operating Grants Subsidies & Contributions - Contributions : Foreshore Rehabilitation - Environmental Health Health Inspection & Administration		
Aboriginal Health Officer  Operating Expenditure  704280 Materials and Contracts - Animal Control Program - Aboriginal Health Officer  Invironmental Health Operating Expenditure  705280 Materials and Contracts - Foreshore Rehabilitation - Environmental Health Operating Income  705330 Operating Grants Subsidies & Contributions - Contributions : Foreshore Rehabilitation - Environmental Health Health Inspection & Administration		\$30,
Operating Expenditure  704280 Materials and Contracts - Animal Control Program - Aboriginal Health Officer  Invironmental Health Operating Expenditure 705280 Materials and Contracts - Foreshore Rehabilitation - Environmental Health Operating Income 705330 Operating Grants Subsidies & Contributions - Contributions : Foreshore Rehabilitation - Environmental Health Health Inspection & Administration		\$1,
704280 Materials and Contracts - Animal Control Program - Aboriginal Health Officer  Invironmental Health  Operating Expenditure  705280 Materials and Contracts - Foreshore Rehabilitation - Environmental Health  Operating Income  705330 Operating Grants Subsidies & Contributions - Contributions : Foreshore Rehabilitation - Environmental Health  Health Inspection & Administration	<del>-</del>	\$1, \$1,
Operating Expenditure 705280 Materials and Contracts - Foreshore Rehabilitation - Environmental Health Operating Income 705330 Operating Grants Subsidies & Contributions - Contributions : Foreshore Rehabilitation - Environmental Health Health Inspection & Administration	• • •	\$1, \$1,
Operating Expenditure 705280 Materials and Contracts - Foreshore Rehabilitation - Environmental Health Operating Income 705330 Operating Grants Subsidies & Contributions - Contributions : Foreshore Rehabilitation - Environmental Health Health Inspection & Administration \$		
705280 Materials and Contracts - Foreshore Rehabilitation - Environmental Health  Operating Income  705330 Operating Grants Subsidies & Contributions - Contributions : Foreshore Rehabilitation - Environmental Health  Health Inspection & Administration		\$45, \$50
Operating Income         705330 Operating Grants Subsidies & Contributions - Contributions : Foreshore Rehabilitation - Environmental Health         Health Inspection & Administration       \$3.00	- · · - · - · - · - · · · · · · ·	\$50,
705330 Operating Grants Subsidies & Contributions - Contributions : Foreshore Rehabilitation - Environmental Health <b>Realth Inspection &amp; Administration</b> \$ 5.		\$50,
Health Inspection & Administration \$	· · · · · ·	\$5,
		\$5,
		\$718,
	Operating Expenditure	\$783,2 \$546,2

702211 Employee Costs - Superannuation - Health Inspection & Administration	\$58,929
702215 Employee Costs - Fringe Benefits Tax - Health Inspection & Administration	\$3,895
702216 Employee Costs - Workers Compensation Insurance - Health Inspection & Administration	\$10,165
702220 Materials and Contracts - Grant Funding Training - Health Inspection & Administration	\$6,255
702241 Materials and Contracts - Office Expenses - Health Inspection & Administration	\$300
702245 Employee Costs - Protective Clothing & Equipment - Health Inspection & Administration	\$500
702254 Materials and Contracts - Publications - Health Inspection & Administration	\$1,000
702262 Materials and Contracts - Subscriptions - Health Inspection & Administration	\$2,000
702270 Materials and Contracts - Recovery of Plant Operating Costs - Health Inspection & Administration	\$42,000
702279 Materials and Contracts - Compliance Sample Testing - Health Inspection & Administration	\$2,000
702280 Materials and Contracts - Sampling Food - Health Inspection & Administration	\$4,600
702281 Materials and Contracts - Water Sampling - Health Inspection & Administration	\$6,000
702289 Materials and Contracts - Minor Equipment - Health Inspection & Administration	\$6,000
702290 Depreciation on Assets - Health Inspection & Administration	\$3,000
702299 Other Expenditure - Admin Costs Distributed - Health Inspection & Administration	\$90,454
Operating Income	\$64,400
702324 Fees & Charges: Regulatory - Licence : Eating House - Health Inspection & Administration	\$30,900
702325 Fees & Charges: Regulatory - Licence: Trading Public Place - Health Inspection & Administration	\$15,000
702326 Fees & Charges: Regulatory - Licence : Lodging House - Health Inspection & Administration	\$2,000
702328 Fees & Charges: Regulatory - Licence: Sewage Apparatus - Health Inspection & Administration	\$13,000
702329 Fees & Charges: Regulatory - Licence : Caravan Parks - Health Inspection & Administration	\$2,500
702330 Fees & Charges: Discretionary - Reimbursement : Various - Health Inspection & Administration	\$1,000
Maternal & Infant Health	\$95,000
Operating Expenditure	\$95,000
701290 Depreciation on Assets - Maternal & Infant Health	\$95,000
Pest Control	\$34,193
Operating Expenditure	\$36,293
703280 Materials and Contracts - Fogger Adulticides Equipment - Pest Control	\$6,100
703282 Materials and Contracts - Mosquito Supplies & Training - Pest Control	\$500
703285 Materials and Contracts - Larvicide Chemicals - Pest Control	\$15,300
703286 Materials and Contracts - Mosquito Earthworks - Pest Control	\$10,200
703299 Other Expenditure - Admin Costs Distributed - Pest Control	\$4,191
Operating Income	\$2,100
703324 Operating Grants Subsidies & Contributions - Reimbursement : CLAG Mosquito Control - Pest Control	\$2,100
ducation & Welfare	Ć4 240 C44
Community & Events Services	\$1,310,616
Operating Expenditure	\$1,846,616 \$114,798
811201 Employee Costs - Salaries - Community & Events Services	
811211 Employee Costs - Superannuation - Community & Events Services 811215 Employee Costs - Fringe Benefits Tax - Community & Events Services	\$10,900
811216 Employee Costs - Workers Compensation Insurance - Community & Events Services	\$1,640 \$2,769
· /	
811247 Materials and Contracts - Christmas Decorations - Community & Events Services	\$25,00
811249 Materials and Contracts - Advertising & Promotion - Community & Events Services	\$6,10
811258 Materials and Contracts - North West Festival - Community & Events Services	\$1,100,000
811268 Materials and Contracts - Community Youth Initiatives - Community & Events Services	\$33,500
811270 Materials and Contracts - Recovery of Plant Operating Costs - Community & Events Services	\$20,00
811271 Materials and Contracts - Recovery of Plant Operating Costs: Community Bus & Trailer - Community & Events Services	\$12,00
811280 Materials and Contracts - TOPH Community Events - Community & Events Services	\$205,00
811295 Insurance - Property Insurance - Community & Events Services	\$51,64
811299 Other Expenditure - Admin Costs Distributed - Community & Events Services	\$213,264
813272 Materials & Contracts - Reconciliation Plan - Community Services & Development	\$50,000
Operating Income	\$536,000
811325 Fees & Charges: Discretionary - Community Bus Hire - Community & Events Services	\$2,00
811353 Other Revenue - Donations Sponsorship Community Pride Activities - Community & Events Services	\$59,00
811354 Operating Grants Subsidies & Contributions - North West Festival Income - Community & Events Services	\$475,000
	\$721,84
	\$721,84
Operating Expenditure	
Operating Expenditure 813201 Employee Costs - Salaries - Community Services & Development	\$250,443
Operating Expenditure  813201 Employee Costs - Salaries - Community Services & Development  813211 Employee Costs - Superannuation - Community Services & Development	\$250,442 \$30,053
Operating Expenditure  813201 Employee Costs - Salaries - Community Services & Development  813211 Employee Costs - Superannuation - Community Services & Development  813215 Employee Costs - Fringe Benefits Tax - Community Services & Development	\$250,441 \$30,053 \$3,895
813201 Employee Costs - Salaries - Community Services & Development 813211 Employee Costs - Superannuation - Community Services & Development	\$250,441 \$30,053 \$3,895 \$4,066 \$74,400

813282 Materials and contracts - DAIP Disability Access Audit - Community Services & Development	\$50,000
813285 Other Expenditure - Donations To The Community - Community Services & Development	\$70,00
813286 Materials and Contracts - Community In Kind Contributions & Fee Waivers - Community Services & Development	\$25,62
813290 Depreciation on Assets - Community Services & Development	\$130,00
813299 Other Expenditure - Admin Costs Distributed - Community Services & Development	\$83,36
Courthouse/Community Arts	\$602,35
Operating Expenditure	\$628,17
812231 Insurance - Property Insurance - Courthouse/Community Arts	\$12,87
812234 Materials and Contracts - Building Maintenance - Courthouse/Community Arts	\$10,00
812236 Utilities - Electricity Charges - Courthouse/Community Arts	\$13,32
812237 Utilities - Water Corporation Charges - Courthouse/Community Arts	\$10,00
812243 Utilities - Telephone Charges - Courthouse/Community Arts	\$2,50
812285 Materials and Contracts - Form Consultancy - Courthouse/Community Arts	\$416,93
812290 Depreciation on Assets - Courthouse Community Arts	\$90,00
812299 Other Expenditure - Admin Costs Distributed - Courthouse/Community Arts	\$72,54
Operating Income	\$25,82
812332 Other Revenue - Reimbursement : Courthouse Expenses - Courthouse/Community Arts	\$25,82
General Practioner (Gp) Housing	\$5,11
Capital Expenditure	\$50,94
816498 Capital Expenditure - Repayment of Debentures - Loan Principal Payments: GP Housing (135) - General Practioner (Gp) Ho	\$50,94
Operating Expenditure	\$366,87
816231 Insurance - Property Insurance - General Practioner (Gp) Housing	\$23,03
816232 Utilities - Utility Charges - General Practioner (Gp) Housing	\$60,00
816234 Materials and Contracts - Building Maintenance - General Practioner (Gp) Housing	\$21,40
816290 Depreciation on Assets - General Practioner (GP) Housing	\$145,00
816297 Interest Expense - Loan Interest Payments : GP Housing (135) - General Practioner (Gp) Housing	\$75,06
816299 Other Expenditure - Admin Costs Distributed - General Practioner (Gp) Housing	\$42,37
Operating Income	\$412,70
816383 Other Revenue - Rental Income - General Practioner (GP) Housing	\$352,70
816384 Other Revenue - Reimbursement : Utilities - General Practioner (Gp) Housing	\$60,00
Home & Community Care	\$90,50
Operating Expenditure	\$93,00
809290 Depreciation on Assets - Home & Community Care	\$93,00
Operating Income	\$2,500
809332 Other Revenue - HACC Lease - Home & Community Care	\$2,50
en Taplin Daycare	\$13,10
Operating Expenditure	\$15,52
803231 Insurance - Property Insurance - Len Taplin Daycare	\$8,10
803232 Materials and Contracts - Building Maintenance - Len Taplin Daycare	\$5,00
803234 Utilities - Water Corporation Charges - Len Taplin Daycare & Lotteries House	\$2,41
Operating Income	\$2,41
803331 Other Revenue - Reimbursement - Len Taplin Daycare & Lotteries House	\$2,41
Other Welfare	\$14,30
Operating Expenditure	\$14,30
810231 Insurance - Property Insurance - Other Welfare	\$14,30
order industries in open y modification of the restaure	\$182,42
	\$182,42
Retirement Village	\$17,42
Retirement Village Operating Expenditure	
Retirement Village  Operating Expenditure  807231 Insurance - Property Insurance - Retirement Village  807290 Depreciation on Assets - Retirement Village	\$165,00
Retirement Village  Operating Expenditure  807231 Insurance - Property Insurance - Retirement Village  807290 Depreciation on Assets - Retirement Village	\$165,00 \$8,31
Retirement Village  Operating Expenditure  807231 Insurance - Property Insurance - Retirement Village  807290 Depreciation on Assets - Retirement Village  Rose Nowers Daycare	\$165,00 \$8,31 \$8,31
Operating Expenditure 807231 Insurance - Property Insurance - Retirement Village 807290 Depreciation on Assets - Retirement Village Rose Nowers Daycare Operating Expenditure	\$165,00 \$8,31 \$8,31 \$3,31
Operating Expenditure 807231 Insurance - Property Insurance - Retirement Village 807290 Depreciation on Assets - Retirement Village Rose Nowers Daycare Operating Expenditure 804231 Insurance - Property Insurance - Rose Nowers Daycare 804234 Materials and Contracts - Building Maintenance - Rose Nowers Daycare	\$165,00 \$8,31 \$8,31 \$3,31
Retirement Village  Operating Expenditure  807231 Insurance - Property Insurance - Retirement Village 807290 Depreciation on Assets - Retirement Village  Rose Nowers Daycare  Operating Expenditure  804231 Insurance - Property Insurance - Rose Nowers Daycare  804234 Materials and Contracts - Building Maintenance - Rose Nowers Daycare  Housing	\$165,00 \$8,31 \$8,31 \$3,31 \$5,00
Operating Expenditure 807231 Insurance - Property Insurance - Retirement Village 807290 Depreciation on Assets - Retirement Village Rose Nowers Daycare Operating Expenditure 804231 Insurance - Property Insurance - Rose Nowers Daycare 804234 Materials and Contracts - Building Maintenance - Rose Nowers Daycare Housing	\$165,00 \$8,31 \$8,31 \$3,31 \$5,00
Retirement Village  Operating Expenditure  807231 Insurance - Property Insurance - Retirement Village 807290 Depreciation on Assets - Retirement Village  Rose Nowers Daycare  Operating Expenditure  804231 Insurance - Property Insurance - Rose Nowers Daycare 804234 Materials and Contracts - Building Maintenance - Rose Nowers Daycare Housing Staff Housing Capital Expenditure	\$165,00 \$8,31 \$8,31 \$3,31 \$5,00 \$2,767,88 \$1,292,61
Retirement Village  Operating Expenditure  807231 Insurance - Property Insurance - Retirement Village 807290 Depreciation on Assets - Retirement Village  Rose Nowers Daycare  Operating Expenditure  804231 Insurance - Property Insurance - Rose Nowers Daycare 804234 Materials and Contracts - Building Maintenance - Rose Nowers Daycare Housing Staff Housing Capital Expenditure  901415 Capital Expenditure - Buildings - Staff Housing (Various) Refurbishments - Staff Housing	\$165,00 \$8,31 \$8,31 \$3,31 \$5,00 \$2,767,88 \$1,292,61 \$567,20
Retirement Village  Operating Expenditure  807231 Insurance - Property Insurance - Retirement Village 807290 Depreciation on Assets - Retirement Village  Rose Nowers Daycare  Operating Expenditure  804231 Insurance - Property Insurance - Rose Nowers Daycare  804234 Materials and Contracts - Building Maintenance - Rose Nowers Daycare  Housing  Staff Housing  Capital Expenditure  901415 Capital Expenditure - Buildings - Staff Housing (Various) Refurbishments - Staff Housing  901427 Capital Expenditure - Work in Progress - Staff Housing Construction : Catamore Court - Staff Housing	\$165,00 \$8,31 \$8,31 \$3,31 \$5,00 \$2,767,88 \$1,292,61 \$567,20 \$522,00
Retirement Village  Operating Expenditure  807231 Insurance - Property Insurance - Retirement Village 807290 Depreciation on Assets - Retirement Village  Rose Nowers Daycare  Operating Expenditure  804231 Insurance - Property Insurance - Rose Nowers Daycare  804231 Insurance - Property Insurance - Rose Nowers Daycare  804234 Materials and Contracts - Building Maintenance - Rose Nowers Daycare  Housing  Staff Housing  Capital Expenditure  901415 Capital Expenditure - Buildings - Staff Housing (Various) Refurbishments - Staff Housing  901427 Capital Expenditure - Work in Progress - Staff Housing Construction : Catamore Court - Staff Housing 901498 Capital Expenditure - Repayment of Debentures - Loan Principal Payments: Morgan Street (125 & 127) & Catamore Court (:	\$165,00 \$8,31 \$8,31 \$3,31 \$5,00 \$2,767,88 \$1,292,61 \$567,20 \$522,00 \$203,41
Retirement Village Operating Expenditure 807231 Insurance - Property Insurance - Retirement Village 807290 Depreciation on Assets - Retirement Village Rose Nowers Daycare Operating Expenditure 804231 Insurance - Property Insurance - Rose Nowers Daycare 804234 Materials and Contracts - Building Maintenance - Rose Nowers Daycare Housing Staff Housing Capital Expenditure 901415 Capital Expenditure - Buildings - Staff Housing (Various) Refurbishments - Staff Housing 901427 Capital Expenditure - Work in Progress - Staff Housing Construction : Catamore Court - Staff Housing	\$17,42 \$165,00 \$8,31 \$8,31 \$5,00 \$2,767,88 \$1,292,61 \$567,20 \$522,00 \$203,41 \$1,823,77 \$66,57

901235 Utilities - Staff Utilities - Staff Housing	\$125,000
901238 Employee Costs - Staff Housing : Rental Costs - Staff Housing	\$460,000
901241 Materials and Contracts - 1/52 Morgans Street - Staff Housing	\$3,000
901242 Materials and Contracts - 2/52 Morgans Street - Staff Housing	\$3,000
901243 Materials and Contracts - 3 /52 Morgans Street - Staff Housing	\$3,000
901244 Materials and Contracts - 4/52 Morgans Street - Staff Housing	\$3,000
901245 Materials and Contracts - 5 /52 Morgans Street - Staff Housing	\$3,000
901246 Materials and Contracts - 6 /52 Morgans Street - Staff Housing	\$3,000
901247 Materials and Contracts - 7 /52 Morgans Street - Staff Housing	\$3,000
901248 Materials and Contracts - 8 /52 Morgans Street - Staff Housing	\$3,000
901251 Other Expenditure - Admin Costs Distributed - Staff Housing	\$210,626
901256 Materials and Contracts - 115 Athol Street - Staff Housing	\$5,000
901259 Materials and Contracts - 31 Craig Street - Staff Housing	\$5,100
901260 Materials and Contracts - 18 Counihan Crescent - Staff Housing	\$5,000
901263 Materials and Contracts - 1 Frisby Court - Staff Housing	\$5,000
901264 Materials and Contracts - 14 Goode Street - Staff Housing	\$5,000
901265 Materials and Contracts - 29b Gratwick Street - Staff Housing	\$5,000
901266 Materials and Contracts - 29a Gratwick Street - Staff Housing	\$5,000
901267 Materials and Contracts - 4 Janice Way - Staff Housing	\$5,000
901268 Materials and Contracts - 12 Janice Way - Staff Housing	\$5,000
901269 Materials and Contracts - 1 Leake Street - Staff Housing	\$5,000
901275 Materials and Contracts - 18 Logue Court - Staff Housing	\$5,000
901277 Materials and Contracts - 57a Lukis Street - Staff Housing	\$5,000
901278 Materials and Contracts - 57b Lukis Street - Staff Housing	\$5,000
901279 Materials and Contracts - 11a Mcgregor Street - Staff Housing	\$5,000
901280 Materials and Contracts - 11b Mcgregor Street - Staff Housing	\$5,000
901281 Materials and Contracts - 3 Mitchie Crescent - Staff Housing	\$5,000
901283 Materials and Contracts - 32 Moseley Street - Staff Housing	\$5,000
901284 Materials and Contracts - 26 Robinson Street - Staff Housing	\$5,000
901285 Materials and Contracts - 82 Sutherland Street - Staff Housing	\$5,000
901286 Materials and Contracts - 85 Sutherland Street - Staff Housing	\$5,000
901287 Materials and Contracts - 96 Sutherland Street - Staff Housing	\$5,000
901288 Materials and Contracts - 8a Ashburton Court - Staff Housing	\$5,000
901289 Materials and Contracts - 8b Ashburton Court - Staff Housing	\$5,000
901290 Depreciation on Assets - Staff Housing	\$430,000
901292 Materials and Contracts - 1/13 Wangara Crescent - Staff Housing	\$5,000
901293 Materials and Contracts - 2/13 Wangara Crescent - Staff Housing	\$5,000
901294 Materials and Contracts - 3/13 Wangara Crescent - Staff Housing	\$5,000
901295 Materials and Contracts - 4b Kabbarli Loop - Staff Housing	\$5,000
901296 Materials and Contracts - 14 Koolama Crescent - Staff Housing	\$5,000
901297 Interest Expense - Loan Interest Payments : Morgan Street (125 & 127) & Catamore Court (139) - Staff Housing	\$326,470
Operating Income	\$348,500
901324 Other Revenue - Staff Housing: Rent - Staff Housing	\$338,000
901340 Other Revenue - Reimbursement : Water - Staff Housing	\$7,500
901341 Other Revenue - Reimbursement : Electricity - Staff Housing	\$3,000
10 Community Amenities	
Cemeteries	\$84,145
Operating Expenditure	\$100,145
1008280 Materials and Contracts - Ground Maintenance - Port Hedland Cemetery	\$15,610
1009279 Materials and Contracts - Grave Digging - South Hedland Cemetery	\$45,420
1009280 Materials and Contracts - Ground Maintenance - South Hedland Cemetery	\$27,000
1009287 Materials and Contracts - Memorial Plaque Install Expense - South Hedland Cemetery	\$500
1009299 Other Expenditure - Admin Costs Distributed - South Hedland Cemetery	\$11,615
Operating Income	\$16,000
1009324 Fees & Charges: Regulatory - Interment & Plots - South Hedland Cemetery	\$16,000
Classic Collection	\$1,349,357
Operating Expenditure	\$891,943
1001290 Depreciation on Assets - Classic Collection	\$42,000
1002201 Materials and Contracts - Classic Collection - Classic Collection	\$252,000
1002270 Materials and Contracts - Recovery of Plant Operating Costs : Garbage & Sanitisation - Classic Collection	\$315,000
1002276 Materials and Contracts - Classic MGB's Repairs Delivery - Classic Collection	\$77,350
1002279 Materials and Contracts - Bin Purchases (New, Premium, Replacement, Damaged, Stolen, Parks & Reserves) - Classic Colle	\$102,375
Cluste Colk	Ţ_0 <u>_</u> ,575

1002299 Other Expenditure - Admin Costs Distributed - Classic Collection	\$103,218
Operating Income	\$2,241,30
1002323 Fees & Charges: Discretionary - Classic Collection Fees - Classic Collection	\$2,206,30
1002398 Gain on Sale of Asset - Plant: Landfill - Classic Collection	\$35,00
Landfill Business Unit Capital Expenditure	\$3,511,09 \$300,00
1004441 Capital Expenditure - Plant And Equipment - Heavy Plant Purchases - Landfill Business Unit	\$300,00
Capital Income	\$440,00
1004333 Non Operating Grants Subsidies & Contributions - Department of Planning Funding - Landfill Business Unit	\$380,00
1004397 Capital Income - Proceeds from Sale of Assets: Plant - Landfill Business Unit	\$60,00
Operating Expenditure	\$4,233,14
1004201 .Materials and Contracts - Landfill Management - Landfill Business Unit	\$1,293,78
1004211 Employee Costs - Superannuation - Landfill Business Unit	\$147,55
1004212 Employee Costs - Superannuation Co Contribution - Landfill Business Unit	\$28,66
1004216 Employee Costs - Workers Compensation Insurance - Landfill Business Unit	\$42,69
1004225 Materials and Contracts - Building Maintenance - Landfill Business Unit	\$26,00
1004231 Insurance - Property Insurance & Pollution Legal Liability - Landfill Business Unit	\$2,91
1004233 Materials and Contracts - Cleaning - Landfill Business Unit	\$6,02
1004234 Materials and Contracts - Washdown Bay Maintenance - Landfill Business Unit	\$25,00
1004235 Materials and Contracts - Road, Ground, Litter Maintenance & Repairs - Landfill Business Unit	\$67,53
1004236 Utilities - Utility Charges - Landfill Business Unit	\$12,20
1004237 Materials and Contracts - Supply Clean Fill - Landfill Business Unit	\$500,00
1004241 Materials and Contracts - Office Expenses - Landfill Business Unit	\$13,63
1004268 Materials and Contracts - Recovery of Plant Operating Costs: Heavy - Landfill Business Unit	\$743,00
1004277 Materials and Contracts - External Plant Hire - Landfill Business Unit	\$50,00
1004278 Materials and Contracts - Fire Suppression Expenses - Landfill Business Unit	\$96,45
1004280 Materials and Contracts - Monitoring & Licensing - Landfill Business Unit	\$150,00
1004281 Materials and Contracts - Management & Business Plans - Landfill Business Unit	\$55,00
1004282 Materials and Contracts - Weighbridge Maint Costs - Landfill Business Unit	\$25,00
1004285 Materials and Contracts - Recovery of Plant Operating Costs - Landfill Business Unit	\$78,00
1004286 Materials and Contracts - Development of Landfill Master Plan - Landfill Business Unit	\$380,00
1004299 Other Expenditure - Admin Costs Distributed - Landfill Business Unit	\$489,69
Operating Income	\$7,604,24
1004324 Fees & Charges: Discretionary - Tyres - Landfill Business Unit	\$80,00
1004326 Fees & Charges: Discretionary - Washdown - Landfill Business Unit	\$13,00
1004328 Fees & Charges: Discretionary - General Tipping Fees & Scrap Metal - Landfill Business Unit	\$4,000,00
1004329 Fees & Charges: Discretionary - Hazardous Waste: Asbestos - Landfill Business Unit	\$1,500,00
1004330 Fees & Charges: Discretionary - Scrap Metal Sales & Recyclables Revenue - Landfill Business Unit	\$5,00
1004331 Fees & Charges: Discretionary - Liquid Waste - Landfill Business Unit	\$2,000,00
1004334 Other Revenue - Reimbursement : Staff Housing Rent - Landfill Business Unit	\$6,24
Other Community Amenities	\$352,86
Capital Expenditure	\$130,64
1007499 Capital Expenditure - Repayment of Debentures - Loan Principal Payments: Paid Underground Power (134) - Other Commu	\$130,64
Operating Expenditure	\$262,21
1007285 Interest Expense - Loan Interest Payments : Paid Underground Power (134) - Other Community Amenities	\$16,21
1007290 Depreciation on Assets - Other Community Amenities	\$246,00
Operating Income	\$40,00
1007352 Interest Revenue - PUPP Install & Penalty Interest - Other Community Amenities	\$40,00
Premium Collection	\$228,26
Operating Expenditure	\$433,73
1003201 Materials and Contracts - Waste Collection - Premium Collection	\$324,00
1003276 Materials and Contracts - Premium MGB Repairs & Delivery - Premium Collection	\$59,40
1003299 Other Expenditure - Admin Costs Distributed - Premium Collection	\$50,33
Operating Income	\$662,00
1003323 Fees & Charges: Discretionary - Premium Collection Fees - Premium Collection	\$647,00
1003324 Fees & Charges: Discretionary - Charges: Replacement Bins & Bin Hire - Premium Collection	\$15,00
Public Conveniences	\$212,60
Operating Expenditure	\$212,60
1010231 Insurance - Property Insurance - Public Conveniences	\$15,22
1010232 Materials and Contracts - Cleaning - Public Conveniences	\$115,82
1010233 Materials and Contracts - Building Maintenance - Public Conveniences	\$51,00
1010236 Utilities - Electricity Charges - Public Conveniences	\$1,00

4040300 Other Forest ditages Admin Conta Dist 11 to 1 to 2 to 2	\$5,0
1010299 Other Expenditure - Admin Costs Distributed - Public Conveniences	\$24,5
Sanitation Other	\$831,5
Operating Expenditure  1005278 Materials and Contracts - Litter Collection - Sanitation Other	\$831,5
	\$722,9 \$12,1
1005279 Materials and Contracts - Illegal Dumping Clean Up - Sanitation Other  1005299 Other Expenditure - Admin Costs Distributed - Sanitation Other	\$12,. \$96,4
Town Planning/Regional Development	\$964,
Operating Expenditure	\$2,096,
1006201 Employee Costs - Salaries - Town Planning/Regional Development	\$780,
1006211 Employee Costs - Superannuation - Town Planning/Regional Development	\$80,
1006212 Employee Costs - Superannuation Co Contribution - Town Planning/Regional Development	\$4,
1006215 Employee Costs - Fringe Benefits Tax - Town Planning/Regional Development	\$9,
1006216 Employee Costs - Workers Compensation Insurance - Town Planning/Regional Development	\$16,
1006241 Materials and Contracts - Office Expenses - Town Planning/Regional Development	\$1,
1006242 Materials and Contracts - Maps & Electronic Data Purchases - Town Planning/Regional Development	\$6,
1006244 Materials and Contracts - Scheme Review - Town Planning/Regional Development	\$92,
1006249 Materials and Contracts - Advertising & Promotion - Town Planning/Regional Development	\$15,
1006252 Materials and Contracts - Development Assessment Panel - Town Planning/Regional Development	\$10,
1006258 Materials and Contracts - West End Planning Project - Town Planning/Regional Development	\$150,
1006260 Materials and Contracts - NPP: Housing Strategy - Town Planning/Regional Development	\$29,
1006261 Materials and Contracts - Planning & Legal Expenses - Town Planning/Regional Development	\$102,
1006264 Materials and Contracts - Developer Contributions Policy - Town Planning/Regional Development	\$65,
1006268 Materials and Contracts - NPP: South East Planning - Town Planning/Regional Development	\$359
1006270 Materials and Contracts - Recovery of Plant Operating Costs - Town Planning/Regional Development	\$63,
1006278 Materials and Contracts - Local Heritage Register (Municipal Inventory) - Town Planning/Regional Development	\$50
1006282 Materials and Contracts - Growth Plan - Town Planning/Regional Development	\$20,
1006299 Other Expenditure - Admin Costs Distributed - Town Planning/Regional Development	\$242
Operating Income	\$1,132
1006323 Operating Grants Subsidies & Contributions - Grants : Planning - Town Planning/Regional Development	\$600
1006325 Fees & Charges: Discretionary - Town Planning Fees - Town Planning/Regional Development	\$10
1006326 Fees & Charges: Regulatory - Town Planning Fees - Town Planning/Regional Development	\$520
1006342 Fees & Charges: Regulatory - Legal & Fine Revenue - Town Planning/Regional Development	\$2,
Waste Management & Recycling	\$1,346
Capital Expenditure	\$650,
1011410 Capital Expenditure - Work in Progress - Waste Water Reuse System - Waste Management & Recycling	\$650
Operating Expenditure	\$696
1204280 Material and Contracts - Pre Cyclone Clean Up - Waste Management & Recycling	\$181,
1204284 Materials and Contracts - Cyclone Response Expenditure - Waste Management & Recycling	\$18
1206281 Materials and Contracts - Street Cleaning - Waste Management & Recycling	\$294
1206289 Materials and Contracts - Footpath Sweeping - Waste Management & Recycling	\$202
Recreation & Culture	
Beaches/Foreshore	\$209
Capital Expenditure	\$42
1105498 Capital Expenditure - Repayment of Debentures - Loan Principal Payments: Yacht Club (126 & 128) - Beaches/Foreshore	\$42
Capital Income	\$42,
1105399 Capital Income - Self Supporting Loan Income (Principal): PH Yacht Club (126 & 128) - Beaches/Foreshore	\$42
Operating Expenditure	\$244
1105278 Materials and Contracts - Turtle Board Maintenance - Beaches/Foreshore	\$4,
1105280 Materials and Contracts - Beach & Foreshore Maintenance - Beaches/Foreshore	\$49
1105283 Materials and Contracts - Town Boat Ramp Maintenance - Beaches/Foreshore	\$17,
1105287 Materials and Contracts - Coastal Access & Managed Camping - Beaches/Foreshore	\$45,
1105290 Depreciation on Assets - Beaches Foreshore	\$60
1105298 Interest Expense - Loan Interest Payments : Yacht Club (126 & 128) - Beaches/Foreshore 1105299 Other Expenditure - Admin Costs Distributed - Beaches/Foreshore	\$39
1103233 Other Experialtare - Authin Costs distributed - Deaches/Foreshore	\$28
	\$35 \$35
Operating Income	
Operating Income 1105398 Interest Revenue - Self Supporting Loan Income (Interest): Ph Yacht Club (126 & 128) - Beaches/Foreshore	
Operating Income 1105398 Interest Revenue - Self Supporting Loan Income (Interest): Ph Yacht Club (126 & 128) - Beaches/Foreshore  Gratwick Olympic Pool	\$893,
Operating Income 1105398 Interest Revenue - Self Supporting Loan Income (Interest): Ph Yacht Club (126 & 128) - Beaches/Foreshore  Gratwick Olympic Pool  Capital Expenditure	\$893, \$30,
Operating Income 1105398 Interest Revenue - Self Supporting Loan Income (Interest): Ph Yacht Club (126 & 128) - Beaches/Foreshore  Gratwick Olympic Pool	\$893, \$893, \$30, \$30,

1105255 Materials and Contracts - Gratwick Aquatic Centre YMCA Operation Costs - Gratwick Olympic Pool	\$605,0
1105257 Utilities - Gratwick Aquatic Centre Utilities - Gratwick Olympic Pool	\$37,4
1106231 Insurance - Property Insurance - Gratwick Olympic Pool	\$17,5
1106290 Depreciation on Assets - Gratwick Olympic Pool	\$127,0
1106299 Other Expenditure - Admin Costs Distributed - Gratwick Olympic Pool	\$134,2
Operating Income	\$67,8
1105320 Other Revenue - Reimbursement : Gratwick Aquatic Centre - Gratwick Olympic Pool	\$37,8
1106390 Operating Grants Subsidies & Contributions - Government Grant - Gratwick Olympic Pool	\$30,0
D Hardie Centre	\$2,264,5
Capital Expenditure	\$252,3
1104411 Capital Expenditure - Work in Progress - Facility Upgrade - J D Hardie Centre	\$150,1
1104499 Capital Expenditure - Repayment of Debentures - Loan Principal Payments: JD Hardie (118, 129, 136, 140) - J D Hardie Ce	\$102,2
Operating Expenditure	\$2,227,5
1104201 Employee Costs - Salaries - J D Hardie Centre	\$810,8
1104211 Employee Costs - Superannuation - J D Hardie Centre	\$79,7
1104212 Employee Costs - Superannuation Co Contribution - J D Hardie Centre	\$15,8
1104215 Employee Costs - Fringe Benefits Tax - J D Hardie Centre	\$5,1
1104216 Employee Costs - Workers Compensation Insurance - J D Hardie Centre	\$18,7
1104217 Materials and Contracts - Recovery of Plant Operating Costs - J D Hardie Centre	\$8,0
1104230 Materials and Contracts - Vandalism Damage Costs - J D Hardie Centre	\$5,
1104231 Insurance - Property Insurance - J D Hardie Centre	\$39,
1104232 Materials and Contracts - Cleaning - J D Hardie Centre	\$60,
1104233 Materials and Contracts - Ground Maintenance - J D Hardie Centre	\$1,
1104234 Materials and Contracts - Building Maintenance - J D Hardie Centre	\$75,
1104236 Utilities - Utility Charges - J D Hardie Centre	\$260,
1104246 Materials and Contracts - Minor Equipment - J D Hardie Centre	\$10,
1104247 Materials and Contracts - Security - J D Hardie Centre	\$3,
1104248 Materials and Contracts - Licencing - J D Hardie Centre	\$2,
1104249 Materials and Contracts - Advertising & Promotion - J D Hardie Centre	\$7,
1104254 Materials and contracts - Consumable Items - J D Hardie Centre	\$2,
1104263 Other Expenditure - Kiosk Purchases - J D Hardie Centre	\$30,
1104270 Materials and Contracts - Workshop Programs - J D Hardie Centre	\$35,
1104290 Depreciation on Assets - JD Hardie Centre	\$338,
1104297 Interest Expense - Loan Interest Payments : JD Hardie (118, 129, 136, 140) - J D Hardie Centre	\$162,
1104299 Other Expenditure - Admin Costs Distributed - J D Hardie Centre	\$257,
Operating Income	\$215,
1104350 Fees & Charges: Discretionary - Kiosk Sales - J D Hardie Centre	\$45,
1104352 Fees & Charges: Discretionary - Casual Hire - J D Hardie Centre	\$90,
1104354 Fees & Charges: Discretionary - Term Programs - J D Hardie Centre	\$4,
1104359 Other Revenue - Tenancy Income - J D Hardie Centre	\$45,
1104360 Other Revenue - Reimbursements: Power - J D Hardie Centre	\$30,
Narquee Park	\$2,326,
Capital Expenditure	\$1,380,
1123406 Capital Expenditure - Work in Progress - Scotty's Cafe Construction - Marquee Park	\$1,200,
1123498 Capital Expenditure - Repayment of Debentures - Loan Principal Payments : Marquee Park (130 & 132) - Marquee Park	\$180,
Capital Income	\$1,200,
1123353 Non Operating Grants Subsidies & Contributions - Scotty's Cafe Contributions - Marquee Park	\$1,200,
Operating Expenditure	\$2,146,
1123201 Employee Costs - Salaries - Marquee Park	\$100,
1123211 Employee Costs - Superannuation - Marquee Park	\$9,
1123212 Employee Costs - Superannuation Co Contribution - Marquee Park	\$4,
1123216 Employee Costs - Workers Compensation Insurance - Marquee Park	\$2,
1123231 Insurance - Property Insurance - Marquee Park	\$23,
1123232 Materials and Contracts - Cleaning - Marquee Park	\$13,
1123234 Materials and Contracts - Facility Maintenance - Marquee Park	\$67,
1123235 Materials and Contracts - Ground Maintenance - Marquee Park	\$184,
1123236 Utilities - Electricity Charges - Marquee Park	\$48,
1123237 Utilities - Water Corporation Charges - Marquee Park	\$67,
1123238 Materials and Contracts - Building Maintenance - Marquee Park	\$25,
1123239 Materials and contracts - Contract Costs: YMCA Operations - Marquee Park	\$49,
1123240 Materials and Contracts - Park Security - Marquee Park	\$60,
1123290 Depreciation on Assets - Marquee Park	\$961,0

1123298 Interest Expense - Loan Interest Payments : Marquee Park (130 & 132) - Marquee Park 1123299 Other Expenditure - Admin Costs Distributed - Marquee Park	\$283 \$247
Matt Dann Cultural Centre	\$797
Operating Expenditure	\$1,155
1118201 Employee Costs - Salaries - Matt Dann Cultural Centre	\$363
1118211 Employee Costs - Superannuation - Matt Dann Cultural Centre	\$34
1118215 Employee Costs - Fringe Benefits Tax - Matt Dann Cultural Centre	\$3
1118216 Employee Costs - Workers Compensation Insurance - Matt Dann Cultural Centre	\$8
1118231 Insurance - Property Insurance - Matt Dann Cultural Centre	\$1
1118232 Materials and Contracts - Cleaning - Matt Dann Cultural Centre	\$24
1118233 Materials and Contracts - Building Maintenance - Matt Dann Cultural Centre	\$4
1118234 Materials and Contracts - Equipment Maintenance - Matt Dann Cultural Centre	\$25
1118236 Utilities - Electricity Charges - Matt Dann Cultural Centre	\$153
1118237 Materials and Contracts - Minor Equipment - Matt Dann Cultural Centre	\$8
1118249 Materials and Contracts - Advertising & Promotion - Matt Dann Cultural Centre	\$51
1118263 Other Expenditure - Kiosk Purchases - Matt Dann Cultural Centre	\$42
1118265 Materials and Contracts - Operational Costs - Matt Dann Cultural Centre	\$33
1118270 Materials and Contracts - Recovery of Plant Operating Costs - Matt Dann Cultural Centre	\$10
1118280 Other Expenditure - Professional Fees:Cultural Performer - Matt Dann Cultural Centre	\$118
1118282 Other Expenditure - Movie Expenses - Matt Dann Cultural Centre	\$84
1118283 Other Expenditure - Movie Tickets FMG Membership Expense - Matt Dann Cultural Centre	\$10
1118290 Depreciation on Assets - Matt Dann Cultural Centre	\$44
1118299 Other Expenditure - Admin Costs Distributed - Matt Dann Cultural Centre	\$133
Operating Income	\$358
1118324 Fees & Charges: Discretionary - Movie Tickets - Matt Dann Cultural Centre	\$158
1118325 Fees & Charges: Discretionary - Cultural Ticket Sales - Matt Dann Cultural Centre	\$78
1118326 Fees & Charges: Discretionary - General Hire - Matt Dann Cultural Centre	\$60
1118350 Fees & Charges: Discretionary - Kiosk Sales - Matt Dann Cultural Centre	\$60
1118354 Fees & Charges: Discretionary - Other Minor Sundry Receipts - Matt Dann Cultural Centre	\$1
Port & South Sportsgrounds - Parks & Gardens	\$2,551
Capital Expenditure  1111409 Capital Expanditure Infractructure Searcheard Poplacement Dert 9 South Spartegrounds ( Dayle 9 Cardons	\$471 \$220
1111408 Capital Expenditure - Infrastructure - Scoreboard Replacement - Port & South Sportsgrounds : Parks & Gardens 1111409 Capital Expenditure - Work in Progress - Static Fitness Equipment Installation Port Hedland - Port & South Sportsgrounds	\$220
1111446 Capital Expenditure - Infrastructure - Playground Equipment - Port & South Sportsgrounds : Parks & Gardens	\$206
1111496 Capital Expenditure - Repayment of Debentures - Loan Principal Payments: SH Bowls & Tennis Club (138) - Port & South	\$15
Capital Income	\$15
1111395 Capital Income - Self Supporting Loan Income (Principal): SH Bowling & Tennis Club (138) - Port & South Sportsgrounds:	\$15
Operating Expenditure	\$2,355
1110234 Materials and Contracts - Ground Maintenance - Port & South Sportsgrounds : Parks & Gardens	\$14
1110277 Materials and Contracts - Effluent Pump Facilities - Port & South Sportsgrounds : Parks & Gardens	\$302
1111232 Materials and Contracts - Recovery of Plant Operating Costs - Port & South Sportsgrounds : Parks & Gardens	\$125
1111233 Materials and Contracts - Recovery of Plant Operating Costs: Heavy - Port & South Sportsgrounds: Parks & Gardens	\$240
1111272 Materials and Contracts - Minor Equipment - Port & South Sportsgrounds : Parks & Gardens	\$36
1111273 Materials and Contracts - Irrigation - Port & South Sportsgrounds : Parks & Gardens	\$160
1111274 Materials and Contracts - Active Parks Maintenance - Port & South Sportsgrounds : Parks & Gardens	\$502
1111279 Materials and Contracts - School Oval Mowing - Port & South Sportsgrounds : Parks & Gardens	\$141
1111281 Interest Expense - Loan Interest Payments : SH Bowls & Tennis Club (138) - Port & South Sportsgrounds : Parks & Garden	\$28
1111282 Materials and Contracts - Native Plants Nursery - Port & South Sportsgrounds : Parks & Gardens	\$135
1111284 Materials and Contracts - Playground Equipment Maintenance - Port & South Sportsgrounds : Parks & Gardens	\$52
1111285 Materials and Contracts - Graffiti Removal - Port & South Sportsgrounds : Parks & Gardens	\$287
1111289 Materials and Contracts - Weed & Pest Control - Port & South Sportsgrounds : Parks & Gardens	\$56
1115299 Other Expenditure - Admin Costs Distributed - Port & South Sportsgrounds : Parks & Gardens	\$272
Operating Income	\$259
1111335 Other Revenue - Reimbursement : Oval Mowing - Port & South Sportsgrounds : Parks & Gardens	\$174
1111356 Fees & Charges: Discretionary - Nursery Sales - Port & South Sportsgrounds : Parks & Gardens	\$60
1111394 Interest Revenue - Self Supporting Loan Income (Interest): SH Bowling & Tennis Club (138) - Port & South Sportsgrounds	\$2!
Port Hedland Civic Centre	\$5,539
Capital Expenditure	\$4,800
1102416 Capital Expenditure - Buildings - Building Refurbishment - Port Hedland Civic Centre	\$4,800
Operating Expenditure	\$739
	\$739 \$46

1102235 Materials and Contracts - Cleaning - Port Hedland Civic Centre	\$41,
1102236 Utilities - Electricity Charges - Port Hedland Civic Centre	\$133,
1102237 Utilities - Water Corporation Charges - Port Hedland Civic Centre	\$10,
1102290 Depreciation on Assets - Port Hedland Civic Centre	\$361,
1102299 Other Expenditure - Admin Costs Distributed - Port Hedland Civic Centre	\$85,
Port Hedland Library	\$61,
Operating Expenditure	\$61,
1116234 Materials and Contracts - Building Maintenance - Port Hedland Library	\$10,
1116290 Depreciation on Assets - Port Hedland Library	\$51,
Port Hedland Sportsgrounds - Recreation	\$2,416,
Operating Expenditure	\$2,477,
1109231 Insurance - Property Insurance - Port Hedland Sportsgrounds : Recreation	\$39
1109232 Materials and Contracts - Pre Season Cleaning - Port Hedland Sportsgrounds : Recreation	\$13
1109233 Materials and Contracts - Hire of Temp Buildings - Port Hedland Sportsgrounds : Recreation	\$8
1109236 Utilities - Electricity Charges - Port Hedland Sportsgrounds : Recreation	\$105
1109237 Utilities - Water Corporation Charges - Port Hedland	\$550
1109238 Materials and Contracts - Building Maintenance - Port Hedland Sportsgrounds: Recreation	\$30
1109241 Materials and Contracts - Building Maintenance & Turf Club Toilet Hire - Port Hedland Sportsgrounds: Recreation	\$61,
1109243 Materials and Contracts - Parks Maintenance - Port Hedland Sportsgrounds : Recreation	\$993
1109244 Materials and Contracts - Irrigation - Port Hedland Sportsgrounds : Recreation	\$174
1109290 Depreciation on Assets - Port Hedland Sportsgrounds : Recreation	\$214
1109299 Other Expenditure - Admin Costs Distributed - Port Hedland Sportsgrounds : Recreation	\$286
Operating Income	\$61
1109324 Fees & Charges: Discretionary - Hire Charges Parks & Ovals: Port Hedland - Port Hedland Sportsgrounds: Recreation	\$25
1109331 Fees & Charges: Discretionary - Reimbursement : Utility & Other Charges - Port Hedland Sportsgrounds : Recreation	\$30
1109336 Fees & Charges: Discretionary - Colin Matheson Club Rooms - Port Hedland Sportsgrounds: Recreation	\$6
Recreation Administration	\$2,582
Operating Expenditure	\$2,711
1108201 Employee Costs - Salaries - Recreation Administration	\$520
1108211 Employee Costs - Superannuation - Recreation Administration	\$56
1108212 Employee Costs - Superannuation Co Contribution - Recreation Administration	\$9
1108215 Employee Costs - Fringe Benefits Tax - Recreation Administration	\$4 \$9
1108216 Employee Costs - Workers Compensation Insurance - Recreation Administration	
1108246 Other Expenditure - In Term Swimming Lessons - Recreation Administration	\$12 \$16
1108249 Materials and Contracts - Advertising & Promotion - Recreation Administration  1108254 Materials and Contracts - Kidsport - Recreation Administration	\$16
1108263 Materials and Contracts - Minor Events - Recreation Administration	\$5 \$71
	\$26
1108270 Materials and Contracts - Recovery of Plant Operating Costs - Recreation Administration  1108275 Materials and Contracts - Skate Park Maintenance - Recreation Administration	\$10
1108276 Materials and Contracts - Master Plans - Recreation Administration	\$81
1108283 Materials and Contracts - Master Flans - Recreation Administration	\$22
1108290 Depreciation on Assets - Recreation Administration	\$1,500
1108291 Materials and Contracts - Recreation Requests : Grounds Improvements - Recreation Administration	\$1,500
1108299 Other Expenditure - Admin Costs Distributed - Recreation Administration	\$313
Operating Income	\$128
1108325 Fees & Charges: Discretionary - Oval User Fees - Recreation Administration	\$33
1108333 Other Revenue - Reimbursement - Recreation Administration	\$35
1108350 Operating Grants Subsidies & Contributions - Dept of Sport & Recreation - Recreation Administration	\$60
South Hedland Aquatic Centre	\$1,810
Capital Expenditure	\$30
1107435 Capital Expenditure - Work in Progress - SHAC Plant & Equipment Upgrades - South Hedland Aquatic Centre	\$30
Operating Expenditure	\$1,887
1105235 Materials and Contracts - SHAC Maintenance - South Hedland Aquatic Centre	\$10
1105260 Materials and Contracts - SHAC Aquatic Centre YMCA Operation Costs - South Hedland Aquatic Centre	\$1,285
1105262 Utilities - Aquatic Centre Utilities - South Hedland Aquatic Centre	\$7,200
1107231 Insurance - Property Insurance - South Hedland Aquatic Centre	\$41
1107290 Depreciation on Assets - South Hedland Aquatic Centre	\$325
1107299 Other Expenditure - Admin Costs Distributed - South Hedland Aquatic Centre	\$149
Operating Income	\$107
1105325 Other Revenue - Reimbursement : SHAC Aquatic Centre - South Hedland Aquatic Centre	\$107
	\$30
1107393 Operating Grants Subsidies & Contributions - Government Grant - South Hedland Aquatic Centre	

Capital Expenditure  1117414 Capital Expanditure Work in Progress, South Hadland Integrated Community Facility (PER Funded), Libraries	\$283,93
1117414 Capital Expenditure - Work in Progress - South Hedland Integrated Community Facility (RFR Funded) - Libraries	\$283,93
Operating Expenditure	\$1,181,90
1117201 Employee Costs - Salaries - Libraries	\$651,89
1117211 Employee Costs - Superannuation - Libraries	\$61,93
1117212 Employee Costs - Superannuation Co Contribution - Libraries	\$10,18
1117215 Employee Costs - Fringe Benefits Tax - Libraries	\$5,84
1117216 Employee Costs - Workers Compensation Insurance - Libraries	\$14,35
1117231 Insurance - Property Insurance - Libraries	\$17,44
1117233 Materials and Contracts - Cleaning - Libraries	\$29,00
1117234 Materials and Contracts - Building Maintenance - South Hedland Library	\$15,00
1117236 Utilities - Electricity Charges - Libraries	\$20,00
1117237 Utilities - Water Corporation Charges - Libraries	\$14,10
1117238 Materials and Contracts - Ground Maintenance - Libraries	\$1,8
1117241 Materials and Contracts - Stationery - Libraries	\$1,30
1117242 Materials and Contracts - Postage - Libraries	\$1,20
1117246 Materials and Contracts - Minor Equipment - Libraries	\$7,40
1117254 Other Expenditure - Other Minor Sundry Expenses - Libraries	\$2,20
1117256 Materials and Contracts - Purchase of Books Magazines - Libraries	\$16,80
1117257 Other Expenditure - Freight on Books - Libraries	\$2,0
1117263 Other Expenditure - Replacement of Lost Books - Libraries	\$4,1
1117270 Materials and Contracts - Recovery of Plant Operating Costs - Libraries	\$14,00
1117279 Materials and Contracts - Grant Funded Library Projects - Libraries	\$3,00
1117280 Materials and Contracts - Liswa Regional Costs - Libraries	\$15,3
1117282 Materials and Contracts - Childrens Activities - Libraries	\$16,80
1117284 Materials and Contracts - Library Promotion - Libraries	\$7,7
1117290 Depreciation on Assets - South Hedland Library	\$105,0
1117299 Other Expenditure - Admin Costs Distributed - Libraries	\$143,5
Operating Income	\$62,9
1117326 Fees & Charges: Discretionary - Library Charges & Book Sales - Libraries	\$35,00
1117353 Operating Grants Subsidies & Contributions - Childrens Book Week Grant - Libraries	\$4,10
1117354 Operating Grants Subsidies & Contributions - State Library of Western Australia Subsidy - Libraries	\$23,84
outh Hedland Sportsgrounds - Recreation	\$3,127,5
Capital Expenditure	\$1,216,20
1110410 Capital Expenditure - Work in Progress - South Hedland Town Centre Stage 2A Landscaping - South Hedland Sportgrounds I	\$1,216,2
Operating Expenditure	\$1,960,2
1110231 Insurance - Property Insurance - South Hedland Sportsgrounds : Recreation	\$20,7
1110232 Materials and Contracts - Parks Maintenance - South Hedland Sportsgrounds : Recreation	\$952,6
1110233 Materials and Contracts - Irrigation - South Hedland Sportsgrounds : Recreation	\$142,7
1110236 Utilities - SH Utlities Charges Power - South Hedland Sportsgrounds : Recreation	\$75,8
1110237 Utilities - Water Corporation Charges - South Hedland	\$260,0
1110238 Materials and Contracts - Building Maintenance - South Hedland Sportsgrounds : Recreation	\$15,4
1110239 Materials and Contracts - Lights Maintenance - South Hedland Sportsgrounds : Recreation	\$40,0
1110290 Depreciation on Assets - South Hedland Sportsgrounds : Recreation	\$200,0
1111236 Utilities - Electricity Charges - South Hedland Sportsgrounds : Recreation	\$12,3
1111269 Utilities - Watercorp Charges: Golf Course - South Hedland	\$13,5
1111299 Other Expenditure - Admin Costs Distributed - South Hedland Sportsgrounds Recreation	\$227,0
Operating Income	\$49,0
1110324 Fees & Charges: Discretionary - Hire Charges Parks & Ovals : South Hedland - South Hedland Sportsgrounds : Recreation	\$21,0
1110332 Fees & Charges: Discretionary - Light Tokens: User Charges - South Hedland Sportsgrounds: Recreation	\$15,0
1111333 Other Revenue - Reimbursement : Utility Charges (Golf Course) - South Hedland	\$13,0
anangkura Stadium	\$2,672,5
Capital Expenditure	\$351,9
	\$351,9
1122498 Capital Expenditure - Repayment of Debentures - Loan Principal Payments: Wanangkura Stadium (133 & 137) - Wanangk	\$2,854,3
1122498 Capital Expenditure - Repayment of Debentures - Loan Principal Payments: Wanangkura Stadium (133 & 137) - Wanangk  Operating Expenditure	\$136,1
	\$120,1
Operating Expenditure	
Operating Expenditure 1122231 Insurance - Property Insurance - Wanangkura Stadium	\$12,00
Operating Expenditure  1122231 Insurance - Property Insurance - Wanangkura Stadium  1122237 Utilities - Water Corporation Charges - Wanangkura Stadium  1122238 Materials and Contracts - Building Maintenance - Wanangkura Stadium	\$12,00 \$10,00
Operating Expenditure  1122231 Insurance - Property Insurance - Wanangkura Stadium  1122237 Utilities - Water Corporation Charges - Wanangkura Stadium  1122238 Materials and Contracts - Building Maintenance - Wanangkura Stadium  1122247 Other Expenditure - FMG Memberships : YMCA - Wanangkura Stadium	\$12,00 \$10,00 \$240,00
Operating Expenditure  1122231 Insurance - Property Insurance - Wanangkura Stadium  1122237 Utilities - Water Corporation Charges - Wanangkura Stadium  1122238 Materials and Contracts - Building Maintenance - Wanangkura Stadium	\$12,00 \$10,00 \$240,00 \$485,27 \$1,059,00

1122321 Operating Grants Subsidies & Contributions - Contributions - FMC Memberships and YMCA Spin Bike Cont Wanangkura Stadium  1123325 Offer Revenue - Reimbursement : YMCA Utilities & CCTV - Wanangkura Stadium  1103329 States - Contribution - Market States - Market States - Andrew Mclaughlin Community Centre Maintenance - Youth Services  1103329 Operating Contribution - Andrew Mclaughlin Community Centre Maintenance - Youth Services  1103329 Operating Income  1103329 Other Revenue - Reimbursement - Youth Services  1103329 Other Revenue - Reimbursement - Youth Services  1103320 Other Revenue - Reimbursement - Youth Services  1103329 Other Revenue - Reimbursement - Youth Services  1103320 Other Rev	1122299 Other Expenditure - Admin Costs Distributed - Wanangkura Stadium	\$371,3
112252 Other Revenue - Reinbursement : YMCA Utilities & CCTV - Wanangiura Stadium  25. 16. 16. 26. 26. 26. 26. 26. 26. 26. 26. 26. 2	Operating Income  1122221 Operating Grants Subsidies & Contributions — Contribution : EMG Memberships and VMCA Spin Bike Cont — Wanangkura	\$533,8 \$510.0
Security		
1907331 Matherals and Contracts - Andrew Mclaughlin Community Centre Maintenance - Youth Services   5.5.   11032330 Unitime - Unitly Charges - Youth Services   5.11.   1103239 Other Expenditure - Admin Costs Distributed - Youth Services   5.17.   1103239 Other Expenditure - Admin Costs Distributed - Youth Services   5.57.   1090ersting Income   5.5.   1103331 Other Revenue - Reimbursement - Youth Services   5.57.   12045311 Outside   5.57.   1204541 Matherals and Contracts - Building Maintenance - Administration Building Overheads   5.7.   1214234 Materials and Contracts - Building Maintenance - Administration Building Overheads   5.7.   12142434 Materials and Contracts - Building Maintenance - Administration Building Overheads   5.7.   1214041 Capital Expenditure   Work in Progress - Carpart, 'Eround Transport Reconfiguration - Airport Administration   5.7.   1214041 Capital Expenditure - Work in Progress - Carpart, 'Eround Transport Reconfiguration - Airport Administration   5.7.   1214041 Capital Expenditure - Work in Progress - Solar Farm - Airport Administration   5.7.   1214041 Capital Expenditure - Work in Progress - Solar Farm - Due Diligence & Fasability - Airport Administration   5.7.   1214042 Capital Expenditure - Work in Progress - Solar Farm - Due Diligence & Fasability - Airport Administration   5.7.   1214043 Capital Expenditure - Work in Progress - Solar Farm - Solar Expenditure - Airport Administration   5.7.   1214044 Capital Expenditure - Work in Progress - Solar Farm - Solar Expenditure - Mortin Progress - Solar Farm - Solar Expenditure - Mortin Progress - Solar Farm - Solar Expenditure - Marcha - Solar Expenditure - Interest Vision - Airport Administration   5.7.   1214045 Capital Expenditure - Work in Progress - Solar Farm - Airport Administration   5.7.   1214045 Capital Expenditure - Work in Progress - Solar Farm - Airport Administration   5.7.   1214045 Capital Expenditure - Work in Progress - Solar Farm - Airport Administration   5.7.   1214045 Capital Expenditure - Work in Progress	· · · · · · · · · · · · · · · · · · ·	
1103233 Materials and Contracts - Andrew Mclaughlin Community Centre Maintenance - Youth Services 58. 1103339 Opercelation on Assets - Youth Services 511. 1103393 Opercelation on Assets - Youth Services 517. Operating Income 55. 1103339 Other Expenditure - Admin Costs Distributed - Youth Services 55. 1103331 Other Expenditure - Reimbursement - Youth Services 55. 1103331 Other Expenditure - Reimbursement - Youth Services 57. Operating Expenditure 57. Operating Expenditure 57. Operating Expenditure 57. 1212334 Materials and Contracts - Building Maintenance - Administration Building Overheads 57. 1212434 Materials and Contracts - Building Maintenance - Administration Building Overheads 57. 1212434 Materials and Contracts - Sullding Maintenance - Administration 57.026. 121244 Capital Expenditure - Work in Progress - Solar Farm - Airport Administration 57.026. 121244 Capital Expenditure - Mork in Progress - Solar Farm - Airport Administration 57.026. 121244 Capital Expenditure - Mork in Progress - Solar Farm - Airport Administration 57. 121244 Capital Expenditure - Buildings: Airport - Terminal Precinct - Airport Administration 57. 121244 Capital Expenditure - Fundature - Explaiment - IT Network Upgrate - Airport Administration 57. 121244 Capital Expenditure - Buildings: Airport - Solar Farm Decilipance & Resability - Airport Administration 57. 121245 Capital Expenditure - Buildings: Airport - Burkert & Sewer Services - Airport Administration 57. 121245 Capital Expenditure - Buildings: Airport - Solar Farm Decilipance & Resability - Airport Administration 57. 121245 Capital Expenditure - Buildings: Airport - Burkert & Sewer Services - Airport Administration 57. 121245 Capital Expenditure - Buildings: Airport - Burkert & Sewer Services - Airport Administration 57. 121245 Capital Expenditure - Buildings: Airport - Burkert & Sewer Services - Airport Administration 57. 121245 Capital Expenditure - Buildings: Airport - Burkert & Sewer Services - Airport Administration 57. 121245 Capital Expenditure - Buildings: Airport -		
1103230 Upserzelation on Asstar Vouth Services 1510.103290 Other Expenditure - Admin Costs Distributed - Youth Services 1517. Operating Income 155. 1103331 Other Revenue - Reimbursement - Youth Services 155. 1103331 Other Revenue - Reimbursement - Youth Services 155. 1103331 Other Revenue - Reimbursement - Youth Services 155. 1103331 Other Revenue - Reimbursement - Youth Services 157. Operating Expenditure 157. Operating Expenditure 157. Operating Expenditure 158. 1103301 Operating Services 159. 110340 Authority - Work in Progress - Solar Farm - Alrport Administration Building Overheads 159. 12114214 Materials and Contracts - Building Maintenance - Administration Building Overheads 159. 12114214 Materials and Contracts - Buildings Afford - Terminal Precinct - Airport Administration 159. 12114214 Capital Expenditure - Work in Progress - Solar Farm - Airport Administration 159. 12114214 Capital Expenditure - Work in Progress - Solar Farm - Airport Administration 159. 12114214 Capital Expenditure - Work in Progress - Solar Farm Deal Enginee & Resiability - Airport Administration 159. 12114214 Capital Expenditure - Furniture & Equipment - If Network Upgrade - Airport Administration 159. 12114214 Capital Expenditure - Furniture & Equipment - If Network Upgrade - Airport Administration 159. 12114214 Capital Expenditure - Buildings: Airport - Start House Returbsishment - Airport Administration 159. 12114215 Capital Expenditure - Buildings: Airport - Start Revenue Services - Airport Administration 159. 12114215 Capital Expenditure - Buildings: Airport - Start House Returbsishment - Airport Administration 159. 12114215 Capital Expenditure - Work in Progress - Horritan - Airport Administration 159. 12114215 Capital Expenditure - Work in Progress - Horritan - Airport Administration 159. 12114215 Capital Expenditure - Work in Progress - Horritan - Airport Administration 159. 12114215 Capital Expenditure - Work in Progress - Horritan - Airport Administration 159. 12114215 Capital Expenditure - Work in Progress - Horritan -		
1103390 Operaciation on Assets - Youth Services \$17. Operating Income \$2. Income Programmer Annihi Casta Distributed - Youth Services \$5. Income Inco	- · · · · · · · · · · · · · · · · · · ·	
110339 Other Expenditure - Admin Costs Distributed - Youth Services 13333 Other Revenue - Reimbursement - Youth Services 13333 Other Revenue - Reimbursement - Youth Services 144ministration Building Overheads 157 1214234 Marierials and Contracts - Building Maintenance - Administration Building Overheads 157 1214234 Marierials and Contracts - Building Maintenance - Administration Building Overheads 157 121601 Capital Expenditure 1518, 300 1210101 Capital Expenditure - Work in Progress - Solar Farm - Airport Administration 1210101 Capital Expenditure - Work in Progress - Solar Farm - Airport Administration 1210101 Capital Expenditure - Work in Progress - Solar Farm - Airport Administration 1210101 Capital Expenditure - Work in Progress - Solar Farm Des Inglience & Fassibility - Airport Administration 1210101 Capital Expenditure - Work in Progress - Solar Farm Des Inglience & Fassibility - Airport Administration 1210101 Capital Expenditure - Work in Progress - Solar Farm Des Inglience & Fassibility - Airport Administration 1210101 Capital Expenditure - Work in Progress - Solar Farm Des Inglience & Fassibility - Airport Administration 1210101 Capital Expenditure - Work in Progress - Solar Farm Des Inglience & Fassibility - Airport Administration 1210101 Capital Expenditure - Work in Progress - Work et & Sewers Exvises - Airport Administration 1210101 Capital Expenditure - Buildings - Airport - Work et al. Airport - Administration 1210101 Capital Expenditure - Buildings - Airport - Maintenant - Airport Administration 1210101 Capital Expenditure - Work in Progress - Variety - Administration 1210101 Capital Expenditure - Work in Progress - Infra. Airport - Administration 1210101 Capital Expenditure - Work in Progress - Infra. Airport - Administration 1210101 Capital Expenditure - Work in Progress - Infra. Airport - Administration 1210101 Capital Expenditure - Work in Progress - Infra. Airport - Airport Administration 1210101 Capital Expenditure - Work in Progress - Infra. Airport - Airport - Airport Administration 121		
103331 Other Revenue - Reimbursement - Youth Services  1585  1676  1676  1677  1676  1677  1676  1677	•	
Administration Building Overheads   58,		
Administration Building Overheads  7.7  Operating Expenditure  7.7  12141243 Mahareitals and Contracts - Building Maintenance - Administration Building Overheads  7.7  Airport Administration  7.7  Airport Administration  7.7  Airport Administration  7.7  1214014 Capital Expenditure  7.7  1214010 Capital Expenditure  7.7  1214011 Capital Expenditure  7.7  1214011 Capital Expenditure  7.7  1214012 Capital Expenditure  7.7  1214012 Capital Expenditure  7.7  1214012 Capital Expenditure  7.7  1214013 Capital Expenditure  7.7  1214014 Capital Expenditure  7.7  1214014 Capital Expenditure  7.7  1214014 Capital Expenditure  7.7  1214015 Capital Expenditure  1.7  1.7  1.7  1.7  1.7  1.7  1.7  1.	·	
Administration Building Overheads  7. 1214234 Materials and Contracts - Building Maintenance - Administration Building Overheads  7. 1214234 Materials and Contracts - Building Maintenance - Administration  7. 1214234 Materials and Contracts - Building Maintenance - Administration  7. 12120402 Capital Expenditure  7. 12120402 Capital Expenditure - Work in Progress - Solar Farm - Airport Administration  7. 12120402 Capital Expenditure - Work in Progress - Carpark - Ground Transport Reconfiguration - Airport Administration  7. 1210402 Capital Expenditure - Work in Progress - Carpark - Ground Transport Reconfiguration - Airport Administration  7. 1210402 Capital Expenditure - Work in Progress - Solar Farm Developed - Airport Administration  7. 1210402 Capital Expenditure - Work in Progress - Solar Farm Developed - Airport Administration  7. 1210403 Capital Expenditure - Work in Progress - Solar Farm Developed - Airport Administration  7. 1210405 Capital Expenditure - Buildings: Airport - Stuff Housing Refurbishment - Airport Administration  7. 1210405 Capital Expenditure - Buildings: Airport - Stuff Housing Refurbishment - Airport Administration  7. 1210405 Capital Expenditure - Infrastructure: Airport - Taxiway Overlay - Airport Administration  7. 1210405 Capital Expenditure - Infrastructure: Airport - Taxiway Overlay - Airport Administration  7. 1210405 Capital Expenditure - Work in Progress - Infras: Airport - Aprino Lighting Upgnade - Airport Administration  1210406 Capital Expenditure - Work in Progress - Infras: Airport - Aprino Lighting Upgrades - Airport Administration  1210406 Capital Expenditure - Work in Progress - Security Upgrades Cort - Airport Administration  1210406 Capital Expenditure - Work in Progress - Security Upgrades Cort - Airport Administration  1210406 Capital Expenditure - Work in Progress - Security Vargades Cort - Airport Administration  1210406 Capital Expenditure - Work in Progress - Security Vargades Cort - Airport Administration  1210406 Capital Expenditure - Work in Progress - Secu		1,00
Operating Expenditure         57.           Liz (1243 Materials and Contracts - Building Maintenance - Administration Building Overheads         57.           Airport Administration         57.026.           Capital Expenditure         Work in Progress - Solar Farm - Airport Administration         51.83.00.           122040 Logapital Expenditure - Work in Progress - Solar Farm - Airport Administration         880.           122041 Capital Expenditure - Work in Progress - Solar Farm Due Dillegnes Airport Administration         879.           121041 Capital Expenditure - Work in Progress - Solar Farm Due Dillegnes Airport Administration         979.           121041 Capital Expenditure - Work in Progress - Solar Farm Due Dillegnes Airport Administration         920.           121042 Capital Expenditure - Work in Progress - Water & Sewer Services - Airport Administration         923.75.           121045 Capital Expenditure - Buildings Airport - Sulfiding Upgrades - Airport Administration         975.           121045 Capital Expenditure - Infrastructure: Airport - Main Apron Strengthening - Airport Administration         975.           121045 Capital Expenditure - Infrastructure: Airport - Main Apron Strengthening - Airport Administration         975.           121046 Capital Expenditure - Infrastructure: Airport - Main Apron Strengthening - Airport Administration         975.           121046 Capital Expenditure - Work in Progress - Infras Airport - Remarks Part - Part - Airport Administration         980.      <	<u> </u>	\$7.7
12142243 Materials and Contracts - Building Maintenance - Administration Building Overheads Airport Administration 5770.26. Copital Expenditure 1210401 Capital Expenditure - Work in Progress - Solar Farm - Airport Administration 1210402 Capital Expenditure - Work in Progress - Carpark - Ground Transport Reconfiguration - Airport Administration 1210401 Capital Expenditure - Work in Progress - Carpark - Ground Transport Reconfiguration - Airport Administration 1210401 Capital Expenditure - Work in Progress - Solar Farm Develocity - Airport Administration 1210401 Capital Expenditure - Work in Progress - Solar Farm Develocity - Airport Administration 1210402 Capital Expenditure - Work in Progress - Solar Farm Develocity University - Airport Administration 1210404 Capital Expenditure - Work in Progress - Water & Sewer Services - Airport Administration 1210405 Capital Expenditure - Buildings Airport - Staff Housing Refurbishment - Airport Administration 121045 Capital Expenditure - Buildings Airport - Staff Housing Refurbishment - Airport Administration 121045 Capital Expenditure - Infrastructure: Airport - Taway Overlay - Airport Administration 1210405 Capital Expenditure - Infrastructure: Airport - Taway Overlay - Airport Administration 1210405 Capital Expenditure - Infrastructure: Airport - Taway Overlay - Airport Administration 1210405 Capital Expenditure - Work in Progress - Infrasial Airport - Airport Administration 1210406 Capital Expenditure - Work in Progress - Infrasial Airport - Airport Administration 1210407 Capital Expenditure - Work in Progress - Infrasial Airport - Airport Administration 1210408 Capital Expenditure - Work in Progress - Infrasial Airport - Airport Administration 1210408 Capital Expenditure - Work in Progress - Infrasial Airport - Airport Administration 1210408 Capital Expenditure - Work in Progress - Infrasial Airport - Airport Administration 1210408 Capital Expenditure - Work in Progress - Infrasial Airport - Airport Administration 1210408 Capital Expenditure - Work in Progress - Infra	-	
Airport Administration (2njtal Expenditure - Work in Progress - Solar Farm - Airport Administration (31,83,00, 121,0001 Capital Expenditure - Work in Progress - Solar Farm - Airport Administration (380,00,100,100,100,100,100,100,100,100,10		
1210401 Capital Expenditure - Work in Progress - Solar Farm - Airport Administration		
1210401 Capital Expenditure - Work in Progress - Salpark : Ground Transport Reconfiguration - Airport Administration \$800, 1210410 Capital Expenditure - Buildings: Airport - Terminal Precinct - Airport Administration \$770, 1210412 Capital Expenditure - Work in Progress - Solar Farm Due Diligence & Feasibility - Airport Administration \$750, 1210412 Capital Expenditure - Furniture & Equipment - IT Network Ulggrade - Airport Administration \$750, 1210420 Capital Expenditure - Furniture & Equipment - IT Network Ulggrade - Airport Administration \$23, 375, 1210450 Capital Expenditure - Buildings: Airport - Staff Housing Refurbishment - Airport Administration \$15, 1210451 Capital Expenditure - Buildings: Airport - Staff Housing Refurbishment - Airport Administration \$750, 1210454 Capital Expenditure - Infrastructure: Airport - Taxiway Overlay - Airport Administration \$750, 1210452 Capital Expenditure - Infrastructure: Airport - Taxiway Overlay - Airport Administration \$750, 1210462 Capital Expenditure - Infrastructure: Airport - Main Apron Strengthening - Airport Administration \$750, 1210462 Capital Expenditure - Infrastructure: Airport - Perimeter Fence Ulggrade and Crash Gates - Airport Administration \$750, 1210462 Capital Expenditure - Work in Progress - Infrastructure: Airport - Apron Lighting Ulggrades - Airport Administration \$100, 1210476 Capital Expenditure - Work in Progress - Infrastructure: Airport - Apron Lighting Ulggrades - Airport Administration \$100, 1210476 Capital Expenditure - Work in Progress - Infrastructure: Airport - Apron Lighting Ulggrades - Airport Administration \$100, 1210476 Capital Expenditure - Work in Progress - Security Ulggrades CTO - Airport Administration \$100, 1210476 Capital Expenditure - Work in Progress - Security Ulggrades CTO - Airport Administration \$100, 1210476 Capital Expenditure - Repayment of Debentures - Loan Principal Payments : Airport Administration \$100, 1210476 Capital Expenditure - Repayment of Debentures - Loan Principal Payments : Airport Administration \$100, 1210	•	
1210402 Capital Expenditure - Work in Progress - Carpark : Ground Transport Reconfiguration - Airport Administration 5790, 1210412 Capital Expenditure - Work in Progress - Solar Farm Due Diligence & Feasibility - Airport Administration 575, 1210421 Capital Expenditure - Work in Progress - Solar Farm Due Diligence & Feasibility - Airport Administration 523, 75, 1210421 Capital Expenditure - Work in Progress - Water & Sewer Services - Airport Administration 523, 75, 1210450 Capital Expenditure - Work in Progress - Water & Sewer Services - Airport Administration 535, 1210451 Capital Expenditure - Buildings: Airport - Staff Housing Refurbishment - Airport Administration 5750, 1210452 Capital Expenditure - Buildings: Airport - Buildings (Airport - Buildings) (Airpo	• • •	
1210410 Capital Expenditure - Buildings: Airport - Terminal Precinct - Airport Administration		
1210412 Capital Expenditure - Work in Progress - Solar Farm Due Diligence & Feasibility - Airport Administration \$20. 1210442 Capital Expenditure - Work in Progress - Water & Sewer Services - Airport Administration \$23. 1210445 Capital Expenditure - Buildings: Airport - Staff Housing Refurbishment - Airport Administration \$75. 1210455 Capital Expenditure - Buildings: Airport - Building Upgrades - Airport Administration \$75. 1210454 Capital Expenditure - Buildings: Airport - Building Pupar des - Airport Administration \$75. 1210455 Capital Expenditure - Infrastructure: Airport - Taxiway Overlay - Airport Administration \$4.750. 1210455 Capital Expenditure - Infrastructure: Airport - Main Apron Strengthening - Airport Administration \$755. 1210462 Capital Expenditure - Infrastructure: Airport - Main Apron Strengthening - Airport Administration \$1,250. 1210463 Capital Expenditure - Work in Progress - Infra-Airport - Perimeter Fence Upgrade and Crash Gates - Airport Administration \$1,050. 1210477 Capital Expenditure - Work in Progress - Infra-Airport - Perimeter Fence Upgrade and Crash Gates - Airport Administration \$1,000. 1210477 Capital Expenditure - Work in Progress - Security Upgrades CTO - Airport Administration \$100. 1210498 Capital Expenditure - Work in Progress - Security Upgrades CTO - Airport Administration \$100. 1210499 Capital Expenditure - Work in Progress - Security Upgrades CTO - Airport Administration \$400. 1210499 Capital Expenditure - Work in Progress - Security Upgrades CTO - Airport Administration \$1,659. 1210201 Employee Costs - Superannuation - Airport Administration \$1,659. 1210201 Employee Costs - Superannuation - Airport Administration \$1,659. 1210212 Employee Costs - Protective Coloning & Equipment - Airport Administration \$1,659. 1210215 Employee Costs - Fringe Benefits Tax - Airport Administration \$1,659. 1210225 Materials and Contracts - Airport House 1 Waintenance - IAP Administration \$3,11,10223 Materials and Contracts - Airport House 2 Maintenance - IAP Administration \$3,11,10223 Mater		
1210421 Capital Expenditure - Furniture & Equipment - IT Network Upgrade - Airport Administration   \$2.375		
1210442 Capital Expenditure - Work in Progress - Water & Sewer Services - Airport Administration 51, 23, 175, 1210450 Capital Expenditure - Buildings: Airport - Staff Housing Refurbishment - Airport Administration 5750, 1210451 Capital Expenditure - Infrastructure: Airport - Taxiway Overlay - Airport Administration 5, 5750, 1210454 Capital Expenditure - Infrastructure: Airport - Taxiway Overlay - Airport Administration 5, 5750, 1210455 Capital Expenditure - Infrastructure: Airport - Taxiway Overlay - Airport Administration 5, 5755, 1210462 Capital Expenditure - Work in Progress - Infra-Airport - Perimeter Fence Upgrade and Crash Gates - Airport Administration 5, 1200, 1210453 Capital Expenditure - Work in Progress - Infra-Airport - Perimeter Fence Upgrade and Crash Gates - Airport Administration 5, 1000, 1210475 Capital Expenditure - Infrastructure: Airport - Storm Water Drainage - Airport Administration 5, 1000, 1210476 Capital Expenditure - Work in Progress - Infra-Airport - Storm Water Drainage - Airport Administration 5, 1000, 1210489 Capital Expenditure - Work in Progress - Security Upgrades CTO - Airport Administration 5, 1000, 1210489 Capital Expenditure - Work in Progress - Security Upgrades CTO - Airport Administration 5, 1000, 1210489 Capital Expenditure - Work in Progress - Security Upgrades CTO - Airport Administration 5, 1000, 1210490 Capital Expenditure - National Airport Administration 5, 1000, 121041 Employee Costs - Superannuation - Airport Administration 5, 1000, 121041 Employee Costs - Superannuation - Airport Administration 5, 1000, 121041 Employee Costs - Froetective Clothing & Equipment - Airport Administration 5, 1000, 121041 Employee Costs - Fringe Benefits Tax - Airport Administration 5, 1000, 121041 Employee Costs - Fringe Benefits Tax - Airport Administration 5, 1000, 121041 Employee Costs - Fringe Benefits Tax - Airport Administration 5, 1000, 1210425 Materials and Contracts - Airport House 2: Maintenance - IAP Administration 5, 1000, 1210425 Materials and Contracts - Airport House 2		
1210450 Capital Expenditure - Buildings: Airport - Staff Housing Refurbishment - Airport Administration \$750. 1210454 Capital Expenditure - Buildings: Airport - Building Upgrades - Airport Administration \$750. 1210455 Capital Expenditure - Infrastructure: Airport - Taxiway Overlay - Airport Administration \$755. 1210465 Capital Expenditure - Mork in Progress - Infrastryort - Main Apron Strengthening - Airport Administration \$755. 1210462 Capital Expenditure - Work in Progress - Infrastryort - Perimeter Fence Upgrade and Crash Gates - Airport Administration \$10,200. 1210476 Capital Expenditure - Work in Progress - Infrastryort - Perimeter Fence Upgrade and Crash Gates - Airport Administration \$1,000. 1210477 Capital Expenditure - Work in Progress - Infrastryort - Perimeter Fence Upgrade and Crash Gates - Airport Administration \$1,000. 1210477 Capital Expenditure - Work in Progress - Infrastryort - Runway Resheet : Northern Apron Extension - Airport Administration \$1,000. 1210479 Capital Expenditure - Work in Progress - Security Upgrades CTO - Airport Administration \$1,000. 1210496 Capital Expenditure - Work in Progress - Security Upgrades CTO - Airport Administration \$400. 1210496 Capital Expenditure - Repayment of Debentures - Loan Principal Payments : Airport Administration \$1,000. 1210496 Capital Expenditure - Repayment of Debentures - Loan Principal Payments : Airport Administration \$1,000. 1210201 Employee Costs - Salaries - Airport Administration \$1,000. 1210211 Employee Costs - Superannuation - Airport Administration \$1,000. 1210212 Employee Costs - Fringe Benefits Tax - Airport Administration \$1,000. 1210212 Employee Costs - Fringe Benefits Tax - Airport Administration \$1,000. 1210220 Employee Costs - Training & Development - Airport Administration \$2,000. 1210220 Employee Costs - Training & Development - Airport Administration \$2,000. 1210220 Materials and Contracts - Airport House 10 : Maintenance - IAP Administration \$3,000. 1210220 Materials and Contracts - Airport House 2 : Maintenance - IAP Administ		
1210451 Capital Expenditure - Buildings: Airport - Buildings Upgrades - Airport Administration \$4,750, 1210454 Capital Expenditure - Infrastructure: Airport - Main Apron Strengthening - Airport Administration \$755, 1210462 Capital Expenditure - Infrastructure: Airport - Main Apron Strengthening - Airport Administration \$755, 1210463 Capital Expenditure - Work in Progress - Infra-Airport - Perimeter Fence Upgrade and Crash Gates - Airport Administration \$400, 1210476 Capital Expenditure - Work in Progress - Infra-Airport - Perimeter Fence Upgrade and Crash Gates - Airport Administration \$1,050, 1210477 Capital Expenditure - Work in Progress - Infra-Airport - Apron Lighting Upgrades - Airport Administration \$1,000, 1210497 Capital Expenditure - Work in Progress - Security Upgrades - Airport Administration \$100, 1210499 Capital Expenditure - Work in Progress - Security Upgrades - CTO - Airport Administration \$400, 1210496 Capital Expenditure - Work in Progress - Security Upgrades - CTO - Airport Administration \$400, 1210496 Capital Expenditure - Repayment of Debentures - Loan Principal Payments : Airport Housing (131) - Airport Administratio \$40, 1210496 Capital Expenditure - Repayment of Debentures - Loan Principal Payments : Airport Housing (131) - Airport Administratio \$1,659, 1210021 Employee Costs - Superannuation - Airport Administration \$1,659, 1210212 Employee Costs - Superannuation - Contribution - Airport Administration \$15, 1210212 Employee Costs - Travel & Accommodation - Airport Administration \$15, 1210214 Employee Costs - Travel & Accommodation - Airport Administration \$15, 1210216 Employee Costs - Workers Compensation Insurance - Airport Administration \$15, 1210220 Employee Costs - Workers Compensation Insurance - Airport Administration \$1, 1210220 Employee Costs - Workers Compensation Insurance - Airport Administration \$3, 1210220 Materials and Contracts - Airport House 2 : Maintenance - IAP Administration \$3, 1210220 Materials and Contracts - Airport House 3 : Maintenance - IAP Administration \$3,		
1210454 Capital Expenditure - Infrastructure: Airport - Taxiway Overlay - Airport Administration \$4,750, 1210455 Capital Expenditure - Infrastructure: Airport Admin Apron Strengthening - Airport Administration \$755, 1210462 Capital Expenditure - Work in Progress - Infra-Airport - Perimeter Fence Upgrade and Crash Gates - Airport Administration \$1,250, 1210463 Capital Expenditure - Work in Progress - Infra-Airport - Perimeter Fence Upgrade and Crash Gates - Airport Administration \$1,050, 1210477 Capital Expenditure - Work in Progress - Infra. Airport - Apron Extension - Airport Administration \$1,050, 1210477 Capital Expenditure - Work in Progress - Fortal Airport - Administration \$1,050, 1210497 Capital Expenditure - Work in Progress - Security Upgrades CTO - Airport Administration \$100, 1210496 Capital Expenditure - Repayment of Debentures - Loan Principal Payments : Airport Housing (131) - Airport Administratio \$44, 40 Perating Expenditure - Repayment of Debentures - Loan Principal Payments : Airport Housing (131) - Airport Administratio \$4, 1210211 Employee Costs - Salaries - Airport Administration \$1,050, 1210212 Employee Costs - Superannuation - Airport Administration \$1,050, 1210212 Employee Costs - Superannuation Contribution - Airport Administration \$1,050, 1210212 Employee Costs - Frotective Clothing & Equipment - Airport Administration \$1,050, 1210212 Employee Costs - Travel & Accommodation - Airport Administration \$1,050, 1210214 Employee Costs - Fringe Benefits Tax - Airport Administration \$1,050, 1210215 Employee Costs - Fringe Benefits Tax - Airport Administration \$2,00, 1210220 Employee Costs - Workers Compensation Insurance - Airport Administration \$2,00, 1210229 Materials and Contracts - Airport House 10: Maintenance - IAP Administration \$3,00, 1210229 Materials and Contracts - Airport House 2: Maintenance - IAP Administration \$3,00, 1210229 Materials and Contracts - Airport House 3: Maintenance - IAP Administration \$3,00, 1210237 Utilities - Worker Comporation Charges - Airport Administration \$		
1210455 Capital Expenditure - Infrastructure: Airport - Main Apron Strengthening - Airport Administration \$755, 1210462 Capital Expenditure - Work in Progress - Infra-Airport - Perimeter Fence Upgrade and Crash Gates - Airport Administration \$1,250, 1210463 Capital Expenditure - Infrastructure: Airport - Auruway Resheet: Northern Apron Extension - Airport Administration \$1,050, 1210476 Capital Expenditure - Work in Progress - Infra-Airport - Apron Lighting Upgrades - Airport Administration \$1,050, 1210497 Capital Expenditure - Work in Progress - Security Upgrades CTO - Airport Administration \$100, 1210489 Capital Expenditure - Work in Progress - Security Upgrades CTO - Airport Administration \$400, 1210496 Capital Expenditure - Repayment of Debentures - Loan Principal Payments : Airport Administration \$400, 1210496 Capital Expenditure - Repayment of Debentures - Loan Principal Payments : Airport Administration \$7,935, 1210211 Employee Costs - Salaries - Airport Administration \$1,659, 1210211 Employee Costs - Superannuation - Airport Administration \$162, 1210212 Employee Costs - Superannuation Co Contribution - Airport Administration \$26, 1210213 Employee Costs - Protective Clothing & Equipment - Airport Administration \$35, 1210214 Employee Costs - Travel & Accommodation - Airport Administration \$40, 1210215 Employee Costs - Travel & Accommodation - Airport Administration \$35, 1210226 Employee Costs - Workers Compensation Insurance - Airport Administration \$35, 1210226 Employee Costs - Training & Development - Airport Administration \$35, 1210226 Materials and Contracts - Airport House 2 : Maintenance - IAP Administration \$3, 1210229 Materials and Contracts - Airport House 2 : Maintenance - IAP Administration \$3, 1210229 Materials and Contracts - Airport House 3 : Maintenance - IAP Administration \$3, 1210229 Materials and Contracts - Airport House 3 : Maintenance - IAP Administration \$3, 1210231 Materials and Contracts - Surport Administration \$30, 1210235 Materials and Contracts - Virport Administration \$30, 1210		
1210462 Capital Expenditure - Mork in Progress -Infra:Airport - Perimeter Fence Upgrade and Crash Gates - Airport Administration 5400, 1210476 Capital Expenditure - Work in Progress -Infra: Airport - Runway Resheet : Northern Apron Extension - Airport Administration 51,050, 1210477 Capital Expenditure - Work in Progress - Infra: Airport - Apron Lighting Upgrades - Airport Administration 5100, 1210489 Capital Expenditure - Work in Progress - Security Upgrades CTO - Airport Administration 5400, 1210496 Capital Expenditure - Work in Progress - Security Upgrades CTO - Airport Administration 5400, 1210496 Capital Expenditure - Repayment of Debentures - Loan Principal Payments : Airport Housing (131) - Airport Administratio 540, 1210412 Employee Costs - Superannuation - Airport Administration 540, 1210211 Employee Costs - Superannuation - Airport Administration 540, 1210212 Employee Costs - Superannuation - Contribution - Airport Administration 540, 1210212 Employee Costs - Superannuation - Airport Administration 540, 1210213 Employee Costs - Frotective Clothing & Equipment - Airport Administration 540, 1210215 Employee Costs - Travel & Accommodation - Airport Administration 540, 1210215 Employee Costs - Fringe Benefits Tax - Airport Administration 540, 1210216 Employee Costs - Training & Development - Airport Administration 540, 1210226 Materials and Contracts - Airport House 10: Maintenance - IAP Administration 540, 1210226 Materials and Contracts - Airport House 2: Maintenance - IAP Administration 540, 1210229 Materials and Contracts - Airport House 2: Maintenance - IAP Administration 540, 1210230 Materials and Contracts - Airport House 3: Maintenance - IAP Administration 540, 1210230 Materials and Contracts - Airport House 3: Maintenance - IAP Administration 540, 1210234 Materials and Contracts - Airport House 4: Maintenance - IAP Administration 540, 1210234 Materials and Contracts - Airport Administration 540, 1210235 Materials and Contracts - Building Maintenance (Buildings covered under lease arrangements) - A		
1210463 Capital Expenditure - Infrastructure: Airport - Rumway Resheet : Northern Apron Extension - Airport Administration \$1,050, 1210477 Capital Expenditure - Work in Progress - Infrast Airport - Apron Lighting Uggrades - Airport Administration \$1,050, 1210477 Capital Expenditure - Infrastructure: Airport - Storm Water Drainage - Airport Administration \$400, 1210498 Capital Expenditure - Repayment of Debentures - Loan Principal Payments : Airport Housing (131) - Airport Administration \$400, 1210496 Capital Expenditure - Repayment of Debentures - Loan Principal Payments : Airport Housing (131) - Airport Administration \$7,935, 1210201 Employee Costs - Salaries - Airport Administration \$1,659, 1210211 Employee Costs - Superannuation - Airport Administration \$1,659, 1210211 Employee Costs - Superannuation Co Contribution - Airport Administration \$1,659, 1210213 Employee Costs - Superannuation Co Contribution - Airport Administration \$1,50, 1210213 Employee Costs - Travel & Accommodation - Airport Administration \$1,50, 1210215 Employee Costs - Travel & Accommodation - Airport Administration \$1,50, 1210215 Employee Costs - Travel & Accommodation - Airport Administration \$1,50, 1210216 Employee Costs - Travel & Accommodation - Airport Administration \$1,50, 1210216 Employee Costs - Training & Development - Airport Administration \$2,7, 1210220 Employee Costs - Training & Development - Airport Administration \$2,7, 1210220 Employee Costs - Training & Development - Airport Administration \$3, 1210228 Materials and Contracts - Airport House 10: Maintenance - IAP Administration \$3, 1210228 Materials and Contracts - Airport House 2: Maintenance - IAP Administration \$3, 1210239 Materials and Contracts - Airport House 4: Maintenance - IAP Administration \$3, 1210234 Materials and Contracts - Airport House 4: Maintenance - IAP Administration \$3, 1210234 Materials and Contracts - Airport Administration \$30, 121035 Materials and Contracts - CCTV Maintenance - Airport Administration \$30, 121035 Materials and Contracts - CCTV Mainte		
1210476 Capital Expenditure - Work in Progress -Infra: Airport - Apron Lighting Upgrades - Airport Administration \$1,050, 1210477 Capital Expenditure - Infrastructure: Airport - Storm Water Drainage - Airport Administration \$100, 1210486 Capital Expenditure - Nork in Progress - Security Upgrades CTO - Airport Administration \$400, 1210496 Capital Expenditure - Repayment of Debentures - Loan Principal Payments : Airport Housing (131) - Airport Administratic \$44, \$40, \$40, \$40, \$40, \$40, \$40, \$40,		
1210477 Capital Expenditure - Infrastructure: Airport - Storm Water Drainage - Airport Administration \$100, 1210489 Capital Expenditure - Work in Progress - Security Upgrades CTO - Airport Administration \$400, 1210496 Capital Expenditure - Repayment of Debentures - Loan Principal Payments : Airport Housing (131) - Airport Administratio \$44,   Operating Expenditure - Repayment of Debentures - Loan Principal Payments : Airport Housing (131) - Airport Administratio \$7,935,  1210211 Employee Costs - Salaries - Airport Administration \$1,659,  1210211 Employee Costs - Superannuation - Airport Administration \$526,  1210212 Employee Costs - Superannuation Co Contribution - Airport Administration \$52,  1210213 Employee Costs - Protective Clothing & Equipment - Airport Administration \$52,  1210214 Employee Costs - Protective Clothing & Equipment - Airport Administration \$52,  1210215 Employee Costs - Fringe Benefits Tax - Airport Administration \$52,  1210216 Employee Costs - Fringe Benefits Tax - Airport Administration \$52,  1210220 Employee Costs - Workers Compensation Insurance - Airport Administration \$52,  1210220 Employee Costs - Training & Development - Airport Administration \$52,  1210228 Materials and Contracts - Airport House 2: Maintenance - IAP Administration \$53,  1210229 Materials and Contracts - Airport House 2: Maintenance - IAP Administration \$53,  1210229 Materials and Contracts - Airport House 2: Maintenance - IAP Administration \$33,  1210231 Insurance - Property Insurance - Airport Administration \$31,  1210232 Materials and Contracts - Security Screening Contract Fees - Airport Administration \$50,  1210235 Materials and Contracts - Building Maintenance (buildings covered under lease arrangements) - Airport Administration \$50,  1210235 Materials and Contracts - Building Maintenance (buildings covered under lease arrangements) - Airport Administration \$6,  1210235 Materials and Contracts - Grapers - Airport Administration \$50,  1210235 Materials and Contracts - Airport Administration \$50,  1210235 Materi		
1210489 Capital Expenditure - Work in Progress - Security Upgrades CTO - Airport Administration 1210496 Capital Expenditure - Repayment of Debentures - Loan Principal Payments : Airport Housing (131) - Airport Administratio 1210201 Employee Costs - Salaries - Airport Administration 1210211 Employee Costs - Superannuation - Airport Administration 1210212 Employee Costs - Superannuation - Airport Administration 1210213 Employee Costs - Superannuation - Airport Administration 1210213 Employee Costs - Superannuation - Airport Administration 1210214 Employee Costs - Protective Clothing & Equipment - Airport Administration 1210215 Employee Costs - Protective Clothing & Equipment - Airport Administration 1210215 Employee Costs - Fringe Benefits Tax - Airport Administration 1210216 Employee Costs - Fringe Benefits Tax - Airport Administration 1210220 Employee Costs - Workers Compensation Insurance - Airport Administration 1210220 Employee Costs - Training & Development - Airport Administration 1210226 Materials and Contracts - Airport House 1: Maintenance - IAP Administration 1223 Materials and Contracts - Airport House 2: Maintenance - IAP Administration 1223 Materials and Contracts - Airport House 3: Maintenance - IAP Administration 1223 Insurance - Property Insurance - Airport Administration 1223 Insurance - Property Insurance - Airport Administration 1223 Materials and Contracts - Security Screening Contract Fees - Airport Administration 1223 Materials and Contracts - Building Maintenance (buildings covered under lease arrangements) - Airport Administration 1223 Materials and Contracts - Building Maintenance (buildings covered under lease arrangements) - Airport Administration 122023 Materials and Contracts - Building Maintenance - Airport Administration 122023 Materials and Contracts - Building Maintenance - Airport Administration 122023 Materials and Contracts - CCTV Maintenance - Airport Administration 122023 Materials and Contracts - Office Expenses - Airport Administration 122025 Materials and Contracts - Offi		
1210496 Capital Expenditure - Repayment of Debentures - Loan Principal Payments : Airport Housing (131) - Airport Administration\$44,Operating Expenditure\$7,935,1210201 Employee Costs - Superannuation - Airport Administration\$1,659,1210211 Employee Costs - Superannuation Co Contribution - Airport Administration\$26,1210212 Employee Costs - Superannuation Co Contribution - Airport Administration\$26,1210213 Employee Costs - Protective Clothing & Equipment - Airport Administration\$40,1210214 Employee Costs - Pringe Benefits Tax - Airport Administration\$15,1210215 Employee Costs - Fringe Benefits Tax - Airport Administration\$15,1210216 Employee Costs - Workers Compensation Insurance - Airport Administration\$27,1210220 Employee Costs - Training & Development - Airport Administration\$44,12102220 Employee Costs - Training & Development - Airport Administration\$45,12102226 Materials and Contracts - Airport House 10: Maintenance - IAP Administration\$3,12102229 Materials and Contracts - Airport House 2: Maintenance - IAP Administration\$3,12102230 Materials and Contracts - Airport House 4: Maintenance - IAP Administration\$3,1210231 Insurance - Property Insurance - Airport Administration\$3,1210232 Materials and Contracts - Security Screening Contract Fees - Airport Administration\$310,1210233 Materials and Contracts - Security Screening Contract Fees - Airport Administration\$50,1210235 Materials and Contracts - CCTV Maintenance - Airport Administration\$50,1210236 Utilities - Electricity Charges - Airport Administration\$50, </td <td></td> <td></td>		
Operating Expenditure\$7,935,1210201 Employee Costs - Salaries - Airport Administration\$1,659,1210211 Employee Costs - Superannuation - Airport Administration\$162,1210212 Employee Costs - Superannuation Co Contribution - Airport Administration\$26,1210213 Employee Costs - Superannuation Co Contribution - Airport Administration\$15,1210214 Employee Costs - Protective Clothing & Equipment - Airport Administration\$15,1210215 Employee Costs - Friavel & Accommodation - Airport Administration\$40,1210215 Employee Costs - Friape Benefits Tax - Airport Administration\$15,1210216 Employee Costs - Workers Compensation Insurance - Airport Administration\$27,1210220 Employee Costs - Training & Development - Airport Administration\$3,1210226 Materials and Contracts - Airport House 10 : Maintenance - IAP Administration\$3,1210228 Materials and Contracts - Airport House 2 : Maintenance - IAP Administration\$3,1210229 Materials and Contracts - Airport House 3 : Maintenance - IAP Administration\$3,1210230 Materials and Contracts - Airport House 4 : Maintenance - IAP Administration\$3,1210231 Insurance - Property Insurance - Airport Administration\$313,1210232 Materials and Contracts - Security Screening Contract Fees - Airport Administration\$10,1210235 Materials and Contracts - Security Screening Contract Fees - Airport Administration\$10,1210237 Utilities - Electricity Charges - Airport Administration\$30,1210243 Materials and Contracts - CCTV Maintenance - Airport Administration\$6,1210245 Materials and Contracts - Office		
1210201 Employee Costs - Salaries - Airport Administration \$1,659, 1210211 Employee Costs - Superannuation - Airport Administration \$162, 1210211 Employee Costs - Superannuation Contribution - Airport Administration \$26, 1210213 Employee Costs - Protective Clothing & Equipment - Airport Administration \$15, 1210214 Employee Costs - Protective Clothing & Equipment - Airport Administration \$15, 1210214 Employee Costs - Fringe Benefits Tax - Airport Administration \$11, 1210215 Employee Costs - Fringe Benefits Tax - Airport Administration \$15, 1210216 Employee Costs - Workers Compensation Insurance - Airport Administration \$15, 1210216 Employee Costs - Workers Compensation Insurance - Airport Administration \$27, 1210220 Employee Costs - Training & Development - Airport Administration \$45, 1210226 Materials and Contracts - Airport House 10 : Maintenance - IAP Administration \$5, 1210228 Materials and Contracts - Airport House 2 : Maintenance - IAP Administration \$5, 1210229 Materials and Contracts - Airport House 3 : Maintenance - IAP Administration \$3, 1210230 Materials and Contracts - Airport House 4 : Maintenance - IAP Administration \$3, 1210231 Insurance - Property Insurance - Airport Administration \$3, 1210232 Materials and Contracts - Security Screening Contract Fees - Airport Administration \$313, 1210232 Materials and Contracts - Building Maintenance (buildings covered under lease arrangements) - Airport Administration \$10, 1210235 Materials and Contracts - CCTV Maintenance - Airport Administration \$200, 1210236 Utilities - Electricity Charges - Airport Administration \$50, 1210237 Utilities - Electricity Charges - Airport Administration \$50, 1210252 Materials and Contracts - CGTV Maintenance - Airport Administration \$50, 1210252 Materials and Contracts - CGTV Maintenance - Airport Administration \$50, 1210252 Materials and Contracts - Valuation, Survey & Legal Expenses - Airport Administration \$50, 1210259 Materials and Contracts - Valuation, Survey & Legal Expenses - Airport Administration \$50, 1210250 Material		
1210211 Employee Costs - Superannuation - Airport Administration \$162, 1210212 Employee Costs - Superannuation Co Contribution - Airport Administration \$26, 1210213 Employee Costs - Protective Clothing & Equipment - Airport Administration \$15, 1210214 Employee Costs - Protective Clothing & Equipment - Airport Administration \$15, 1210214 Employee Costs - Travel & Accommodation - Airport Administration \$15, 1210215 Employee Costs - Travel & Accommodation - Airport Administration \$15, 1210216 Employee Costs - Fringe Benefits Tax - Airport Administration \$27, 1210210 Employee Costs - Training & Development - Airport Administration \$27, 1210220 Employee Costs - Training & Development - Airport Administration \$45, 1210226 Materials and Contracts - Airport House 10 : Maintenance - IAP Administration \$5, 1210228 Materials and Contracts - Airport House 2 : Maintenance - IAP Administration \$3, 1210229 Materials and Contracts - Airport House 3 : Maintenance - IAP Administration \$3, 1210229 Materials and Contracts - Airport House 4 : Maintenance - IAP Administration \$3, 1210230 Materials and Contracts - Airport House 4 : Maintenance - IAP Administration \$3, 1210232 Materials and Contracts - Security Screening Contract Fees - Airport Administration \$310, 1210234 Materials and Contracts - Security Screening Contract Fees - Airport Administration \$10, 1210234 Materials and Contracts - CCTV Maintenance - Airport Administration \$200, 1210235 Materials and Contracts - CCTV Maintenance - Airport Administration \$30, 1210237 Utilities - Water Corporation Charges - Airport Administration \$30, 1210241 Materials and Contracts - Grading of Drains - Airport Administration \$50, 1210239 Materials and Contracts - Grading of Drains - Airport Administration \$50, 1210259 Materials and Contracts - Valuation, Survey & Legal Expenses - Airport Administration \$50, 1210259 Materials and Contracts - Valuation, Survey & Legal Expenses - Airport Administration \$50, 1210261 Materials and Contracts - Paid Parking Expenses - Airport Administration \$50,	• • •	
1210212 Employee Costs - Superannuation Co Contribution - Airport Administration\$26,1210213 Employee Costs - Protective Clothing & Equipment - Airport Administration\$15,1210214 Employee Costs - Travel & Accommodation - Airport Administration\$40,1210215 Employee Costs - Fringe Benefits Tax - Airport Administration\$15,1210216 Employee Costs - Workers Compensation Insurance - Airport Administration\$27,1210220 Employee Costs - Workers Compensation Insurance - Airport Administration\$45,1210220 Employee Costs - Training & Development - Airport Administration\$45,1210226 Materials and Contracts - Airport House 10: Maintenance - IAP Administration\$5,1210228 Materials and Contracts - Airport House 2: Maintenance - IAP Administration\$3,1210229 Materials and Contracts - Airport House 3: Maintenance - IAP Administration\$3,1210230 Materials and Contracts - Airport House 4: Maintenance - IAP Administration\$3,1210231 Insurance - Property Insurance - Airport Administration\$3,1210232 Materials and Contracts - Security Screening Contract Fees - Airport Administration\$1,516,1210234 Materials and Contracts - CCTV Maintenance (buildings covered under lease arrangements) - Airport Administration\$10,1210235 Materials and Contracts - Cotty Maintenance - Airport Administration\$50,1210241 Materials and Contracts - Office Expenses - Airport Administration\$6,1210243 Utilities - Water Corporation Charges - Airport Administration\$15,1210252 Materials and Contracts - Valuation, Survey & Legal Expenses - Airport Administration\$50,1210259 Materials and	• •	
1210213 Employee Costs - Protective Clothing & Equipment - Airport Administration \$15, 1210214 Employee Costs - Travel & Accommodation - Airport Administration \$40, 1210215 Employee Costs - Fringe Benefits Tax - Airport Administration \$15, 1210216 Employee Costs - Workers Compensation Insurance - Airport Administration \$27, 1210220 Employee Costs - Workers Compensation Insurance - Airport Administration \$45, 1210226 Materials and Contracts - Airport House 10 : Maintenance - IAP Administration \$5, 1210228 Materials and Contracts - Airport House 2 : Maintenance - IAP Administration \$5, 1210229 Materials and Contracts - Airport House 2 : Maintenance - IAP Administration \$5, 1210229 Materials and Contracts - Airport House 3 : Maintenance - IAP Administration \$3, 1210230 Materials and Contracts - Airport House 3 : Maintenance - IAP Administration \$3, 1210231 Insurance - Property Insurance - Airport Administration \$3, 1210231 Insurance - Property Insurance - Airport Administration \$3, 1210232 Materials and Contracts - Security Screening Contract Fees - Airport Administration \$1, 1210234 Materials and Contracts - Security Screening Contract Fees - Airport Administration \$1, 1210235 Materials and Contracts - CCTV Maintenance (buildings covered under lease arrangements) - Airport Administration \$200, 1210236 Utilities - Electricity Charges - Airport Administration \$50, 1210237 Utilities - Water Corporation Charges - Airport Administration \$50, 1210234 Utilities - Telephone - Airport Administration \$5, 1210235 Materials and Contracts - Grading of Drains - Airport Administration \$15, 1210252 Materials and Contracts - Grading of Drains - Airport Administration \$15, 1210253 Materials and Contracts - Valuation, Survey & Legal Expenses - Airport Administration \$50, 1210259 Materials and Contracts - Valuation, Survey & Legal Expenses - Airport Administration \$50, 1210259 Materials and Contracts - Valuation, Survey & Legal Expenses - Airport Administration \$50, 1210265 Materials and Contracts - Paid Parking Expenses - Airport A	. ,	
1210214 Employee Costs - Travel & Accommodation - Airport Administration \$40, 1210215 Employee Costs - Fringe Benefits Tax - Airport Administration \$15, 1210216 Employee Costs - Workers Compensation Insurance - Airport Administration \$27, 1210220 Employee Costs - Training & Development - Airport Administration \$45, 1210226 Materials and Contracts - Airport House 10: Maintenance - IAP Administration \$5, 1210228 Materials and Contracts - Airport House 2: Maintenance - IAP Administration \$3, 1210229 Materials and Contracts - Airport House 3: Maintenance - IAP Administration \$3, 1210230 Materials and Contracts - Airport House 4: Maintenance - IAP Administration \$3, 1210231 Insurance - Property Insurance - Airport Administration \$3, 1210231 Materials and Contracts - Airport Administration \$3, 1210232 Materials and Contracts - Security Screening Contract Fees - Airport Administration \$1, 1210234 Materials and Contracts - Security Screening Contract Fees - Airport Administration \$1, 1210235 Materials and Contracts - Building Maintenance (buildings covered under lease arrangements) - Airport Administration \$10, 1210235 Materials and Contracts - CCTV Maintenance - Airport Administration \$200, 1210236 Utilities - Electricity Charges - Airport Administration \$50, 1210237 Utilities - Water Corporation Charges - Airport Administration \$6, 1210241 Materials and Contracts - Office Expenses - Airport Administration \$15, 1210252 Materials and Contracts - Grading of Drains - Airport Administration \$150, 1210252 Materials and Contracts - Valuation, Survey & Legal Expenses - Airport Administration \$20, 1210254 Materials and Contracts - Valuation, Survey & Legal Expenses - Airport Administration \$20, 1210264 Materials and Contracts - Valuation, Survey & Legal Expenses - Airport Administration \$20, 1210265 Materials and Contracts - Paid Parking Expenses - Airport Administration \$20, 1210265 Materials and Contracts - Paid Parking Expenses - Airport Administration \$20, 1210265 Materials and Contracts - Paid Parking Expenses - Airport	• • • • • • • • • • • • • • • • • • • •	
1210215 Employee Costs - Fringe Benefits Tax - Airport Administration \$15, 1210216 Employee Costs - Workers Compensation Insurance - Airport Administration \$27, 1210220 Employee Costs - Training & Development - Airport Administration \$45, 1210226 Materials and Contracts - Airport House 10 : Maintenance - IAP Administration \$5, 1210228 Materials and Contracts - Airport House 2 : Maintenance - IAP Administration \$3, 1210229 Materials and Contracts - Airport House 3 : Maintenance - IAP Administration \$3, 1210229 Materials and Contracts - Airport House 3 : Maintenance - IAP Administration \$3, 1210230 Materials and Contracts - Airport House 4 : Maintenance - IAP Administration \$3, 1210231 Insurance - Property Insurance - Airport Administration \$31, 1210232 Materials and Contracts - Security Screening Contract Fees - Airport Administration \$1, 1210234 Materials and Contracts - Building Maintenance (buildings covered under lease arrangements) - Airport Administration \$200, 1210235 Materials and Contracts - CCTV Maintenance (buildings covered under lease arrangements) - Airport Administration \$200, 1210235 Utilities - Electricity Charges - Airport Administration \$50, 1210237 Utilities - Building Maintenance - Airport Administration \$50, 1210234 Utilities - Telephone - Airport Administration \$6, 1210243 Utilities - Telephone - Airport Administration \$150, 1210235 Materials and Contracts - Grading of Drains - Airport Administration \$150, 1210252 Materials and Contracts - Land Development Costs - Airport Administration \$50, 1210259 Materials and Contracts - Valuation, Survey & Legal Expenses - Airport Administration \$50, 1210262 Materials and Contracts - Paid Parking Expenses - Airport Administration \$700, 1210262 Materials and Contracts - Paid Parking Expenses - Airport Administration \$65, 1210265 Other Expenditure - Asic Card Expense - Airport Administration \$65, 1210265 Other Expenditure - Asic Card Expense - Airport Administration \$22, 1210265 Other Expenditure - Asic Card Expense - Airport Administration	· · · · · · · · · · · · · · · · · · ·	
1210216 Employee Costs - Workers Compensation Insurance - Airport Administration \$27, 1210220 Employee Costs - Training & Development - Airport Administration \$45, 1210226 Materials and Contracts - Airport House 10 : Maintenance - IAP Administration \$5, 1210228 Materials and Contracts - Airport House 2 : Maintenance - IAP Administration \$3, 1210229 Materials and Contracts - Airport House 3 : Maintenance - IAP Administration \$3, 1210230 Materials and Contracts - Airport House 3 : Maintenance - IAP Administration \$3, 1210231 Insurance - Property Insurance - Airport Administration \$313, 1210231 Insurance - Property Insurance - Airport Administration \$313, 1210232 Materials and Contracts - Security Screening Contract Fees - Airport Administration \$1,516, 1210234 Materials and Contracts - Building Maintenance (buildings covered under lease arrangements) - Airport Administration \$10, 1210235 Materials and Contracts - CCTV Maintenance - Airport Administration \$200, 1210236 Utilities - Electricity Charges - Airport Administration \$500, 1210237 Utilities - Water Corporation Charges - Airport Administration \$30, 1210241 Materials and Contracts - Office Expenses - Airport Administration \$5, 1210243 Utilities - Telephone - Airport Administration \$15, 1210252 Materials and Contracts - Grading of Drains - Airport Administration \$150, 1210252 Materials and Contracts - Valuation, Survey & Legal Expenses - Airport Administration \$50, 1210259 Materials and Contracts - Valuation, Survey & Legal Expenses - Airport Administration \$700, 1210262 Materials and Contracts - Paid Parking Expenses - Airport Administration \$700, 1210262 Materials and Contracts - Paid Parking Expenses - Airport Administration \$65, 1210265 Other Expenditure - Asic Card Expense - Airport Administration \$25, 1210265 Other Expenditure - Asic Card Expense - Airport Administration \$25, 1210265 Other Expenditure - Asic Card Expense - Airport Administration \$25, 1210265 Other Expenditure - Asic Card Expense - Airport Administration \$25, 1210265 Other Expenditure -	···	
1210220 Employee Costs - Training & Development - Airport Administration \$45, 1210226 Materials and Contracts - Airport House 10 : Maintenance - IAP Administration \$5, 1210228 Materials and Contracts - Airport House 2 : Maintenance - IAP Administration \$3, 1210229 Materials and Contracts - Airport House 3 : Maintenance - IAP Administration \$3, 1210230 Materials and Contracts - Airport House 4 : Maintenance - IAP Administration \$3, 1210231 Insurance - Property Insurance - Airport House 4 : Maintenance - IAP Administration \$31, 1210232 Materials and Contracts - Security Screening Contract Fees - Airport Administration \$10, 1210234 Materials and Contracts - Security Screening Contract Fees - Airport Administration \$10, 1210235 Materials and Contracts - Building Maintenance (buildings covered under lease arrangements) - Airport Administration \$10, 1210235 Materials and Contracts - CCTV Maintenance - Airport Administration \$200, 1210236 Utilities - Electricity Charges - Airport Administration \$500, 1210237 Utilities - Water Corporation Charges - Airport Administration \$6, 1210241 Materials and Contracts - Office Expenses - Airport Administration \$6, 1210243 Utilities - Telephone - Airport Administration \$150, 1210252 Materials and Contracts - Grading of Drains - Airport Administration \$150, 1210259 Materials and Contracts - Valuation, Survey & Legal Expenses - Airport Administration \$50, 1210259 Materials and Contracts - Valuation, Survey & Legal Expenses - Airport Administration \$700, 1210262 Materials and Contracts - Paid Parking Expenses - Airport Administration \$65, 1210265 Other Expenditure - Asic Card Expense - Airport Administration \$65, 1210265 Other Expenditure - Asic Card Expense - Airport Administration \$20, 1210265 Other Expenditure - Asic Card Expense - Airport Administration \$20, 1210265 Other Expenditure - Asic Card Expense - Airport Administration \$20, 1210265 Other Expenditure - Asic Card Expense - Airport Administration \$20, 1210265 Other Expenditure - Asic Card Expense - Airport Administration \$20	· · · · · · · · · · · · · · · · · · ·	
1210226 Materials and Contracts - Airport House 10 : Maintenance - IAP Administration \$5, 1210228 Materials and Contracts - Airport House 2 : Maintenance - IAP Administration \$3, 1210229 Materials and Contracts - Airport House 3 : Maintenance - IAP Administration \$3, 1210230 Materials and Contracts - Airport House 4 : Maintenance - IAP Administration \$3, 1210231 Insurance - Property Insurance - Airport Administration \$313, 1210232 Materials and Contracts - Security Screening Contract Fees - Airport Administration \$10, 1210234 Materials and Contracts - Building Maintenance (buildings covered under lease arrangements) - Airport Administration \$10, 1210235 Materials and Contracts - Building Maintenance (buildings covered under lease arrangements) - Airport Administration \$200, 1210236 Utilities - Electricity Charges - Airport Administration \$500, 1210237 Utilities - Water Corporation Charges - Airport Administration \$30, 1210241 Materials and Contracts - Office Expenses - Airport Administration \$6, 1210243 Utilities - Telephone - Airport Administration \$15, 1210243 Utilities - Telephone - Airport Administration \$15, 1210252 Materials and Contracts - Office Expenses - Airport Administration \$15, 1210259 Materials and Contracts - Land Development Costs - Airport Administration \$50, 1210259 Materials and Contracts - Valuation, Survey & Legal Expenses - Airport Administration \$29, 1210259 Materials and Contracts - Airport Governance Review - Airport Administration \$700, 1210262 Materials and Contracts - Paid Parking Expenses - Airport Administration \$65, 1210265 Other Expenditure - Asic Card Expense - Airport Administration \$25, 1210265 Other Expenditure - Asic Card Expense - Airport Administration \$25, 1210265 Other Expenditure - Asic Card Expense - Airport Administration \$25, 1210265 Other Expenditure - Asic Card Expense - Airport Administration \$25, 1210265 Other Expenditure - Asic Card Expense - Airport Administration \$25, 1210265 Other Expenditure - Asic Card Expense - Airport Administration \$25, 1210265 Other Ex		
1210228 Materials and Contracts - Airport House 2 : Maintenance - IAP Administration \$3, 1210229 Materials and Contracts - Airport House 3 : Maintenance - IAP Administration \$3, 1210230 Materials and Contracts - Airport House 4 : Maintenance - IAP Administration \$3, 1210231 Insurance - Property Insurance - Airport Administration \$313, 1210232 Materials and Contracts - Security Screening Contract Fees - Airport Administration \$1,516, 1210234 Materials and Contracts - Security Screening Contract Fees - Airport Administration \$10, 1210235 Materials and Contracts - CCTV Maintenance (buildings covered under lease arrangements) - Airport Administration \$200, 1210236 Utilities - Electricity Charges - Airport Administration \$500, 1210237 Utilities - Water Corporation Charges - Airport Administration \$500, 1210237 Utilities - Telephone - Airport Administration \$6, 1210241 Materials and Contracts - Office Expenses - Airport Administration \$6, 1210242 Utilities - Telephone - Airport Administration \$15, 1210252 Materials and Contracts - Grading of Drains - Airport Administration \$150, 1210253 Materials and Contracts - Land Development Costs - Airport Administration \$50, 1210259 Materials and Contracts - Valuation, Survey & Legal Expenses - Airport Administration \$20, 1210259 Materials and Contracts - Valuation, Survey & Legal Expenses - Airport Administration \$700, 1210260 Materials and Contracts - Paid Parking Expenses - Airport Administration \$65, 1210265 Other Expenditure - Asic Card Expense - Airport Administration \$25, 1210265 Other Expenditure - Asic Card Expense - Airport Administration \$25, 1210265 Other Expenditure - Asic Card Expense - Airport Administration \$25, 1210265 Other Expenditure - Asic Card Expense - Airport Administration \$25, 1210265 Other Expenditure - Asic Card Expense - Airport Administration \$25, 1210265 Other Expenditure - Asic Card Expense - Airport Administration \$25, 1210265 Other Expenditure - Asic Card Expense - Airport Administration \$25, 1210265 Other Expenditure - Asic Card Expense - Airp		
1210229 Materials and Contracts - Airport House 3 : Maintenance - IAP Administration \$3, 1210230 Materials and Contracts - Airport House 4 : Maintenance - IAP Administration \$3, 1210231 Insurance - Property Insurance - Airport Administration \$313, 1210232 Materials and Contracts - Security Screening Contract Fees - Airport Administration \$1,516, 1210234 Materials and Contracts - Building Maintenance (buildings covered under lease arrangements) - Airport Administration \$10, 1210235 Materials and Contracts - CCTV Maintenance - Airport Administration \$200, 1210236 Utilities - Electricity Charges - Airport Administration \$500, 1210237 Utilities - Water Corporation Charges - Airport Administration \$30, 1210241 Materials and Contracts - Office Expenses - Airport Administration \$6, 1210243 Utilities - Telephone - Airport Administration \$15, 1210252 Materials and Contracts - Grading of Drains - Airport Administration \$150, 1210253 Materials and Contracts - Unitarity & Legal Expenses - Airport Administration \$50, 1210259 Materials and Contracts - Valuation, Survey & Legal Expenses - Airport Administration \$20, 1210259 Materials and Contracts - Valuation, Survey & Legal Expenses - Airport Administration \$700, 1210262 Materials and Contracts - Paid Parking Expenses - Airport Administration \$65, 1210265 Other Expenditure - Asic Card Expense - Airport Administration \$22, 1210265 Other Expenditure - Asic Card Expense - Airport Administration \$22, 1210265 Other Expenditure - Asic Card Expense - Airport Administration \$22, 1210265 Other Expenditure - Asic Card Expense - Airport Administration \$22, 1210265 Other Expenditure - Asic Card Expense - Airport Administration \$22, 1210265 Other Expenditure - Asic Card Expense - Airport Administration \$22, 1210265 Other Expenditure - Asic Card Expense - Airport Administration \$22, 1210265 Other Expenditure - Asic Card Expense - Airport Administration \$22, 1210265 Other Expenditure - Asic Card Expense - Airport Administration \$22, 1210265 Other Expenditure - Asic Card Expense - Airport A		
1210230 Materials and Contracts - Airport House 4: Maintenance - IAP Administration \$313, 1210231 Insurance - Property Insurance - Airport Administration \$313, 1210232 Materials and Contracts - Security Screening Contract Fees - Airport Administration \$1,516, 1210234 Materials and Contracts - Building Maintenance (buildings covered under lease arrangements) - Airport Administration \$10, 1210235 Materials and Contracts - CCTV Maintenance - Airport Administration \$200, 1210236 Utilities - Electricity Charges - Airport Administration \$500, 1210237 Utilities - Water Corporation Charges - Airport Administration \$30, 1210241 Materials and Contracts - Office Expenses - Airport Administration \$40, 1210243 Utilities - Telephone - Airport Administration \$40, 1210243 Utilities - Telephone - Airport Administration \$40, 1210252 Materials and Contracts - Grading of Drains - Airport Administration \$40, 1210253 Materials and Contracts - Land Development Costs - Airport Administration \$50, 1210259 Materials and Contracts - Valuation, Survey & Legal Expenses - Airport Administration \$20, 1210250 Materials and Contracts - Airport Governance Review - Airport Administration \$700, 1210262 Materials and Contracts - Paid Parking Expenses - Airport Administration \$65, 1210265 Other Expenditure - Asic Card Expense - Airport Administration \$22,		
1210231 Insurance - Property Insurance - Airport Administration \$313, 1210232 Materials and Contracts - Security Screening Contract Fees - Airport Administration \$1,516, 1210234 Materials and Contracts - Building Maintenance (buildings covered under lease arrangements) - Airport Administration \$10, 1210235 Materials and Contracts - CCTV Maintenance - Airport Administration \$200, 1210236 Utilities - Electricity Charges - Airport Administration \$500, 1210237 Utilities - Water Corporation Charges - Airport Administration \$30, 1210241 Materials and Contracts - Office Expenses - Airport Administration \$40, 1210243 Utilities - Telephone - Airport Administration \$40, 1210252 Materials and Contracts - Grading of Drains - Airport Administration \$150, 1210253 Materials and Contracts - Grading of Drains - Airport Administration \$50, 1210259 Materials and Contracts - Valuation, Survey & Legal Expenses - Airport Administration \$29, 1210261 Materials and Contracts - Airport Governance Review - Airport Administration \$700, 1210262 Materials and Contracts - Paid Parking Expenses - Airport Administration \$65, 1210265 Other Expenditure - Asic Card Expense - Airport Administration \$22, 1210265 Other Expenditure - Asic Card Expense - Airport Administration \$22, 1210265 Other Expenditure - Asic Card Expense - Airport Administration \$20, 1210265 Other Expenditure - Asic Card Expense - Airport Administration \$20, 1210265 Other Expenditure - Asic Card Expense - Airport Administration \$22, 1210265 Other Expenditure - Asic Card Expense - Airport Administration \$22, 1210265 Other Expenditure - Asic Card Expense - Airport Administration \$22, 1210265 Other Expenditure - Asic Card Expense - Airport Administration \$22, 1210265 Other Expenditure - Asic Card Expense - Airport Administration \$22, 1210265 Other Expenditure - Asic Card Expense - Airport Administration \$22, 1210265 Other Expenditure - Asic Card Expense - Airport Administration \$22, 1210265 Other Expenditure - Asic Card Expense - Airport Administration \$220, 1210265 Other Expenditu	·	
1210232 Materials and Contracts - Security Screening Contract Fees - Airport Administration\$1,516,1210234 Materials and Contracts - Building Maintenance (buildings covered under lease arrangements) - Airport Administration\$10,1210235 Materials and Contracts - CCTV Maintenance - Airport Administration\$200,1210236 Utilities - Electricity Charges - Airport Administration\$500,1210237 Utilities - Water Corporation Charges - Airport Administration\$30,1210241 Materials and Contracts - Office Expenses - Airport Administration\$6,1210243 Utilities - Telephone - Airport Administration\$15,1210252 Materials and Contracts - Grading of Drains - Airport Administration\$150,1210253 Materials and Contracts - Land Development Costs - Airport Administration\$50,1210259 Materials and Contracts - Valuation, Survey & Legal Expenses - Airport Administration\$29,1210261 Materials and Contracts - Airport Governance Review - Airport Administration\$700,1210262 Materials and Contracts - Paid Parking Expenses - Airport Administration\$65,1210265 Other Expenditure - Asic Card Expense - Airport Administration\$22,		
1210234 Materials and Contracts - Building Maintenance (buildings covered under lease arrangements) - Airport Administration \$10, 1210235 Materials and Contracts - CCTV Maintenance - Airport Administration \$200, 1210236 Utilities - Electricity Charges - Airport Administration \$500, 1210237 Utilities - Water Corporation Charges - Airport Administration \$30, 1210241 Materials and Contracts - Office Expenses - Airport Administration \$1, 1210243 Utilities - Telephone - Airport Administration \$15, 1210252 Materials and Contracts - Grading of Drains - Airport Administration \$150, 1210253 Materials and Contracts - Land Development Costs - Airport Administration \$50, 1210259 Materials and Contracts - Valuation, Survey & Legal Expenses - Airport Administration \$29, 1210261 Materials and Contracts - Airport Governance Review - Airport Administration \$700, 1210262 Materials and Contracts - Paid Parking Expenses - Airport Administration \$65, 1210265 Other Expenditure - Asic Card Expense - Airport Administration \$22,		
1210235 Materials and Contracts - CCTV Maintenance - Airport Administration\$200,1210236 Utilities - Electricity Charges - Airport Administration\$500,1210237 Utilities - Water Corporation Charges - Airport Administration\$30,1210241 Materials and Contracts - Office Expenses - Airport Administration\$6,1210243 Utilities - Telephone - Airport Administration\$15,1210252 Materials and Contracts - Grading of Drains - Airport Administration\$150,1210253 Materials and Contracts - Land Development Costs - Airport Administration\$50,1210259 Materials and Contracts - Valuation, Survey & Legal Expenses - Airport Administration\$29,1210261 Materials and Contracts - Airport Governance Review - Airport Administration\$700,1210262 Materials and Contracts - Paid Parking Expenses - Airport Administration\$65,1210265 Other Expenditure - Asic Card Expense - Airport Administration\$22,		
1210236 Utilities - Electricity Charges - Airport Administration \$500, 1210237 Utilities - Water Corporation Charges - Airport Administration \$30, 1210241 Materials and Contracts - Office Expenses - Airport Administration \$6, 1210243 Utilities - Telephone - Airport Administration \$15, 1210252 Materials and Contracts - Grading of Drains - Airport Administration \$150, 1210253 Materials and Contracts - Land Development Costs - Airport Administration \$50, 1210259 Materials and Contracts - Valuation, Survey & Legal Expenses - Airport Administration \$29, 1210261 Materials and Contracts - Airport Governance Review - Airport Administration \$700, 1210262 Materials and Contracts - Paid Parking Expenses - Airport Administration \$65, 1210265 Other Expenditure - Asic Card Expense - Airport Administration \$22,		
1210237 Utilities - Water Corporation Charges - Airport Administration \$30, 1210241 Materials and Contracts - Office Expenses - Airport Administration \$6, 1210243 Utilities - Telephone - Airport Administration \$15, 1210252 Materials and Contracts - Grading of Drains - Airport Administration \$150, 1210253 Materials and Contracts - Land Development Costs - Airport Administration \$50, 1210259 Materials and Contracts - Valuation, Survey & Legal Expenses - Airport Administration \$29, 1210261 Materials and Contracts - Airport Governance Review - Airport Administration \$700, 1210262 Materials and Contracts - Paid Parking Expenses - Airport Administration \$65, 1210265 Other Expenditure - Asic Card Expense - Airport Administration \$22,	· · · · · · · · · · · · · · · · · · ·	
1210241 Materials and Contracts - Office Expenses - Airport Administration\$6,1210243 Utilities - Telephone - Airport Administration\$15,1210252 Materials and Contracts - Grading of Drains - Airport Administration\$150,1210253 Materials and Contracts - Land Development Costs - Airport Administration\$50,1210259 Materials and Contracts - Valuation, Survey & Legal Expenses - Airport Administration\$29,1210261 Materials and Contracts - Airport Governance Review - Airport Administration\$700,1210262 Materials and Contracts - Paid Parking Expenses - Airport Administration\$65,1210265 Other Expenditure - Asic Card Expense - Airport Administration\$2,		
1210243 Utilities - Telephone - Airport Administration\$15,1210252 Materials and Contracts - Grading of Drains - Airport Administration\$150,1210253 Materials and Contracts - Land Development Costs - Airport Administration\$50,1210259 Materials and Contracts - Valuation, Survey & Legal Expenses - Airport Administration\$29,1210261 Materials and Contracts - Airport Governance Review - Airport Administration\$700,1210262 Materials and Contracts - Paid Parking Expenses - Airport Administration\$65,1210265 Other Expenditure - Asic Card Expense - Airport Administration\$2,		
1210252 Materials and Contracts - Grading of Drains - Airport Administration\$150,1210253 Materials and Contracts - Land Development Costs - Airport Administration\$50,1210259 Materials and Contracts - Valuation, Survey & Legal Expenses - Airport Administration\$29,1210261 Materials and Contracts - Airport Governance Review - Airport Administration\$700,1210262 Materials and Contracts - Paid Parking Expenses - Airport Administration\$65,1210265 Other Expenditure - Asic Card Expense - Airport Administration\$2,		
1210253 Materials and Contracts - Land Development Costs - Airport Administration\$50,1210259 Materials and Contracts - Valuation, Survey & Legal Expenses - Airport Administration\$29,1210261 Materials and Contracts - Airport Governance Review - Airport Administration\$700,1210262 Materials and Contracts - Paid Parking Expenses - Airport Administration\$65,1210265 Other Expenditure - Asic Card Expense - Airport Administration\$2,		
1210259 Materials and Contracts - Valuation, Survey & Legal Expenses - Airport Administration\$29,1210261 Materials and Contracts - Airport Governance Review - Airport Administration\$700,1210262 Materials and Contracts - Paid Parking Expenses - Airport Administration\$65,1210265 Other Expenditure - Asic Card Expense - Airport Administration\$2,	- · · · · · · · · · · · · · · · · · · ·	
1210261 Materials and Contracts - Airport Governance Review - Airport Administration\$700,1210262 Materials and Contracts - Paid Parking Expenses - Airport Administration\$65,1210265 Other Expenditure - Asic Card Expense - Airport Administration\$2,		
1210262 Materials and Contracts - Paid Parking Expenses - Airport Administration\$65,1210265 Other Expenditure - Asic Card Expense - Airport Administration\$2,	· · · · · · · · · · · · · · · · · · ·	
1210265 Other Expenditure - Asic Card Expense - Airport Administration \$2,		
	<u>- · · · · · · · · · · · · · · · · · · ·</u>	
	1210265 Other Expenditure - Asic Card Expense - Airport Administration  1210272 Materials and Contracts - Aviation Compliance - Airport Administration	\$2,0 \$500,0

1210273 Materials and Contracts - Recovery of Plant Operating Costs - Airport Administration  1210277 Insurance - Public Liability Insurance - Airport Administration	\$48 \$19
1210281 Other Expenditure - Airport Owners Assoc Fees - Airport Administration	\$1.
1210201 Other Expenditure - Airport Owners Assocrees - Airport Administration  1210297 Interest Expense - Loan Interest Payments : Airport Housing (131) - Airport Administration	\$70 \$70
1210297 Interest Expense - Loan Interest Payments . Airport Housing (131) - Airport Administration	\$1,69
Operating Income	\$19,20
1210323 Fees & Charges: Discretionary - Passenger Security Screening Charges - Airport Administration	\$1,64
1210324 Fees & Charges: Discretionary - Landing Charges - Airport Administration	\$4,230
1210325 Fees & Charges: Discretionary - Passenger Service Charges - Airport Administration	\$9,400
1210326 Other Revenue - Lease Income - Airport Administration	\$47
1210329 Other Revenue - Hire Car Licence Fees - Airport Administration	\$220
1210329 Other Revenue - Time Car Electrice Fees - Airport Administration	\$1,08
1210330 Other Revenue - Reimbursement : Water Corp Charges - Airport Administration	\$1,08
1210333 Gther Nevertice - Neimbursement : Water Corp Changes - Airport Administration  1210334 Fees & Charges: Discretionary - Short Term Paid Parking Fees - Airport Administration	\$100
1210335 Fees & Charges: Discretionary - Long Term Paid Parking Fees - Airport Administration	\$500
1210338 Fees & Charges: Discretionary - Business Pass Card Paid Parking - Airport Administration	\$1
1210339 Other Revenue - Reimbursement : Airport Electricity Charges - Airport Administration	\$150
1210350 Other Revenue - Terminal Advertising (Contract) - Airport Administration	\$38
1210352 Other Revenue - Fuel Reimbursement - Airport Administration	\$10
1210392 Other Nevertide - Fider Nermoursement - Airport Administration  1210390 Internal Transfer - From Municipal Fund : Kingsford Business Park - Airport Administration	\$4,71
1210494 Internal Transfer - Tranfer To Municipal Funds: Payment For Airport Investment - Airport Administration	\$3,383
sirport Cafe & Bar	\$19
Operating Income	\$19
1213353 Other Revenue - Lease Income - Airport Cafe & Bar	\$19
Airport Maintenance	\$3,21
Operating Expenditure	\$3,21
1211249 Materials and Contracts - Equipment Maintenance - Airport Maintenance	\$25
1211249 Materials and Contracts - Equipment Maintenance - Airport Maintenance	\$15
1211250 Materials and Contracts - Building Ferninal - Airport Maintenance  1211251 Materials and Contracts - Airconditioning Terminal - Airport Maintenance	\$13
1211252 Materials and Contracts - Plumbing - Airport Maintenance	\$12
1211254 Materials and Contracts - Flumbing - Airport Maintenance  1211254 Materials and Contracts - Electrical Repairs Terminal - Airport Maintenance	\$5
1211258 Materials and Contracts - Street Lighting (Reactive Repair) - Airport Maintenance	\$3 \$8
1211259 Materials and Contracts - Street Lighting (Reactive Repair) - Airport Maintenance	\$3
1211262 Materials and Contracts - Cleaning - Airport Maintenance	\$26
1211263 Materials and Contracts - Ground Maintenance - Airport Maintenance	\$20
1211263 Materials and Contracts - Ground Maintenance - Airport Maintenance  1211264 Materials and Contracts - Depot Supplies - Airport Maintenance	\$5
· ·· ·	
1211265 Materials and Contracts - Pavement Repairs - Airport Maintenance	\$9
1211267 Materials and Contracts - Markers & Markings - Airport Maintenance	\$2 \$2
1211273 Materials and Contracts - Road Maintenance - Airport Maintenance	
1211275 Materials and Contracts - Electrical Repairs Airside - Airport Maintenance	\$7
1211276 Materials and Contracts - Plant Hire - Airport Maintenance	\$1
1211282 Other Expenditure - Public Relations Promotion - Airport Maintenance	\$5
1211286 Materials and Contracts - Airside Maintenance - Airport Maintenance	\$10
1211287 Materials and Contracts - Landside Maintenance - Airport Maintenance	\$5 \$1.76
1211290 Depreciation on Assets - Airport Maintenance	\$1,76
irport Plant	\$13
Operating Expenditure  1313252 Materials and Contracts - Recovery of Plant Operating Costs: Heavy - Airport Plant	\$13
1212252 Materials and Contracts - Recovery of Plant Operating Costs: Heavy - Airport Plant	\$7
1212276 Materials and Contracts - Fuel : Diesel & Unleaded - Airport Plant	\$5
1212279 Materials and Contracts - Small Equipment Maintenance - Airport Plant	\$
ngineering Management	\$30
Operating Expenditure	\$30
1202201 Employee Costs - Salaries - Engineering Management	\$55
1202211 Employee Costs - Superannuation - Engineering Management	\$5
1202215 Employee Costs - Fringe Benefits Tax - Engineering Management	\$1
1202216 Employee Costs - Workers Compensation Insurance - Engineering Management	\$1
1202231 Insurance - Property Insurance - Engineering Management	\$2
1202274 Materials and Contracts - Recovery of Plant Operating Costs - Engineering Management	\$50
1202298 Materials and Contracts - Project Management Costs Distributed - Engineering Management	\$44
1202299 Other Expenditure - Admin Costs Distributed - Engineering Management	\$3
nfrastructure Construction	\$3,510

1201400 Capital Expenditure - Work in Progress - Kingsford Smith Business Park : Landscaping - Infrastructure Construction	\$480,000
1201400 Capital Expenditure - Work in Frogress - Kingsion a Smith Business - Landscaping - Immastructure Construction  1201401 Capital Expenditure - Infrastructure - South Hedland CBD Road Modifications - Infrastructure Construction	\$500,000
1201405 Capital Expenditure - Infrastructure - Asset Management Init: Cycleway Port to South - Infrastructure Construction	\$300,000
1201406 Capital Expenditure - Work in Progress - Captains Way : Murdoch Drive : Blackspot Program - Infrastructure Construction	\$445,650
1201428 Capital Expenditure - Infrastructure - Linemarking - Infrastructure Construction	\$50,000
1201430 Capital Expenditure - Work in Progress - Pinga Street Upgrade - Infrastructure Construction	\$2,571,016
1201431 Capital Expenditure - Work in Progress - Wedgefield Road & Drainage Strategy - Infrastructure Construction	\$175,000
1201444 Capital Expenditure - Work in Progress - Shoata Road MRWA - Infrastructure Construction	\$75,000
1201445 Capital Expenditure - Work in Progress - Pippingarra Road : Rrg - Infrastructure Construction	\$190,000
1201457 Capital Expenditure - Infrastructure - Yandeyarra Road - Infrastructure Construction	\$175,000
1201473 Capital Expenditure - Work in Progress - Drainage Construction - Infrastructure Construction	\$500,000
1201475 Capital Expenditure - Infrastructure - Port Hedland Footpath Construction - Infrastructure Construction	\$300,000
1201478 Capital Expenditure - Infrastructure - Reseals - Infrastructure Construction	\$500,000
1201480 Capital Expenditure - Infrastructure - Kerbing Construction - Infrastructure Construction	\$100,000
1201481 Capital Expenditure - Infrastructure - Walkway Lighting - Infrastructure Construction	\$32,745
Capital Income	\$2,677,513
1201386 Non Operating Grants Subsidies & Contributions - Contributions - Infrastructure Construction	\$500,000
1201393 Non Operating Grants Subsidies & Contributions - RRG. MRWA. Road Grant - Infrastructure Construction	\$1,198,737
1201396 Non Operating Grants Subsidies & Contributions - Roads To Recovery - Infrastructure Construction	\$978,776
Operating Income	\$200,000
1201390 FEDERAL ABORIGINAL ROAD GRANT	\$66,000
1201395 Operating Grants Subsidies & Contributions - MRWA: Direct Grant - Infrastructure Construction	\$134,000
Infrastructure Maintenance	\$4,729,185
Operating Expenditure	\$4,965,010
1204234 Materials and Contracts - Depot Building Maintenance - Infrastructure Maintenance	\$30,540
1204236 Utilities - Water Corporation & Electricity Charges (Depot) - Infrastructure Maintenance	\$81,576
1204250 Materials and Contracts - Engineering Standards & Operations - Infrastructure Maintenance	\$15,000
1204278 Materials and Contracts - Back Flow Devices - Infrastructure Maintenance	\$41,000
1204279 Materials and Contracts - Verge Street Trees - Infrastructure Maintenance	\$11,550
1204283 Materials and Contracts - Depot Operating Expenses - Infrastructure Maintenance	\$180,530
1204290 Depreciation on Assets - Infrastructure Maintenance  1204295 Materials and Contracts - CEO Maintenance Response - Infrastructure Maintenance	\$4,000,000 \$30,220
1204299 Other Expenditure - Admin Costs Distributed - Infrastructure Maintenance	\$574,594
Operating Income	\$235,825
1204333 Fees & Charges: Discretionary - Service Charges - Infrastructure Maintenance	\$235,825
1204392 Operating Grants Subsidies & Contributions - Main Roads : Street Lighting - Infrastructure Maintenance	\$20,700
Infrastructure Maintenance Engineering	\$2,924,259
Operating Expenditure	\$2,938,259
1203281 Materials and Contracts - Drainage Maintenance - Infrastructure Maintenance Engineering	\$421,440
1204281 Materials and Contracts - Roadwork Signs - Infrastructure Maintenance Engineering	\$12,300
1204282 Materials and Contracts - Street Signage & Street Furniture - Infrastructure Maintenance Engineering	\$332,490
1206260 Materials and Contracts - Unsealed Road Maintenance - Infrastructure Maintenance Engineering	\$244,260
1206276 Materials and Contracts - Crossover Subsidy - Infrastructure Maintenance Engineering	\$4,660
1206277 Materials and Contracts - Road Shoulder Maintenance - Infrastructure Maintenance Engineering	\$212,320
1206278 Materials and Contracts - Roadworks General Maintenance - Infrastructure Maintenance Engineering	\$418,790
1206279 Materials and Contracts - Kerb Maintenance - Infrastructure Maintenance Engineering	\$92,630
1206280 Materials and Contracts - Footpath Maintenance - Infrastructure Maintenance Engineering	\$166,480
1206283 Utilities - Streetlights - Infrastructure Maintenance Engineering	\$696,325
1206299 Other Expenditure - Admin Costs Distributed - Infrastructure Maintenance Engineering	\$336,564
Operating Income	\$14,000
1206388 Operating Grants Subsidies & Contributions - RAV Contributions - Infrastructure Maintenance Engineering	\$14,000
Plant Purchases	\$959,600
Capital Expenditure	\$1,009,300
1208440 Capital Expenditure - Plant And Equipment - Heavy Vehicles & Plant - Plant Purchases	\$909,000
1208443 Capital Expenditure - Plant And Equipment - Light Plant - Plant Purchases	\$62,000
1208444 Capital Expenditure - Plant And Equipment - Parks & Gardens Plant - Plant Purchases	\$38,300
Capital Income	\$116,100
1208396 Capital Income - Proceed from Sale of Assets: Plant - Plant Purchases	\$116,100
Operating Expenditure	\$66,400
1208291 Loss on Asset Disposal - Plant - Plant Purchases	\$66,400
Protection Of Environment	\$61,000
Operating Expenditure	\$61,000

1203282 Materials and Contracts - Floodwater Lift Pump: Maintenance - Protection Of Environment	\$61
Road Verge Maintenance	\$391
Capital Expenditure	\$50
1207400 Capital Expenditure - Infrastructure - Concrete Infills - Road Verge Maintenance	\$50
Operating Expenditure	\$341
1207280 Materials and Contracts - Medians Maintenance - Road Verge Maintenance	\$36
1207282 Materials and Contracts - Slashing - Road Verge Maintenance	\$125
1207285 Materials and Contracts - Watering - Road Verge Maintenance	\$139
1207299 Other Expenditure - Admin Costs Distributed - Road Verge Maintenance	\$39
Economic Services Building Control	\$90
Operating Expenditure	\$484
1302201 Employee Costs - Salaries - Building Control	\$36
1302211 Employee Costs - Superannuation - Building Control	\$3
1302213 Employee Costs - Protective Clothing & Equipment - Building Control	\$
1302215 Employee Costs - Fringe Benefits Tax - Building Control	\$
1302216 Employee Costs - Workers Compensation Insurance - Building Control	\$
1302241 Materials and Contracts - Office Expenses - Building Control	\$
1302256 Materials and Contracts - Publications - Building Control	\$
1302261 Materials and Contracts - Engineering & Legal Advice Expenses - Building Control	\$
1302299 Other Expenditure - Admin Costs Distributed - Building Control	\$5
Operating Income	\$57
1302327 Fees & Charges: Regulatory - Swimming Pool Inspection Levy - Building Control	\$8
1302334 Fees & Charges: Discretionary - Permits : Uncertified - Building Control	\$14
1302335 Fees & Charges: Discretionary - Permits : Greetified - Building Control	\$21
1302336 Fees & Charges: Discretionary - TOPH: Certification Services - Building Control	\$3
1302337 Fees & Charges: Discretionary - Copies of Plans - Building Control	\$10
1302343 Fees & Charges: Regulatory - BCITF Levy Commission - Building Control	\$10
Economic Development	\$2,81
Capital Expenditure	\$2,03
1304409 Capital Expenditure - Work in Progress - Land Development : Pretty Pool - Economic Development	\$2,03
1304411 Capital Expenditure - Infrastructure - Spoilbank Construction - Economic Development	\$2,00
Capital Income	\$4,80
1304395 Capital Income - Proceed from Sale of Asset: Kingsford Business Park - Economic Development	\$4,80
Operating Expenditure	\$1,33
1304201 Employee Costs - Salaries - Economic Development	\$26
1304211 Employee Costs - Superannuation - Economic Development	\$3
1304215 Employee Costs - Fringe Benefits Tax - Economic Development	\$
1304216 Employee Costs - Workers Compensation Insurance - Economic Development	\$
1304241 Other Expenditure - Perth Office Expenses - Economic Development	\$1
1304244 Materials and Contracts - Kingsford Smith Business Park : Marketing & Promotion - Economic Development	\$3
1304245 Materials and Contracts - Kingsford Smith Business Park : Property Settlement Costs - Economic Development	\$6
1304250 Materials and Contracts - Land Development Costs - Economic Development	\$13
1304257 Materials and Contracts - Valuation & Survey Expenses - Economic Development	\$13
1304260 Materials and Contracts - Conomic Development Projects - Economic Development	\$7
1304270 Materials and Contracts - Recovery of Plant Operating Costs - Economic Development	\$1
1304299 Other Expenditure - Admin Costs Distributed - Economic Development	\$69
	\$4,25
Operating Income	
1304258 Internal Transfer - Transfer To Airport: Proceeds From Kingsford Business Park - Economic Development	\$4,71 \$46
1304350 Operating Grants Subsidies & Contributions - Community Contributions: Mia Mia - Economic Development	
Other Economic Services	\$5,84
Operating Income	\$5,84
1303324 Other Revenue - Cattle Yard Lease - Other Economic Services	\$ 70
1303353 Other Revenue - Precint 3 Lease Payments - Other Economic Services	\$3,79
1303357 Other Revenue - Lease Income - Other Economic Services	\$2,04
Fourism & Area Promotion	\$71
Capital Expenditure	\$9
1301401 Capital Expenditure - Work in Progress - Wedgefield Entry Statement - Tourism & Area Promotion	\$5
1301402 Capital Expenditure - Work in Progress - CBD Street Banners - Tourism & Area Promotion	\$3
1301410 Capital Expenditure - Buildings - PHVC Upgrade - Tourism & Area Promotion	\$1
Operating Expenditure  1301231 Insurance - Property Insurance - Tourism & Area Promotion	\$62
	\$

1301234 Materials and Contracts - Building Maintenance: Visitor Centre - Tourism & Area Promotion	\$5
1301237 Materials and Contracts - Retail Attraction Program - Tourism & Area Promotion	\$100
1301263 Materials and Contracts - Visitor Centre Subsidy - Tourism & Area Promotion	\$365
1301266 Materials and Contracts - Economic Summit - Tourism & Area Promotion	\$30
1301267 Materials and contracts - Cruise Ship Visits - Tourism & Area Promotion	\$15
1301290 Depreciation on Assets - Tourism & Area Promotion	\$30
1301299 Other Expenditure - Admin Costs Distributed - Tourism & Area Promotion	\$72
Other Property & Services	
Building Maintenance	\$413
Operating Expenditure	\$413
1408201 Employee Costs - Salaries - Building Maintenance	\$288
1408211 Employee Costs - Superannuation - Building Maintenance	\$30
1408212 Employee Costs - Superannuation Co Contribution - Building Maintenance	\$4
1408215 Employee Costs - Fringe Benefits Tax - Building Maintenance	\$3
1408216 Employee Costs - Workers Compensation Insurance - Building Maintenance	\$6
1408270 Materials and Contracts - Recovery of Plant Operating Costs - Building Maintenance	\$33
1408299 Other Expenditure - Admin Costs Distributed - Building Maintenance	\$47
Plant Operating Costs	\$1,143
Operating Expenditure	\$1,248
1403201 Employee Costs - Salaries - Plant Operating Costs	\$600
1403211 Employee Costs - Superannuation - Plant Operating Costs	\$5
1403275 Materials and Contracts - Parts and Repairs - Plant Operating Costs	\$774
1403277 Materials and Contracts - Workshop Oil Grease & Gas - Plant Operating Costs	\$70
1403278 Materials and Contracts - Tyres & Batteries - Plant Operating Costs	\$83
1403279 Insurance - Vehicle Insurance - Plant Operating Costs	\$13
1403280 Materials and Contracts - Vehicle Licences - Plant Operating Costs	\$30
1403281 Materials and Contracts - 2 Way Radio System Maintenance - Plant Operating Costs	\$4
1403282 Materials and Contracts - Workshop Operating Costs - Plant Operating Costs	\$103
1403283 Other Expenditure - Replacement Tools & Minor Equipment - Plant Operating Costs	\$5
1403285 Materials and Contracts - Fuel : Diesel & Unleaded - Plant Operating Costs	\$48
1403290 Depreciation on Assets - Plant Operating Costs	\$1,24
1403555 Materials and Contracts - Less Allocation To Works & Services - Plant Operating Costs	\$2,43
Operating Income	\$10
1403350 Other Revenue - Diesel Fuel Rebate Scheme - Plant Operating Costs	\$7.
1403351 Other Revenue - Private Vehicle Use Contributions - Plant Operating Costs	\$3
Private Works	\$5
Operating Expenditure	\$24
1401265 Materials and Contracts - Private Works : Various - Private Works	\$15
1401275 Materials and Contracts - Stand Pipe : Watercorp Charges - Private Works	\$9.
Operating Income	\$19
1401324 Other Revenue - Reimbursement: Private Works Various - Private Works	\$14
1401375 Other Revenue - Reimbursement: Stand Pipe Watercorp Charges - Private Works	\$5
Public Works Overhead - Parks & Gardens	\$5
	\$5
Operating Expenditure  1404213 Employee Costs - Protective Clothing & Equipment - Public Works Overhead: Parks & Gardens	\$50
	\$13
Public Works Overhead Engineering  Operating Expenditure	\$13
1402201 Employee Costs - Salaries - Public Works Overhead Engineering	
	\$73
1402202 Employee Costs - Long Service Leave - Public Works Overhead Engineering	\$2
1402206 Employee Costs - Depot Staff Meetings - Public Works Overhead Engineering	\$56
1402207 Employee Costs - Annual Leave - Public Works Overhead Engineering	\$42
1402208 Employee Costs - Sick Pay - Public Works Overhead Engineering	\$16
1402209 Employee Costs - Public Holidays - Public Works Overhead Engineering	\$28
1402211 Employee Costs - Superannuation - Public Works Overhead Engineering	\$36
1402212 Employee Costs - Superannuation Co Contribution - Public Works Overhead Engineering	\$6.
1402215 Employee Costs - Fringe Benefits Tax - Public Works Overhead Engineering	\$6
1402216 Employee Costs - Workers Compensation Insurance - Public Works Overhead Engineering	\$10
1402217 Materials and Contracts - Sundry Plant Purchases - Public Works Overhead Engineering	\$!
1402220 Employee Costs - Training & Development - Public Works Overhead Engineering	\$25
1402227 Employee Costs - OHS Management - Public Works Overhead Engineering	\$20
1402232 Materials and Contracts - Office Lease & Cleaning - Public Works Overhead Engineering	\$56
1402250 Materials and Contracts - Implementation of Stock Control Systems - Public Works Overhead Engineering	\$50

1402270 Materials and Contracts - Recovery of Plant Operating Costs - Public Works Overhead Engineering	\$127,000
1402290 Depreciation on Assets - Public Works Overhead Engineering	\$135,000
1402299 Other Expenditure - Admin Costs Distributed - Public Works Overhead Engineering	\$358,147
1402551 Materials and Contracts - Less Allocation To Works & Services - Public Works Overhead Engineering	\$2,916,132
Salaries & Wages	\$40,265
Operating Expenditure	\$128,682
1406000 Employee Costs - Salaries & Wages - Salaries & Wages	\$20,000,000
1406001 Employee Costs - Less Salaries & Wages Allocation - Salaries & Wages	\$20,000,000
1406002 Employee Costs - Workers Compensation Insurance - Salaries & Wages	\$51,250
1406012 Employee Costs - Paid Parental Leave - Salaries & Wages	\$77,432
1406013 Employee Costs - Superannuation - Salaries & Wages	\$5,304,375
1406014 Employee Costs - Superannuation Co Contribution - Salaries & Wages	\$5,304,375
Operating Income	\$88,416
1406004 Other Revenue - Workers Compensation Insurance Reimbursement - Salaries & Wages	\$40,000
1406006 Other Revenue - Payroll Clearing Account - Salaries & Wages	\$2,050
1406009 Other Revenue - Reimbursement : Paid Parental Leave - Salaries & Wages	\$46,366
Jnclassified	\$379,663
Operating Expenditure	\$479,663
1407267 Other Expenditure - LGIS Member Initiatives - Unclassified	\$150,000
1407279 Insurance - Public Liability & Other Insurance - Unclassified	\$219,463
1407282 Materials and Contracts - Vandalism Damage Unclaimable - Unclassified	\$10,200
1407287 Materials and Contracts - Insurance Expenditure Claimable - Unclassified	\$100,000
Operating Income	\$100,000
1407333 Other Revenue - Reimbursement: Insurance Claims - Unclassified	\$100,000
Total	\$15,483,626

# 2015/16 Budget

## **Capital Expenditure Schedules**

- Capital Expenditure
- Road Program
- Plant Replacement

#### **Capital Expenditure Program**

Description	Asset Class	Total Budget 15/16	UNFINISHED WORKS & COMMITTED WORKS RESERVE	TRANSFER TO ASSET MANAGEMENT RESERVE	TRANSFER TO STRATEGIC RESERVE	WASTE RESERVE	MUNICIPAL FUINDED
MUNICIPAL FUNDED PROJECTS							
Capital Expenditure - Furniture & Equipment - ICT Hardware - Information Communication Technology	Furniture & Equipment	\$158,000.00					\$158,000.00
Capital Expenditure - Furniture & Equipment - ICT Implementation Plan 2012-2017 - Information Communication Technology	Furniture & Equipment	\$198,000.00					\$198,000.00
Capital Expenditure - Buildings - Staff Housing (Various) Refurbishments - Staff Housing	Buildings	\$567,200.00					\$317,200.00
Capital Expenditure - Work in Progress - Staff Housing Construction : Catamore Court - Staff Housing	Work In Progress	\$522,000.00					
Capital Expenditure - Work in Progress - Cemetery Improvements - Cemeteries	Work In Progress	\$0.00	35,000.00		55,000.00		
Capital Expenditure - Work In Progress - South Hedland Cemetery Upgrade (Friends of the Cemetery) - Cemeteries	Work in Progress						
Capital Expenditure - Buildings - Building Refurbishment - Port Hedland Civic Centre	Buildings	\$4,800,000.00					
Capital Expenditure - Work in Progress - Facility Upgrade - J D Hardie Centre	Work In Progress	\$150,159.00	\$150,159.00				
Capital Expenditure - Work in Progress - Gratwick Aquatic Centre Upgrades - Gratwick Olympic Pool	Work In Progress	\$30,000.00					
Capital Expenditure - Work in Progress - SHAC Upgrade - South Hedland Aquatic Centre	Work In Progress	\$0.00	\$457,739.00				
Capital Expenditure - Work in Progress - SHAC Plant & Equipment Upgrades - South Hedland Aquatic Centre	Work In Progress	\$30,000.00					
Capital Expenditure - Infrastructure - Faye Gladstone Netball Courts - South Hedland Sportsgrounds : Recreation	Infrastructure	\$0.00	\$20,077.00				
Capital Expenditure - Work in Progress - South Hedland Town Centre Stage 2A Landscaping - South Hedland Sportgrounds Recreation	Work In Progress	\$1,216,260.00					
Capital Expenditure - Infrastructure - Scoreboard Replacement - Port & South Sportsgrounds : Parks & Gardens	Infrastructure	\$220,000.00					\$50,000.00
Capital Expenditure - Work in Progress - Static Fitness Equipment Installation Port Hedland - Port & South Sportsgrounds : Parks & Gardens	Work In Progress	\$30,000.00					\$30,000.00
Capital Expenditure - Infrastructure - Playground Equipment - Port & South Sportsgrounds : Parks & Gardens	Infrastructure	\$206,000.00	\$102,000.00				\$104,000.00
Capital Expenditure - Work in Progress - South Hedland Integrated Community Facility (RFR Funded) - Libraries	Work In Progress	\$283,937.76					

Description	Asset Class	Total Budget 15/16	UNFINISHED WORKS & COMMITTED WORKS RESERVE	TRANSFER TO ASSET MANAGEMENT RESERVE	TRANSFER TO STRATEGIC RESERVE	WASTE RESERVE	MUNICIPAL FUINDED
Capital Expenditure - Buildings - Wanangkura Upgrades - Wanangkura Stadium	Buildings	\$0.00	\$168,000.00				
Copyrian Experience Summings Without Opproved Without Stational	Sunangs	<del>-</del>					
Capital Expenditure - Work in Progress - Scotty's Cafe Construction - Marquee Park	Work In Progress	\$1,200,000.00					
Capital Expenditure - Work in Progress - Marquee Park Upgrades - Marquee Park	Work In Progress	\$0.00		\$50,000.00			
Capital Expenditure - Work in Progress - Kingsford Smith Business Park : Landscaping - Infrastructure Construction	Work In Progress	\$480,000.00					
Capital Expenditure - Infrastructure - Goode Street Erosion - Engineering Management	Infrastructure	\$0.00			\$500,000.00		
Capital Expenditure - Infrastructure - Depot Infrastructure - Engineering Management	Infrastructure	\$0.00			\$40,000.00		
Capital Expenditure - Work in Progress - Depot Verge Improvements - Infrastructure Maintenance	Work In Progress						
Capital Expenditure - Work in Progress - Caravan Route Signage / Port Hedland Boundary Signs - Infrastructure Maintenance	Work In Progress	\$0.00	\$60,000.00				
Capital Expenditure - Infrastructure - Concrete Infills - Road Verge Maintenance	Infrastructure	\$50,000.00					\$50,000.00
Capital Expenditure - Plant And Equipment - Heavy Vehicles & Plant - Plant Purchases	Plant & Equipment	\$909,000.00					\$909,000.00
Capital Expenditure - Plant And Equipment - Light Plant - Plant Purchases	Plant & Equipment	\$62,000.00					\$62,000.00
Capital Expenditure - Plant And Equipment - Parks & Gardens Plant - Plant Purchases	Plant & Equipment	\$38,300.00					\$38,300.00
Capital Expenditure - Work in Progress - Wedgefield Entry Statement - Tourism & Area Promotion	Work In Progress	\$50,000.00					\$50,000.00
Capital Expenditure - Work in Progress - CBD Street Banners - Tourism & Area Promotion	Work In Progress	\$32,000.00					\$32,000.00
Capital Expenditure - Buildings - PHVC Upgrade - Tourism & Area Promotion	Buildings	\$10,250.00					\$10,250.00
Capital Expenditure - Work in Progress - Land Development : Butler Way - Economic Development	Work In Progress	\$0.00	\$110,000.00				
Capital Expenditure - Work in Progress - Land Development : Pretty Pool - Economic Development	Work in Progress	\$35,000.00	\$35,000.00				
Capital Expenditure - Work in Progress - Land Development : Pretty Pool - Economic Development  Capital Expenditure - Furniture & Equipment - GIS Implementation - Information Communication  Technology	Furniture & Equipment	\$35,000.00					\$200,000.00
Capital Expenditure - Furniture & Equipment - Computer Software: Records Management - Information Communication Technology	Furniture & Equipment	\$200,000.00					\$250,000.00

Description	Asset Class	Total Budget 15/16	UNFINISHED WORKS & COMMITTED WORKS RESERVE	TRANSFER TO ASSET MANAGEMENT RESERVE	TRANSFER TO STRATEGIC RESERVE	WASTE RESERVE	MUNICIPAL FUINDED
Capital Expenditure - Infrastructure - Spoilbank Construction - Economic Development	Infrastructure	\$2,000,000.00 \$13,728,106.76	\$1,137,975.00	\$50,000.00	\$595,000.00	\$0.00	\$2,458,750.00
ROAD PROGRAM							
Capital Expenditure - Work in Progress - Captains Way : Murdoch Drive : Blackspot Program - Infrastructure Construction	Work In Progress	\$445,650.00	\$29,298.00				\$0.00
Capital Expenditure - Infrastructure - Linemarking - Infrastructure Construction	Infrastructure	\$50,000.00					\$50,000.00
Capital Expenditure - Work in Progress - Pinga Street Upgrade - Infrastructure Construction	Work In Progress	\$2,571,016.00	\$303,369.00				\$291,850.00
Capital Expenditure - Work in Progress - Wedgefield Road & Drainage Strategy - Infrastructure Construction	Work In Progress	\$175,000.00	\$75,000.00				\$100,000.00
Capital Expenditure - Work in Progress - Shoata Road MRWA - Infrastructure Construction	Work In Progress	\$75,000.00					\$75,000.00
Capital Expenditure - Work in Progress - Pippingarra Road : Rrg - Infrastructure Construction	Work in Progress	\$190,000.00					\$130,000.00
Capital Expenditure - Infrastructure - Yandeyarra Road - Infrastructure Construction	Infrastructure	\$175,000.00					\$15,000.00
Capital Expenditure - Work in Progress - Drainage Construction - Infrastructure Construction	Work in Progress	\$500,000.00	\$133,644.00				\$366,356.00
Capital Expenditure - Infrastructure - Port Hedland Footpath Construction - Infrastructure Construction	Infrastructure	\$300,000.00					\$300,000.00
Capital Expenditure - Infrastructure - Reseals - Infrastructure Construction	Infrastructure	\$500,000.00					\$500,000.00
Capital Expenditure - Infrastructure - Kerbing Construction - Infrastructure Construction	Infrastructure	\$100,000.00					\$68,580.00
Capital Expenditure - Infrastructure - Walkway Lighting - Infrastructure Construction	Infrastructure	\$32,745.00					
Capital Expenditure - Infrastructure - South Hedland CBD Road Modifications - Infrastructure Construction	Infrastructure	\$500,000.00					
Capital Expenditure - Infrastructure - Cycleway Port to South - Infrastructure Construction	Infrastructure	\$300,000.00 <b>\$5,914,411.00</b>	\$541,311.00	\$0.00	\$0.00	\$0.00	\$1,896,786.00
WASTE RESERVE FUNDED PROJECTS							
Capital Expenditure - Infrastructure - Site Infrastructure - Landfill Business Unit	Infrastructure	\$0.00				\$2,000,000.00	

Description	Asset Class	Total Budget 15/16	UNFINISHED WORKS & COMMITTED WORKS RESERVE	TRANSFER TO ASSET MANAGEMENT RESERVE	TRANSFER TO STRATEGIC RESERVE	WASTE RESERVE	MUNICIPAL FUINDED
Capital Expenditure - Plant And Equipment - Heavy Plant Purchases - Landfill Business Unit	Plant & Equipment	\$300,000.00					
Capital Expenditure - Work in Progress - Waste Water Reuse System - Waste Management & Recycling	Work in Progress	\$650,000.00					
AIRPORT RESERVE FUNDED PROJECTS		\$950,000.00	\$0.00	\$0.00	\$0.00	\$2,000,000.00	\$0.00
Capital Expenditure - Work in Progress - Solar Farm - Airport Administration	Work In Progress	\$4,725,675.00					
Capital Expenditure - Work in Progress - Carpark : Ground Transport Reconfiguration - Airport Administration	Work In Progress	\$800,000.00					
Capital Expenditure - Buildings: Airport - Terminal Precinct - Airport Administration	Buildings	\$790,000.00					
Capital Expenditure - Work in Progress - Solar Farm Due Diligence & Feasibility - Airport Administration	Work In Progress	\$75,000.00					
Capital Expenditure - Furniture & Equipment - IT Network Upgrade - Airport Administration	Furniture & Equipment	\$20,000.00					
Capital Expenditure - Work in Progress - Water & Sewer Services - Airport Administration	Work In Progress	\$2,375,000.00					
Capital Expenditure - Buildings: Airport - Staff Housing Refurbishment - Airport Administration	Buildings	\$15,900.00					
Capital Expenditure - Buildings: Airport - Building Upgrades - Airport Administration	Buildings	\$750,000.00					
Capital Expenditure - Infrastructure: Airport - Taxiway Overlay - Airport Administration	Infrastructure	\$4,750,000.00					
Capital Expenditure - Infrastructure: Airport - Main Apron Strengthening - Airport Administration	Infrastructure	\$755,000.00					
Capital Expenditure - Infrastructure: Airport - Perimeter Fence Upgrade and Crash Gates - Airport Administration	Infrastructure	\$1,250,000.00					
Capital Expenditure - Infrastructure: Airport - Runway Resheet : Northern Apron Extension - Airport Administration	Infrastructure	\$400,000.00					
Capital Expenditure - Infrastructure: Airport - Apron Lighting Upgrades - Airport Administration	Infrastructure	\$1,050,000.00					
Capital Expenditure - Infrastructure: Airport - Storm Water Drainage - Airport Administration	Infrastructure	\$100,000.00					
Capital Expenditure - Work in Progress - Security Upgrades CTO - Airport Administration	Work In Progress	\$400,000.00					
		\$18,256,575.00 \$38,849,092.76	\$0.00 \$1,679,286.00		\$0.00 \$595,000.00	\$0.00 \$2,000,000.00	\$0.00 \$4,355,536.00

							2015/16	Road Program	m					
	Proposed 2015/16 New	Proposed 2015/16 TOTAL	Roads to Recovery	Regional Road Group 15/16 Program	Regional Road Group 14/15 Carryover Requested from Main Roads for Pinga Street	Main Roads WA Direct Grant	Federal Aboriginal Road Grant / Financial Assistance Grant	Unspent Regional Road Group	Unspent CLGF	Unspent & Carry Forward Muni	Unspent & Carry Forward Asset Management Reserve	Municipal	Asset Management Reserve	Other
Internal Funding Sources														
Unspent Grants 2013/14	-													
Asset Management Reserve	(150,000.00)	(166,352.00)									(16,352.00)		(150,000.00)	
Wallwork Road Bridge - Unspent Loan Monies		(303,369.00)								(303,369.00)				
Municipal Funded Projects	(1,896,786.00)	(2,134,728.00)								(237,942.00)		(1,896,786.00)	)	
State Funding Sources	-	-										(-//		
Regional Road Group	(1,211,937.00)	(1,373,021.00)		(693,250.00)	(518,687.00)			(161,084.00)						
Black Spot	-	-		(000)200.007	(020)001100)			(202)00 1102)			_			
Main Road WA - Direct Grant	(134,000.00)	(134,000.00)				(134,000.00	1)				_			
Landcorp	(500,000.00)	(500,000.00)				(154,000.00	4				_			(500,000.00
TrailsWest	(150,000.00)	(150,000.00)									_			(150,000.00)
Country Local Government Fund	(130,000.00)	(64,165.00)							(64,165.00)		_			(150,000.00
		(04,103.00)							(04,103.00)		_			
Federal Funding Sources Financial Assistance Grants	(50,000.00)	(50,000.00)					(50,000.00)				_			
		(1,038,776.00)					(50,000.00)				_			
Roads to Recovery	(1,038,776.00)	(1,038,776.00)	(1,038,776.00)	)										
Heavy Vehicle Safety & Productivity Program		(= === ===			(			(*** *** ***	(00.000.00)		*********			/
TOTAL Funding	(5,131,499.00)	(5,914,411.00)	(1,038,776.00	(693,250.00)	(518,687.00)	(134,000.00	(50,000.00)	(161,084.00)	(64,165.00)	(541,311.00)	(16,352.00)	(1,896,786.00)	(150,000.00)	(650,000.00)
Road Projects Regional Road Group and Roads to Recovery Joint Funded Projects Pinga Street Wedgefield	2,106,563.00	2,571,016.00	639,184.00	603,250.00	518.687.00	53,592.00	) -	161,084.00		303,369.00		291,850.00	-	
Yandeyarra Road	175,000.00	175,000.00			310,007.00		50,000.00	101,004.00		303,303.00		15,000.00		
-	173,000.00	173,000.00	80,000.00	30,000.00			30,000.00				_	13,000.00	-	
Roads to Recovery Sole Funded Projects Captains Way/Murdoch	400,000.00	445,650.00	319,592.00	-		80,408.00	) -			29,298.00	16,352.00		_	_
	500,000.00	500,000.00		-		80,408.00	-			29,296.00	10,552.00	500,000.00		
Reseals	500,000.00	300,000.00		-			-				_	500,000.00		-
Regional Road Group Sole Funded Projects	75 000 00	75 000 00		_								75 000 00		
Shoata Road South Hedland	75,000.00	75,000.00				-					_	75,000.00		-
Pippingara Road Other Funded Road Projects	190,000.00	190,000.00	-	60,000.00		-	-	-				130,000.00	-	-
Wedgefield Road & Drainage Strategy	100,000.00	175,000.00		_			-			75,000.00	_	100,000.00		
South Hedland CBD	500,000.00	500,000.00		-		-	-			, 5,000.00		-	-	500,000.00
Other Projects	-	-												300,000.00
Linemarking	50,000.00	50,000.00										50,000.00		-
Drainage Construction	366,356.00	500,000.00								133,644.00		366,356.00		
Footpath Construction	300,000.00	300,000.00		-		-						300,000.00		-
Kerbing Construction	68,580.00	100,000.00							31,420.00			68,580.00		
Walkway Lighting	-	32,745.00							32,745.00			22,230.00		
Drainage Minor Works	_		-			-			02,7 10100			-		-
Port Hedland Light Industrial Area Drainage														
Dual Cycle Way (Port to South Link)	300,000.00	300,000.00											150,000.00	150,000.00
TOTAL Expenditure	5,131,499.00	5,914,411.00	1,038,776.00	693,250.00	518,687.00	134,000.00	50,000.00	161,084.00	64,165.00	541,311.00	16,352.00	1,896,786.00		650,000.00

Number of Item to Acquisition Cost Sale Proceeds Requirement Traded Disposal Disposa	-51,400	207,702	1,133,200	1/0/100	1,505,500	CIAE		
Compactor   Comp	21 400	202 500	1 133 300	176 100	1 300 300			
	2,000	13,000	47,000	15,000	62,000			
Compactor   Comp	-3,000	8,000	34,000	5,000	39,000	P12083210	VEL0/8/PH11639 VEL017/PH11184	Toyota Hilux
Description of Item to	1000	1000	4200	10000	22,000			Light Plant
Compactor   Comp		.,,,,,,			00)000			
Compactor   Comp	0	4 500	29,000	4 500	33 500	++0,000	*E1000/1 FE0,000,	0000
Table	-500 500	4,500 0	3 000	4,000 500	30,000	P12080110 P11070307	VEH082/P12080110	Community BBQ Trailer  Box Trailer with Cage
Description of Iron to   Asset Number of Iron to   Asset Number of Iron to   Acquisition Cost   Sale Proceeds   Requirement   Viritor Down   Value   Profit/Loss on of Acquisition   Asset Number of Iron to   Acquisition Cost   Sale Proceeds   Requirement   Traded   Disposal of Asset Value   Disposal of								Community and Recreation
International	-72,000	94,000	148,000	22,000	170,000			
Internet Schedule	-17,000	22,000	30,000	5,000	35,000	P12081313	VEH109/P12081313	Ride-on Mower
Int   Description of Item to   Asset Number of Item to   Acquisition   Cast   Sale Proceeds   Requirement   Profit/Loss of Item to   Acquisition   Description   Description of Item to   Description   Descr	-17,000	22,000	30,000	5,000	35,000	P12081213	VEH108/P12081213	Ride-on Mower
Interpretation	-17,000	22,000	30,000	5,000	35,000	P12081113	VEH107/P12081113	Ride-on Mower
Internet	2,000	0	18,000	2,000	20,000	P12080913	VEH106/P12080913	Ride-on Mower
Compaction of Item to   Description of Item	-23,000	28,000	40,000	5,000	45,000	P12080813	VEH105/P12080813	Ride-on Mower
Control Acquisition   Description of Item to								Parks and Reserves
Description of Item to   Description of   Description of Item to   Description of Item to   Description of   Description of Item to   Description of   Des	-23,000	28.000	30.000	5,000	35,000		-	
Description of Item to   Description of Item	-23,000	28,000	30,000	5,000	35,000	P12080713	VEH104/P12080713	Ride-on Mower
Description of Item to   Description Cost   Sale Proceeds   Requirement   Traded   Description Cost   Descri	20,000	43,000	000,500	00,000	0,0,000			landscape and Irrigation
Description of Item to   Description of Item	36 600	43 000	900,00	69 600	670 500		***************************************	
Description of Item to on of Acquisition   Description   Descr	0	0	45,000	0000	45 000	Asset disposed lan 2015	VEH115/P12081913	Bohcat Track Loader
Description of Item to   Description   Description of Item to   Description   Descriptio	-4 500	7 000	27 SOO	2 500	30,000	P12081308	VEH086/P12081308	Sam Speed Alert Sign Board
Description of Item to   Description Cost   Sale Proceeds   Requirement   Traded   Disposal of Asset to be   Disposal of Asset to be   Description Cost   Sale Proceeds   Requirement   Traded   Disposal of Asset   Description Cost	000	0 (	2 800	200	9000	Asset written off prior year	VEH085	Sign Frame Trailer
Description of Item to   Description Cast   Sale Proceeds   Requirement   Traded   Disposal of Asset to be   Profit/Loss or on of Acquisition Cast   Sale Proceeds   Requirement   Traded   Disposal of Asset to be   Disposal of Asset to be   Profit/Loss or on of Acquisition Cast   Sale Proceeds   Requirement   Traded   Disposal of Asset to be   Profit/Loss or on of Acquisition Cast   Sale Proceeds   Requirement   Traded   Disposal of Asset to be   Profit/Loss or on of Acquisition Cast   Sale Proceeds   Requirement   Traded   Disposal of Asset to be   Profit/Loss or on of Acquisition Cast   Sale Proceeds   Requirement   Traded   Disposal of Asset to be   Profit/Loss or on of Acquisition Cast   Sale Proceeds   Requirement   Traded   Disposal of Asset to be   Profit/Loss or on of Acquisition Cast   Sale Proceeds   Requirement   Traded   Disposal of Asset   Disposal of Ass	1,000	0 (	24,000	1 000	25,000	Asset written off prior year	VEH080	Small Plant Trailer
Description of Item to   Description of Item	200	0 0	9.800	200	10.000	Asset written off prior year	VEH078	Water Pump Trailer
Net Funding   Description of item to   Description Cost   Sale Proceeds   Requirement   Traded   Disposal of Asset to be   Profit/Loss or	200	0 (	1,800	200	2,000	Asset written off prior year	VEH074	Box Trailer
Description of Item to   Description   Description of Item to   Description of Item to   Description   Description of Item to   Description Cost   Sale Proceeds   Requirement   Traded   Disposal of Asset to be   Profit/Loss or	300	0 (	3 700	300	4 000	Asset written off prior year	VFH073	Sign Trailer
Part	200	0	3 300	200	3 500	P325	VEH072	Box Trailer
Part	000 6	16 000	220,000	25,000	245,000	P120816-07	VEH033/P12081607	Backhoe Loader (2006)
Part	20,000	20,000	260,000	40,000	300 000	D12081208	VEH017/012081208	Engineering Services  Patching Truck (2008)
Description of Item to   Description Cost   Sale Proceeds   Description Cost   Sale Proceeds   Description Cost   Description Cost   Sale Proceeds   Description Cost   Description Cost   Sale Proceeds   Description Cost   Description Co	35,000	25,000	240,000	60,000	300,000			
Description of Item to   Description Cost   Sale Proceeds   Description Cost   Description Cost   Description Cost   Sale Proceeds   Description Cost   Description Cost   Description Cost   Sale Proceeds   Description Cost   Desc	35,000	25,000	240,000	60,000	300,000	P10040108	VEH040/P10040108	Excavator Tractor (2008)
Written Down Value								Waste Management
Written Down Value	0	0	0	0	0			
Written Down Value	0	0	0	0	0			<u>Z.</u>
Written Down Value								Airport Plant and Equipment
Written Down Value	0	0	38,300	0	38,300			000000000000000000000000000000000000000
rement Schedule    Written Down Value   Written Down Value	0 0	0 0	1 200	0 0	1 200			Crommelins Compactor
rement Schedule  Written Down Value  Written Down Value  Written Down Value  Written Down Value  Of Asset to be Profit/Loss or Acquisition Cost Sale Proceeds Requirement Traded Disposal of Ass  Traded Disposal of Asset Number of Item to Acquisition Cost Sale Proceeds Requirement Traded Disposal of Asset Number of Item to Net Funding Of Asset to be Profit/Loss or N	0 0	0 0	,000	o c	000,			Hot/Cold Pressure Cleaner
rement Schedule  Written Down Value  Written Down Value  Profit/Loss on of Acquisition  Description of Item to be traded be traded Acquisition Cost Sale Proceeds Requirement Traded Disposal of Asset to be profit/Loss on of Acquisition  1 5,500 0 5,500 0  12,000 0 12,000 0  13,000 0 12,000 0	0 0	0 0	2,000	0 0	2,000			Hot/Cold Prossure Cleaner
rement Schedule  Written Down Value  Written Down Value  Profit/Loss on of Acquisition  Description of Item to Asset Number of Item to Acquisition Cost Sale Proceeds Requirement Traded Disposal of Asset to be profit/Loss on 5,500 0 5,500 0	<b>.</b>	<b>-</b>	3 600	0 0	3 600			Mower's a
rement Schedule  Written Down Value  Written Down Value  Written Down Value  Profit/Loss or  Net Funding of Asset to be Profit/Loss or  Nof Acquisition be traded be traded Acquisition Cost Sale Proceeds Requirement Traded Disposal of Asset  Note That I was a second of the contract of t	<b>.</b>	<b>-</b>	12,000	0 0	13 000			Whipper x 10
ement Schedule  Written Down Value  Description of Item to Asset Number of item to  Net Funding of Asset to be of Acquisition Cost Sale Proceeds Requirement Traded			E E000		E 500			Sundry Flant
Written Down Value  Description of Item to Asset Number of item to Net Funding of Asset to be be traded be traded Acquisition Cost Sale Proceeds Requirement Traded								Cincles Diset
Written Down Value	Profit/Loss on Disposal of Asset	of Asset to be Traded	Net Funding Requirement	Sale Proceeds	Acquisition Cost	Asset Number of item to be traded	Description of Item to be traded	Description of Acquisition
Plant Replacement Schedule		Written Down Value						
								Plant Replacement Schedule

# 2015/16 Budget

**Schedule of Fees and Charges** 

FEES AND CHARGES	Discretionary	Regulatory	GST Exempt	Pricing Principle		2014/15 Bu	ıdget		2015/16 Bu	ldget
				·	14/15 Fee	GST	Total fee	15/16 Fee	GST	Total fee
ADMINISTRATION						<u> </u>				
Rating Charges										
Rating Information Statement – per assessment		✓	✓	Private Benefit	27.20	-	27.20	27.20	-	27.20
Rates Reprint		1	1	Private Benefit	27.20	-	27.20	27.20	-	27.20
Settlement Enquiry – Rate Search		✓	✓	Private Benefit	27.20	-	27.20	27.20	-	27.20
Settlement Enquiry – Property and Rate Search (inclusive of physical inspection)		✓	1	Private Benefit	101.50	-	101.50	101.50	-	101.50
Settlement Enquiry – Property Compliance Report		✓	1	Private Benefit	79.05	-	79.05	79.05	-	79.10
Complete Owners Listing		✓	1	Private Benefit	338.55	-	338.55	338.55	-	338.60
Other Information Listings		1	1	Private Benefit	112.80	-	112.80	112.80	-	112.80
Extract Rate Book		1	1	Private Benefit	27.20	-	27.20	27.20	-	27.20
Electoral Rolls		1	1	Private Benefit	39.40	-	39.40	39.40	-	39.40
Rates Alternative Arrangement - initial establishment		✓	<b>✓</b>	Private Benefit	61.90	-	61.90	60.00	-	60.00
Instalment Plans - Interest		✓	✓	Regulatory		5.50%	6		5.50%	,
Dishounoured items- Direct Debit	✓			Private Benefit				20.00	-	20.00
Instalment Plans - Administration Fee per instalment notice	<b>*</b>		1	Private Benefit	12.40	-	12.40	14.00	-	14.00
Photocopying (per sheet)										
A4 (pictures/graphics)	✓			Private Benefit	1.00	0.10	1.10	1.03	0.10	1.10
A4 (pictures/graphics) double sided	✓			Private Benefit	1.91	0.19	2.10	1.97	0.20	2.20
A4 (typed page)	✓			Private Benefit	0.45	0.05	0.50	0.46	0.05	0.50
A4 (typed page) double sided	✓			Private Benefit	0.91	0.09	1.00	0.94	0.09	1.00
A3 (pictures/graphics)	<b>✓</b>			Private Benefit	2.00	0.20	2.20	2.06	0.21	2.30
A3 (pictures/graphics) double sided	1			Private Benefit	4.00	0.40	4.40	4.12	0.41	4.50
A3 (typed page)	1			Private Benefit	0.55	0.05	0.60	0.57	0.06	0.60
A3 (typed page) double sided	<b>✓</b>			Private Benefit	1.09	0.11	1.20	1.12	0.11	1.20
Plan Printing – copy of plans (per page)	1			Private Benefit	16.91	1.69	18.60	17.42	1.74	19.20
Plan Printing - Normal Posters	1			Private Benefit	28.18	2.82	31.00	29.03	2.90	31.90
Plan Printing - Glossy Posters	1			Private Benefit	79.00	7.90	86.90	81.37	8.14	89.50
Printing/copying of regulatory information from Council records is GST exempt										
Freedom of Information Research (per hour)		✓	✓	Regulatory	30.00	-	30.00	30.00	-	30.00
General										
Audio recording of Council Meetings		1	✓	Private Benefit	20.70	-	20.70	20.70	-	20.70
Application to make a relationship declaration		4		Private Benefit				135.00	-	135.00

FEES AND CHARGES	Discretionary	Regulatory	GST Exempt	Pricing Principle		2014/15 Bı	udget		2015/16 Bi	udget
TEE AND STARGES	Discretionary	regulatory	GOT Exempt	r noing r morpic	14/15 Fee	GST	Total fee	15/16 Fee	GST	Total fee
Replacement of the declaration certificate		1		Private Benefit				35.00	-	35.00
Certified copy of entry in the relationship declaration register		✓		Private Benefit				35.00	-	35.00
COMMUNITY OVALS AND PARKS	,									
Discounts - Hire Fees - All Reserves										
(Staffing Charges May Apply)										
Community Groups	1			Shared Benefit			25%			25%
Junior Community Groups	1			Shared benefit			50%			50%
Not for Profit + No Alcohol + Open to Public No Charge & Charitable Events where the primary purpose of the event is fundraising	*			Public Benefit			100%			100%
Junior Sports	<b>4</b>			Shared Benefit			100%			100%
School Groups During School Hours (cleaning fee may apply)	1			Shared Benefit			100%			100%
Administration fee for all discounted usage	1			Shared Benefit	54.55	5.45	60.00	56.19	5.62	61.80
- v										
Bond - All Events/All Facilities (unless stated otherwise) - for des	cription of differen			nd matrix in the ToPH Casua	l Hirers Pack.					
Level 1		✓	✓	Private Benefit	100.00	-	100.00	100.00	-	100.00
Level 2		✓	1	Private Benefit	500.00	-	500.00	500.00	-	500.00
Level 3		✓	✓	Private Benefit	1,000.00	-	1,000.00	1,000.00	-	1,000.00
Level 4		✓	1	Private Benefit	2,000.00	-	2,000.00	2,000.00	-	2,000.00
Level 5		✓	✓	Private Benefit	3,000.00	-	3,000.00	3,000.00	-	3,000.00
Level 6		✓	1	Private Benefit	4,000.00	_	4,000.00	4,000.00	-	4,000.00
Level 7		✓	✓	Private Benefit	5,000.00	-	5,000.00	5,000.00	-	5,000.00
Level 8		✓	1	Private Benefit	6,000.00	_	6,000.00	6,000.00	-	6,000.00
Level 9		✓	✓	Private Benefit	7,000.00	-	7,000.00	7,000.00	-	7,000.00
Level 10		✓	1	Private Benefit	8,000.00	-	8,000.00	8,000.00	-	8,000.00
Level 11		✓	✓	Private Benefit	9,000.00	-	9,000.00	9,000.00	-	9,000.00
Level 12		1	1	Private Benefit	10,000.00	-	10,000.00	10,000.00	-	10,000.00
Sports Ground Charges										
Club Charge (per player) Team is charged on a number of standard players for each sport plus two reserves.	<b>*</b>			Shared Benefit						
Training and Match Charge - Seniors (Inclusive of no more that 2 training sessions per week during season)	1			Shared Benefit	44.45	4.45	48.90	45.78	4.58	50.40
Additional seniors usage per day (weekdays)	<b>*</b>			Shared Benefit	13.27	1.33	14.60	13.67	1.37	15.00
Additional seniors usage per day (weekends)	<b>*</b>			Shared Benefit	24.64	2.46	27.10	25.38	2.54	27.90
Match or Training Only Charge (Inclusive of no more than 2 training sessions per week)	<b>*</b>			Shared Benefit	21.73	2.17	23.90	22.38	2.24	24.60

FEES AND CHARGES	Discretionary	Regulatory	GST Exempt	Pricing Principle		2014/15 Bı	udget		2015/16 Bi	udget
TEES AND STIANCES	Discretionary	regulatory	COT Exempt	. Hong i morpic	14/15 Fee	GST	Total fee	15/16 Fee	GST	Total fee
Juniors (playing in a junior competition)	<b>*</b>			Public Benefit		Free			Free	
Preseason Training (Inclusive of no more than 2 training sessions per week)	~			Shared Benefit	10.82	1.08	11.90	11.14	1.11	12.30
Association Charge (per player) Team is charged on a number of standard players plus two reserves.	1			Shared Benefit						
Training and Match Charge - Seniors (Inclusive of no more that 2 training sessions per week during season)	<b>*</b>			Shared Benefit	22.27	2.23	24.50	22.94	2.29	25.20
Additional seniors usage per day (weekdays)	1			Shared Benefit	13.27	1.33	14.60	13.67	1.37	15.00
Additional seniors usage per day (weekends)	1			Shared Benefit	24.64	2.46	27.10	25.38	2.54	27.90
Match or Training Only Charge (Inclusive of no more than 2 training sessions per week)	<b>*</b>			Shared Benefit	10.82	1.08	11.90	11.14	1.11	12.30
Juniors (playing in a junior competition)	1			Public Benefit			Free			Free
Preseason Training (Inclusive of no more than 2 training sessions per week)	<b>√</b>			Shared Benefit	5.45	0.55	6.00	5.61	0.56	6.20
Sporting Storage Shed - Seasonal Charge	·			Private Benefit	116.36	11.64	128.00	119.85	11.99	131.80
Sports Ground Charges and Park for Casual Usage										
including Civic Centre Gardens										
Per Day (Reserve or Parks) Daily Rate	<b>✓</b>			Public Benefit	394.55	39.45	434.00	406.39	40.64	447.00
Hourly rate (Reserve or Park)	1			Public Benefit	54.18	5.42	59.60	55.81	5.58	61.40
Reserve or park only - Fitness Classes - Hourly Rate	4			Public Benefit	4.91	0.49	5.40	5.06	0.51	5.60
Miscellaneous Reserve Use (non impact users e.g. Sky diving) per day	1			Public Benefit	49.27	4.93	54.20	50.75	5.07	55.80
Late Booking Fee - Casual Hirers	1			Public Benefit	98.64	9.86	108.50	101.60	10.16	111.80
Faye Gladstone Netball Courts										
Per Court Hourly Rate	<b>✓</b>			Shared Benefit	18.82	1.88	20.70	19.38	1.94	21.30
All Courts Hourly Rate	1			Shared Benefit	53.82	5.38	59.20	55.43	5.54	61.00
Daily Rate (all courts)	✓			Shared Benefit	391.45	39.15	430.60	403.19	40.32	443.50
Daily Rate (single court)	<b>*</b>			Shared Benefit	135.45	13.55	149.00	139.51	13.95	153.50
Charges for Race Meetings (per race meeting)	4				1,551.27	155.13	1,706.40	1597.81	159.78	1,757.60
Sports Ground Lighting										
Colin Matheson Oval, Kevin Scott Oval, Maire Marland Reserve										

FEES AND CHARGES	Discretionary	Regulatory	GST Exempt	Pricing Principle		2014/15 Bu	udget		2015/16 B	udget
. 220 / 11.0 0 / 10 / 10 / 10 / 10 / 10 / 10	,	<b>.</b>			14/15 Fee	GST	Total fee	15/16 Fee	GST	Total fee
Low light level per hour	1			Private Benefit	27.64	2.76	30.40			
Medium light level per hour	✓			Private Benefit	41.18	4.12	45.30	New sv	wipe card sy (55cents pe	stem in place er kw)
High light level per hour	1			Private Benefit	65.91	6.59	72.50			,
McGregor Street Reserve, Port Hedland	<b>✓</b>									
Lighting per hour (2 tokens are given out and each token lasts for 30 minutes. One token will cost \$9.32)	1			Private Benefit	16.45	1.65	18.10	16.94	1.69	18.60
Faye Gladstone Netball Courts										
Netball Courts – Lighting per hour (casual users). NOTE: Association meets all power charges.	<b>✓</b>			Private Benefit	20.45	2.05	22.50	New sv	wipe card sy (55cents pe	stem in place er kw)
Cleaning and Other Charges – Reserves and Recreation Grounds										
Hire of Event Bins 240 Litre	1			Private Benefit	24.55	2.45	27.00	24.55	2.45	27.00
Hire of Event Bins 660 Litre	✓			Private Benefit	124.18	12.42	136.60	127.91	12.79	140.70
Marquee Park										
Hire of picnic Shelter and Barbeque ( Areas A, B & C) for a two hour period	1			Shared Benefit	59.18	5.92	65.10	60.96	6.10	67.10
Hiring of Events Space (Area D) per hour	<b>✓</b>			Shared Benefit	98.64	9.86	108.50	101.60	10.16	111.80
Exclusive Use of Events Space (Policy Conditions Apply) five hour period	1			Shared Benefit	986.09	98.61	1,084.70	1015.67	101.57	1,117.20
Colin Matheson Clubhouse										
Facility Rental - All inclusive rate per hour	✓			Shared Benefit	55.64	5.56	61.20	57.31	5.73	63.00
Facility Rental - All inlcusive rate per hour (Community Group hire fee)	✓			Shared Benefit	41.73	4.17	45.90	42.98	4.30	47.30
Facility Rental - Room only fee per hour	1			Shared Benefit	40.91	4.09	45.00	42.14	4.21	46.40
Facility Rental - Room Only fee per hour (Community Group hire fee)	1			Shared Benefit	30.68	3.07	33.75	31.60	3.16	34.80
Facility Rental - Kitchen only fee per hour	✓			Shared Benefit	40.91	4.09	45.00	42.14	4.21	46.40
Facilitiy Rental - Kitchen only fee per hour (Community Group hire fee)	~			Shared Benefit	30.68	3.07	33.75	31.60	3.16	34.80
RECREATION FACILITIES					<u> </u>					
AQUATIC CENTRES										
Aquatic Centre Rental				Director D. C.	2.0 ==	6.4.0-		0=1		***
Commercial per hour (includes all entries)	✓			Private Benefit	246.55	24.65	271.20	254.55	25.45	280.00

FEES AND CHARGES	Discretionary	Regulatory	GST Exempt	Pricing Principle		2014/15 Bu	udget		2015/16 Bi	udget
					14/15 Fee	GST	Total fee	15/16 Fee	GST	Total fee
Community per hour (includes all entries)	·			Shared Benefit	184.91	18.49	203.40	190.91	19.09	210.00
Staff fee per hour (Duty Manager)	4			Private Benefit	74.18	7.42	81.60	76.41	7.64	84.00
Staff fee per hour (Life Guard)	1			Private Benefit	49.36	4.94	54.30	63.64	6.36	70.00
School carnival hire full day (spectator fees apply)	4			Private Benefit	488.18	48.82	537.00	500.00	50.00	550.00
School carnival hire half day (spectator fees apply)	✓			Private Benefit	320.45	32.05	352.50	327.27	32.73	360.00
Lane hire - peak (4pm - 7pm) (entries not included)	✓			Private Benefit	14.82	1.48	16.30	15.45	1.55	17.00
Lane hire - off peak (entries not included)	·			Private Benefit	4.91	0.49	5.40	5.18	0.52	5.70
Lane hire - Sporting Clubs (Tri and Swim Club)	·			Private Benefit	4.91	0.49	5.40	5.06	0.51	5.60
Inflatable hire per hour	·			Private Benefit	54.18	5.42	59.60	61.39	6.14	67.50
Inflatable - public use	<b>*</b>			Private Benefit	3.18	0.32	3.50	3.28	0.33	3.60
Dive pool - per hour	1			Private Benefit	81.27	8.13	89.40	83.71	8.37	92.10
Water polo pool - per hour	<b>*</b>			Private Benefit	132.09	13.21	145.30	136.05		149.70
Children's Programs (fee per hour)										
Children Program Level 1	<b>*</b>			Private Benefit	4.91	0.49	5.40	5.06	0.51	5.60
Children Program Level 2	<b>*</b>			Private Benefit	5.91	0.59	6.50	6.09	0.61	6.70
Children Program Level 3	<b>*</b>			Private Benefit	6.91	0.69	7.60	7.12	0.71	7.80
Children Program Level 4	<b>*</b>			Private Benefit	7.91	0.79	8.70	8.15	0.81	9.00
Children Program Level 5	<b>*</b>			Private Benefit	8.82	0.88	9.70	9.08	0.91	10.00
Children Program Level 6	<b>*</b>			Private Benefit	9.91	0.99	10.90	10.21	1.02	11.20
Children Program Level 7	<b>*</b>			Private Benefit	11.82	1.18	13.00	12.17	1.22	13.40
Children Program Level 8	<b>*</b>			Private Benefit	14.82	1.48	16.30	15.26	1.53	16.80
Children Program Level 9	4			Private Benefit	19.82	1.98	21.80	20.41	2.04	22.50
Adult Programs (fee per hour)										
Adult Program Level 1	1			Private Benefit	10.82	1.08	11.90	11.14	1.11	12.30
Adult Program Level 2	<b>✓</b>			Private Benefit	11.82	1.18	13.00	12.17	1.22	13.40
Adult Program Level 3	<b>✓</b>			Private Benefit	12.82	1.28	14.10	13.20	1.32	14.50
Adult Program Level 4	<b>✓</b>			Private Benefit	13.82	1.38	15.20	14.23	1.42	15.70
Adult Program Level 5	✓			Private Benefit	14.82	1.48	16.30	15.26	1.53	16.80
Adult Program Level 6	<b>✓</b>			Private Benefit	15.82	1.58	17.40	16.29	1.63	17.90
Adult Program Level 7	<b>4</b>			Private Benefit	16.73	1.67	18.40	17.23	1.72	19.00
Adult Program Level 8	<b>*</b>			Private Benefit	17.78	1.78	19.56	18.31	1.83	20.10
Adult Program Level 9	1			Private Benefit	18.73	1.87	20.60	19.29	1.93	21.20
Adult Program Level 10	<b>✓</b>			Private Benefit	19.73	1.97	21.70	20.32	2.03	22.40
Priority User Group Member										
Pension Carer if required				Public Benefit		Free			Free	
Town of Port Hedland Wellness Program (Policy Manual)				Public Benefit		Free			Free	

FEES AND CHARGES	Discretionary	Regulatory	GST Exempt	Pricing Principle		2014/15 Bu	dget		2015/16 Bu	dget
1 EEG AND GHARGES	2.00.0	nogulatory	oo zampi	gp.c	14/15 Fee	GST	Total fee	15/16 Fee	GST	Total fee
Swim Club Coaches – up to 12 nominated coaches for junior programs.				Public Benefit		Free			Free	
Phone – Local Calls Only	<b>✓</b>			Private Benefit	0.55	0.05	0.60	0.57	0.06	0.60
Pool Charges										
Adult entry (16+ years)	<b>✓</b>			Private Benefit	4.91	0.49	5.40	5.18	0.52	5.70
Child entry (under 2 years)	1			Public Benefit		Free			Free	
Child entry	<b>✓</b>			Private Benefit	0.91	0.09	1.00	1.82	0.18	2.00
Single entry for swim club member	1			Private Benefit	2.36	0.24	2.60	2.43	0.24	2.70
Spectators	1			Private Benefit	1.82	0.18	2.00	1.91	0.19	2.10
Spectators – Vacation Swim	<b>✓</b>			Private Benefit	1.82	0.18	2.00	1.91	0.19	2.10
Spectators - Swim Club Members	<b>✓</b>			Public Benefit		Free			Free	
Concession	<b>✓</b>			Private Benefit	4.00	0.40	4.40	4.27	0.43	4.70
Aquatic Birthday Party- cost per child Hire of BBQ and booked grassed area for 1 hour, games for 1 hour.	<b>√</b>			Private Benefit				18.18	1.82	20.00
Multi pass cards	1									
10 pass card receive a 10% discount on all casual entry fees	1			Private Benefit			10%			10%
Swimming Lessons										
Aquatic Education - per lesson		✓	✓	Shared Benefit	13.00	-	13.00	13.00	-	13.00
Aquatic Education Term Fee				Shared Benefit				124.09	12.41	136.50
Vacation Swimming entry	1			Shared Benefit	2.45	0.25	2.70	0.91	0.09	1.00
In Term Swimming entry	✓			Shared Benefit	0.91	0.09	1.00	0.91	0.09	1.00
Bronze Medallion Courses										
Full Bronze Medallion Course	4			Private Benefit	177.45	17.75	195.20	186.36	18.64	205.00
Bronze Requalification Course	1			Private Benefit	88.73	8.87	97.60	95.45	9.55	105.00
Waverider Surf Attraction										
Adult Surf & Swim General Entry	1			Private Benefit	10.91	1.09	12.00	11.36	1.14	12.50
Child/Concession Surf & Swim General Entry	✓			Private Benefit	10.91	1.09	12.00	11.36	1.14	12.50
1 Hour Booking	1			Private Benefit	271.82	27.18	299.00	279.97	28.00	308.00
Each 30 minutes after the first hour	1			Private Benefit	109.09	10.91	120.00	112.36	11.24	123.60
Memberships										
Platinum, Gym and Group Fitness Admin Fee (Includes administration and appraisal)	<b>✓</b>			Private Benefit	90.00	9.00	99.00	92.70	9.27	102.00
Aquatic Admin Fee	4			Private Benefit	29.55	2.95	32.50	30.44	3.04	33.50
Triple Pack (Includes administration, appraisal, and 2 x PT sessions)	<b>✓</b>			Private Benefit	157.82	15.78	173.60	162.55	16.26	178.80

FEES AND CHARGES	Discretionary	Regulatory	GST Exempt	Pricing Principle		2014/15 Bu	udget		2015/16 B	udget
1 220 / 11/2 01// 11/02/0	,	,			14/15 Fee	GST	Total fee	15/16 Fee	GST	Total fee
Aquatic Membership - Gratwick & SHAC Adult - Fortnightly Debit	✓			Private Benefit	29.36	2.94	32.30	31.82	3.18	35.00
Aquatic Membership - Child	✓			Private Benefit	21.73	2.17	23.90	22.38	2.24	24.60
Casual Group Fitness										
Dry Group Fitness	✓			Private Benefit	18.18	1.82	20.00	18.73	1.87	20.60
Dry Group Fitness (Conc.)	1			Private Benefit	14.55	1.45	16.00	14.99	1.50	16.50
Aqua Aerobics	<b>✓</b>			Private Benefit	18.18	1.82	20.00	18.73	1.87	20.60
Aqua Aerobics (Conc.)	✓			Private Benefit	14.55	1.45	16.00	14.99	1.50	16.50
Health Club 10 Pass Card	1			Private Benefit	142.00	14.20	156.20	146.26	14.63	160.90
Health Club 10 Pass Card (Conc.)	<b>✓</b>			Private Benefit	113.64	11.36	125.00	117.05	11.70	128.80
Aquatic Adult 10 Pass Card	✓			Private Benefit				46.64	4.66	51.30
Aquatic Child 10 Pass Card	1			Private Benefit				8.18	0.82	9.00
WANANGKURA STADIUM										
WARANGKOKA STADIOW										
Wanangkura Health Club Memberships (per fortnight)										
Platinum Membership (Gym, group fitness and pool entry)	·			Private Benefit	50.91	5.09	56.00	50.91	5.09	56.00
Platinum Membership (Conc.)	✓			Private Benefit	40.91	4.09	45.00	40.91	4.09	45.00
Gym Membership	✓			Private Benefit	43.64	4.36	48.00	43.64	4.36	48.00
Gym Membership (Conc.)	✓			Private Benefit	34.55	3.45	38.00	34.55	3.46	38.00
Off Peak Gym Membership (9pm - 5am)	✓			Private Benefit	29.55	2.95	32.50	29.55	2.96	32.50
Group Fitness Membership	·			Private Benefit	43.64	4.36	48.00	43.64	4.36	48.00
Group Fitness Membership (Conc.)	✓			Private Benefit	34.55	3.45	38.00	34.55	3.45	38.00
BHP platinum membership	1			Private Benefit				40.91	4.09	45.00
Gecko Memberships (ages 5-13)										
Gecko membership joining fee	·			Private Benefit	27.27	2.73	30.00	28.09	2.81	30.90
Gecko membership direct debit per fortnight	✓			Private Benefit	26.27	2.63	28.90	27.06	2.71	29.80
TeenFit Membership (ages 14-16)							·			
TeenFit membership joining fee	<b>*</b>			Private Benefit	27.27	2.73	30.00	28.09	2.81	30.90
TeenFit membership direct debit per fortnight	✓			Private Benefit	32.73	3.27	36.00		3.37	37.10
Personal Training										
Personal Training Personal Training 30 min member	<b>*</b>			Private Benefit	39.55	3.95	43.50	40.74	4.07	44.80
Personal Training 30 min non member	· ·			Private Benefit	49.09		54.00			55.60
Buddy System Member	<b>✓</b>			Private Benefit	29.55		32.50		-	33.50
Buddy System Non Member	✓			Private Benefit	49.27		54.20			55.80
Replacement membership card	· ·			Private Benefit	9.45	0.95	10.40	9.73	0.97	10.70
Non member locker hire	· ·			Private Benefit	2.82		3.10		ļ	3.20

FEES AND CHARGES	Discretionary	Regulatory	GST Exempt	Pricing Principle		2014/15 Bi	udget		2015/16 Bi	udget
I LEG AND GHANGES	Discretionary	regulatory	COT Exempt	r noing r morpic	14/15 Fee	GST	Total fee	15/16 Fee	GST	Total fee
Replacement duress necklace	✓			Private Benefit	94.09	9.41	103.50	96.91	9.69	106.60
Birthday Parties										
Wanangkura Stadium Birthday Party (cost per child) Includes Stadium hire 1 hour, Jimblebar hire 1 hour, 2 Childrens term program staff, all games	4			Private Benefit	345.18	34.52	379.70	18.18	1.82	20.00
Aqua Centre Birthday Party (minimum 12 participants, max 20)	<b>*</b>			Private Benefit	345.18	34.52	379.70	18.18	1.82	20.00
Team Sports (per player)										
Adult Game Fee (two game fees must be paid at the start of each session)	*			Private Benefit	8.82	0.88	9.70	9.09	0.91	10.00
Adult Nomination Fee	<b>√</b>			Private Benefit	8.82	0.88	9.70	9.09	0.91	10.00
Child Game Fee (two game fees must be paid at the start of each session)	·			Private Benefit	6.91	0.69	7.60	7.12	0.71	7.80
Child Nomination Fee	·			Private Benefit	6.91	0.69	7.60	7.12	0.71	7.80
Upfront payment discount - sporting teams	1			Private Benefit	10%	discount to	be offered	10%	discount to	be offered
Forfeit fine	4			Private Benefit		One game	e fee		One game	fee
Crèche										
Crèche per child	<b>/</b>			Private Benefit	4.91	0.49	5.40	5.18	0.52	5.70
Crèche per child- 10 visits	✓			Private Benefit				46.64	4.66	51.30
Squash Court Hire										
Court hire per hour	1			Private Benefit	24.64	2.46	27.10	25.91	2.59	28.50
Court hire per hour (Squash Club) 30% discount	<b>✓</b>			Private Benefit	17.25	1.72	18.97	17.77	1.78	19.50
10 Pass Squash Card (10hrs for 8 prepaid)	<b>✓</b>			Public Benefit				207.27	20.73	228.00
Taxin was and I live										
Equipment Hire  Badminton / Squash Racquet Hire	<b>✓</b>			Private Benefit	9.45	0.95	10.40	9.73	0.97	
Ball Hire (basketball, soccer, netball)	· ·			Private Benefit	1.91		2.10			10.70 2.20
Badminton Court Hire Per court / per hour	<b>✓</b>			Private Benefit	15.09	1.51	16.60	15.54	1.55	47.40
rel coult / per flour	<del>'</del>			Filvate Delielit	15.09	1.51	16.60	13.34	1.55	17.10
Programs										
Club Y (formerly Childrens Term Programs)	<b>✓</b>			Private Benefit				90.91	9.09	100.00
Vacation Care School Holiday Program	✓			Private Benefit				86.36	8.64	95.00
Wanangkura Stadium Facility Rental (Commercial Groups)										
Function Room - Evening Rate per hour (min 10 hour booking Fri and Sat nights)	4			Private Benefit	118.36	11.84	130.20	124.09	12.41	136.50
Function Room - Day Rate per hour	1			Private Benefit	88.73	8.87	97.60	91.39	9.14	100.50
Function Room - when hired with Sporting Hall (per hour)	✓			Private Benefit	118.36	11.84	130.20	121.91	12.19	134.10
Meeting Room 1 (first 2 hours) per hour	1			Private Benefit	49.27	4.93	54.20	51.74	5.17	56.90

FEES AND CHARGES	Discretionary	Regulatory	GST Exempt	Pricing Principle		2014/15 Bu	udget		2015/16 B	udget
			·		14/15 Fee	GST	Total fee	15/16 Fee	GST	Total fee
Meeting Room 2 (first 2 hours) per hour	1			Private Benefit	49.27	4.93	54.20	51.74	5.17	56.90
Club Room (first 2 hours) per hour	1			Private Benefit	49.27	4.93	54.20	50.75	5.07	55.80
Meeting Room 1 (Third hour onwards) per hour	1			Private Benefit	24.64	2.46	27.10	25.38	2.54	27.90
Meeting Room 2 (Third hour onwards) per hour	1			Private Benefit	24.64	2.46	27.10	25.38	2.54	27.90
Sports Hall - Daily Rate	<b>✓</b>			Private Benefit	1,183.27	118.33	1,301.60			1,340.60
Sporting Hall - full court / per hour	✓			Private Benefit	89.09	8.91	98.00			102.50
Sporting Hall - half court / per hour	✓			Private Benefit	44.55	4.45	49.00			50.50
Casual Court usage	✓			Private Benefit	2.82	0.28	3.10			3.00
Group Fitness Room per hour	<b>✓</b>			Private Benefit	98.64	9.86	108.50			111.80
External courts - per court per hour  For all ongoing bookings in excess of 10 weeks, a 25% discount applies	<b>*</b>			Private Benefit	19.73	1.97	21.70	20.32	2.03	22.40
Wanangkura Stadium Facility Rental (Community Groups)										
Function Room - Evening Rate per hour (min 10 hour booking Fri and Sat nights)	✓			Shared Benefit	88.73	8.87	97.60	91.36	9.14	100.50
Function Room - Day Rate per hour	<b>✓</b>			Shared Benefit	66.55	6.65	73.20	68.55	6.85	75.40
Function Room - when hired with Sporting Hall (per hour)	1			Shared Benefit	88.73	8.87	97.60	91.39	9.14	100.50
Meeting Room 1 (first 2 hours) per hour	1			Shared Benefit	37.00	3.70	40.70	38.11	3.81	41.90
Meeting Room 2 (first 2 hours) per hour	✓			Shared Benefit	37.00	3.70	40.70	38.11	3.81	41.90
Club Room (first 2 hours) per hour	1			Shared Benefit	37.00	3.70	40.70	38.11	3.81	41.90
Meeting Room 1 (Third hour onwards) per hour	1			Shared Benefit	18.55	1.85	20.40	19.11	1.91	21.00
Meeting Room 2 (Third hour onwards) per hour	1			Shared Benefit	18.55	1.85	20.40	19.11	1.91	21.00
Sports Hall - Daily Rate	1			Shared Benefit	591.64	59.16	650.80	609.39	60.94	670.30
Sporting Hall - full court / per hour	1			Shared Benefit	56.36	5.64	62.00	58.05	5.81	63.90
Sporting Hall - half court / per hour	1			Shared Benefit	28.18	2.82	31.00	29.03	2.90	31.90
Group Fitness Room per hour	1			Shared Benefit	74.00	7.40	81.40	76.22	7.62	83.80
External courts - per court per hour	✓			Shared Benefit	14.82	1.48	16.30	15.26	1.53	16.80
For all ongoing bookings in excess of 10 weeks, a 25% discount applies										
Facility Cleaning Charge - per hour	✓			Shared Benefit	83.82	8.38	92.20	86.33	8.63	95.00
After hours staff charge - per hour	1			Shared Benefit	74.18	7.42	81.60	76.41	7.64	84.00
During hours staff charge - per hour	✓			Shared Benefit	49.36	4.94	54.30	50.84	5.08	55.90
Carpet for stadium floor (includes set up and pack down)	✓			Shared Benefit	394.45	39.45	433.90	406.28	40.63	446.90
The Chief Executive Officer is granted delegation to provide a 50% concession	on up to a maximur	n value of \$1,00	0 for eligible sch	nool hire such as end of year grad	uation events.					
Wanangkura Stadium - Services Hire										
Internet access (per hour)	1			Shared Benefit	4.73	0.47	5.20	4.87	0.49	5.40
Telephone access (per hour)	1			Shared Benefit	4.73	0.47	5.20			5.40

FEES AND CHARGES	Discretionary	Regulatory	GST Exempt	Pricing Principle		2014/15 Bu	dget		2015/16 Bu	dget
TEES AND STIANGES	Discretionary	Regulatory	GOT Exempt	Tricing Trinciple	14/15 Fee	GST	Total fee	15/16 Fee	GST	Total fee
Carpet laying	<b>4</b>			Shared Benefit	564.55	56.45	621.00	581.49	58.15	639.60
Carpet cleaning (post event)	1			Shared Benefit	188.18	18.82	207.00	193.83	19.38	213.20
Wanangkura Stadium Facility Hire										
Whole of facility hire (limited to two occurrences per year) includes access to the whole facility for special events for a 24 hour period	4			Shared Benefit	3,010.91	301.09	3,312.00	3101.24	310.12	3,411.40
Community Bus (24 Seats)										
Bond (waiver at CEO discretion)		✓	1	Private Benefit	1,040.00	-	1,040.00	1,040.00	-	1,040.00
Hire per Day (or part there of)	1			Private Benefit	54.27	5.43	59.70	55.90	5.59	61.50
Rate per kilometre (first 100km free)	1			Private Benefit	0.27	0.03	0.30	0.28	0.03	0.30
MATT DANN CULTURAL CENTRE										
Movies										
Adults	1			Private Benefit	17.27	1.73	19.00	17.27	1.73	19.00
Concession	1			Private Benefit	14.55	1.45	16.00	14.55	1.45	16.00
Children	✓			Private Benefit	11.82	1.18	13.00	11.82	1.18	13.00
Cheap Tuesday (One Price for All)	✓			Private Benefit	11.82	1.18	13.00	11.82	1.18	13.00
Group booking discount - 10+ tickets concession rate	1			Private Benefit				145.50	14.55	160.00
Matt's Mates Memberships:-										
Full Year Membership:-										
- Student	<b>√</b>			Private Benefit	18.18	1.82	20.00	18.73	1.87	21.00
- Single	1			Private Benefit	27.27	2.73	30.00	28.09	2.81	31.00
- Couple	1			Private Benefit	45.45	4.55	50.00	46.81	4.68	51.00
- Family	✓			Private Benefit	54.55	5.45	60.00	56.19	5.62	62.00
Non Profit Community Charges										
Community Hirers receive a 50% discount on commerical hire costs excluding	g staffing, ticketing	, marketing and	bond payments.							
The Chief Executive Officer is granted delegation to provide a 50% concession	on up to a maximur	m value of \$1,00	00 for eligible sch	ool hire such as end of year gra	aduation events.					
0										
Commercial Charges										
Full Day Event Basic										
Time for Bump-in/Rehearsal/Performance/Bump-out	✓			Shared Benefit	754.55	75.45	830.00		77.72	855.00
Full Day rehersal	✓			Shared Benefit				490.91	49.09	540.00
Any additional theatre cleaning, staffing and extra equipment costs required a	re in addition									
Half Day Event Basic - Max 4 Hours										
		+	H		+	1		+	-	

FEES AND CHARGES	Discretionary	Regulatory	GST Exempt	Pricing Principle		2014/15 Bu	dget		2015/16 Bu	dget
TEES AND STANCES	Districtionary	regulatory	GOT Exempt	r nong r morpic	14/15 Fee	GST	Total fee	15/16 Fee	GST	Total fee
Half Day rehersal	✓			Shared Benefit				200.00	20.00	220.00
Any additional theatre cleaning, staffing and extra equipment costs requ	uired are in addition									
Each Additional Performance (On same day)	✓			Shared Benefit	381.82	38.18	420.00	393.27	39.33	433.00
Bare Stage Hire - Min 4 Hours @ \$100/hr	✓			Shared Benefit	381.82	38.18	420.00	393.27	39.33	433.00
Includes Stage Air-Conditioning, cleaning and house lights only										
Foyer - Basic Charge - Min 4 Hours @ \$100 p/hr	<b>✓</b>			Shared Benefit	381.82	38.18	420.00	393.27	39.33	433.00
Hourly rate includes basic cleaning, lighting and power										
Cleaning										
Theatre	✓			Private Benefit	190.91	19.09	210.00	196.64	19.66	216.00
*Foyer	<b>✓</b>			Private Benefit	95.45	9.55	105.00	98.31	9.83	108.00
*Green Room	·			Private Benefit	95.45	9.55	105.00	98.31	9.83	108.00
(*Dependant on usage - no charge if left as found)										
Merchandise Fee										
Sale of merchandise by venue hirers	✓			Private Benefit	136.36	13.64	150.00	140.45	14.05	154.00
Ticket Production										
Ticketing Setup Fee	<b>*</b>			Private Benefit	50.00	5.00	55.00	51.50	5.15	57.00
Reserved Seating Mode per ticket	<b>√</b>			Private Benefit	0.82	0.08	0.90	0.84	0.08	1.00
General Seating Mode per ticket	<b>✓</b>			Private Benefit	0.64	0.06	0.70	0.66	0.07	1.00
Bond										
Bond for Venue Hire		1	<b>4</b>	Private Benefit	500.00	-	500.00	500.00	-	500.00
Marketing										
Poster distribution - per poster	<b>✓</b>			Private Benefit	3.09	0.31	3.40	3.18	0.32	4.00
Poster tagging - per poster	✓			Private Benefit	0.82	0.08	0.90	0.84	0.08	1.00
Flyer distribution - blanket fee	1			Private Benefit	190.91	19.09	210.00	196.64	19.66	216.00
Email marketing	✓			Private Benefit	177.27	17.73	195.00	182.59	18.26	201.00
Programme brochure	✓			Private Benefit	159.09	15.91	175.00	163.86	16.39	180.00
Website banner - per two week block	1			Private Benefit	227.27	22.73	250.00	234.09	23.41	257.00
Staffing Costs (per hour)										
Head Tech										
Monday - Friday - 8am - 5pm - Up to 7.5hrs	✓			Private Benefit	59.09	5.91	65.00	60.86	6.09	67.00
Monday - Friday - 8am - 5pm - Over 7.5hrs	✓			Private Benefit	72.73	7.27	80.00	74.91	7.49	82.00

FEES AND CHARGES	Discretionary	Regulatory	GST Exempt	Pricing Principle		2014/15 B	udget		2015/16 B	udget
TEEO AND OTTAKOEO	Districtionary	Regulatory	COT Exempt	. Hong i mopie	14/15 Fee	GST	Total fee	15/16 Fee	GST	Total fee
Monday - Friday - Outside of 8am - 5pm	✓			Private Benefit	72.73	7.27	80.00	74.91	7.49	82.00
Saturday - Sunday - Up to 7.5hrs	4			Private Benefit	72.73	7.27	80.00	74.91	7.49	82.00
Saturday - Sunday - Over 7.5hrs	1			Private Benefit	109.09	10.91	120.00	112.36	11.24	124.00
Casual Tech and FOH Supervisor Staff										
Monday - Friday - 8am - 5pm - Up to 7.5hrs	1			Private Benefit	45.45	4.55	50.00	46.81	4.68	51.00
Monday - Friday - 8am - 5pm - Over 7.5hrs	·			Private Benefit	54.55	5.45	60.00	56.19	5.62	62.00
Monday - Friday - Outside of 8am - 5pm	4			Private Benefit	54.55		60.00			62.00
Saturday - Sunday - Up to 7.5hrs	<b>-</b>			Private Benefit	54.55		60.00			62.00
				Private Benefit	68.18		75.00			77.00
Saturday - Sunday - Over 7.5hrs	<b>Y</b>			Flivate beliefit	00.10	0.02	75.00	70.23	7.02	77.00
Casual Front of House Staff										
Monday - Sunday - Anytime	4			Private Benefit	45.45	4.55	50.00	46.81	4.68	51.00
Equipment Hire										
Community Hirers receive a 50% discount on commerical hire cost	s, excluding staffing, ticketing	g, marketing and	bond payments	1						
Commercial Charges										
Audio - All rates per day										
Microphones- Wireless Handheld	<b>✓</b>			Private Benefit	109.09	10.91	120.00	112.36	11.24	124.00
Equipment - All Rates Per Day										
Unique Hazer	✓			Private Benefit	136.36	13.64	150.00	140.45	14.05	154.00
Yamaha Grand Piano	1			Private Benefit	172.73	17.27	190.00	177.91	17.79	196.00
Audio Packages - All Rates Per Day										
Small PA System  Behringer Desk Yamaha Amp 2 x EV SX100 speakers 2 x Wired microphones	•			Private Benefit	236.36	23.64	260.00	243.45	5 24.35	268.00
Large PA System  Choice of console 2 x S1210 & S1230 Speakers 2 x RCF Subs 6 x QM12MP Wedges 6 x Quest QA3004 Amps Wired Microphones as required Signal Processors to suit (Other equipment by arrangement)	*			Private Benefit	472.73	47.27	520.00	486.91	48.69	536.00

FEES AND CHARGES	Discretionary	Regulatory	GST Exempt	Pricing Principle		2014/15 Bu	udget		2015/16 Bi	udget
1 EEG AND CHARGES		ga.a.o.,	oo. Zaampi	gp.c	14/15 Fee	GST	Total fee	15/16 Fee	GST	Total fee
Powered PA system - suitable for small outdoor events										
4 x QSC K12 Speakers 1 x Allen & Heath ZED16FX Sound Desk (10 mic inputs/3 Stereo) \$268.00 2 x SM58 Vocal Microphones 2 x Radial ProDI  NOTE: Matt Dann technical staff are required to be hired to operate all Matt Dann equipment	•			Private Benefit				243.45	24.35	268.00
Lighting Packages - All Rates Per Day  Moving Lights Package 4 x 350 Mac Entour ETC Console Cables to suit	•			Private Benefit	754.55	75.45	830.00	777.19	77.72	855.00
Extra 350 Mac Entour	1			Private Benefit	145.45	14.55	160.00	149.81	14.98	165.00
-Only with Moving Lights Package										
Standard House Lighting Rig (Per Day)  4 x Selecon Pacific Profiles (650W) (Warm and Cool Wash)  6 x Selecon Fesnels (1.2K) (Warm and Cool Wash)  16 x Par 64's various colours  12 x LED cans	,			Private Benefit	509.09	50.91	560.00	524.36	52.44	577.00
Cinema System										
Projector	1			Shared Benefit	90.91	9.09	100.00	93.64	9.36	103.00
Screen	1			Shared Benefit	90.91	9.09		93.64	9.36	103.00
JD HARDIE CENTRE					ı				I	
Programs										
Introductory or fully subsidised										
Level 1 - Offset material costs e.g. arts/crafts	1			Shared Benefit	4.73	0.47	5.20	4.87	0.49	5.40
Program Fee / Kids Club Casual (2 sessions)	1			Shared Benefit	7.00	0.70	7.70	7.00	0.70	7.70
Program Fee / Kids Club Casual (1 session - 2nd hour)	✓			Shared Benefit				4.55	0.45	5.00
Program Fee / Kids Club 10 Pass	✓			Shared Benefit				45.45	4.55	50.00
Program Fee / Kids Club 20 Pass	✓			Shared Benefit				90.91	9.09	100.00
School Holiday Program - JDYZ Member	1			Shared Benefit				6.09	0.61	6.70
School Holiday Program - Non JDYZ	1			Shared Benefit				9.73	0.97	10.70
School Holiday Program - Event (price to be determined based on expense of event)										

FEES AND CHARGES	Discretionary	Regulatory	GST Exempt	Pricing Principle		2014/15 Bu	udget		2015/16 B	udget
	•	,			14/15 Fee	GST	Total fee	15/16 Fee	GST	Total fee
Birthday Package 20 (max 20): Youth Lounge Hire 1 Hour, Half Stadium Hire 1 Hour (inc bouncy castle, limited kids play equipment, staff setup) Deposit- \$55	✓			Shared Benefit	136.36	13.64	150.00	140.91	1 14.09	155.00
Equipment Hire										
Portable PA System (on and off site) - includes MiPro 808 PA System and 2 cordless microphones	<b>√</b>			Shared Benefit	136.36	13.64	150.00	140.91	14.09	155.00
Bouncy castle and Limited Kids Equipment (on-site only - includes half court hire)	✓			Shared Benefit	113.64	11.36	125.00	118.18	11.82	130.00
Staffing Costs (after hours)										
Program Officer	<b>&gt;</b>			Private Benefit	70.55	7.05	77.60	72.73	7.27	80.00
Program Assistant	✓			Private Benefit	51.82	5.18	57.00	54.55	5.45	60.00
Facility Rental - Opening Hours - Off Peak										
Commercial										
Stadium &Court Hire Hire – per hour	1			Private Benefit	56.45	5.65	62.10	59.09	5.91	65.00
Stadium (1/2 size) per hour	<b>4</b>			Private Benefit	37.64	3.76	41.40	40.91	1 4.09	45.00
Performing Arts Room – per hour	1			Private Benefit	32.91	3.29	36.20		3.64	40.00
Conference Room (Commercial Rate) - per hour	1			Private Benefit	32.91	3.29	36.20	36.36	3.64	40.00
Youth Lounge - per hour	✓			Private Benefit	42.36	4.24	46.60	45.45	4.55	50.00
Music Rehearsal Room - per hour	<b>√</b>			Private Benefit	37.64	3.76	41.40	40.91	1 4.09	45.00
Art & Design Room - per hour	✓			Private Benefit	28.18	2.82	31.00	31.82	3.18	35.00
Music recording Room - per hour (includes technician, equipment and room hire)	4			Private Benefit	109.09	10.91	120.00	113.64	11.36	125.00
Kitchen - per hour (minimum 3 hours)	✓			Private Benefit	37.64	3.76	41.40	40.91	1 4.09	45.00
Exclusive Use – per 12 hours - Staff Additional	1			Private Benefit	480.00	48.00	528.00	494.40	49.44	544.00
Court Hire – No lights required (per hour per court)	1			Private Benefit	12.73	1.27	14.00	13.64	1.36	15.00
Court Hire – Lights required (per hour per court)	4			Private Benefit	22.55	2.25	24.80			25.00
Community and Concession Card Holders										
Stadium Hall – per hour	✓			Shared Benefit	42.36	4.24	46.60	45.45	5 4.55	50.00
Stadium (1/2 size) per hour	·			Shared Benefit	32.91	3.29	36.20	<b>+</b>		37.30
Performing Arts Room – per hour	<i>,</i>			Shared Benefit	26.36	2.64	29.00			40.00
Conference Room - per hour	· ✓			Shared Benefit	25.45	2.55	28.00		+	28.80
Youth Lounge - per hour	<b>√</b>			Shared Benefit	18.82	1.88	20.70			21.30
Music Rehearsal Room - per hour	<b>4</b>			Shared Benefit	28.18	2.82	31.00			31.90
Art & Design Room - per hour	<b>4</b>			Shared Benefit	20.73	2.07	22.80			23.50
Music recording Room - per hour (includes technician, equipment and room hire)	<b>*</b>			Shared Benefit	90.91	9.09	100.00			103.00
Kitchen - per hour (minimum 3 hours)	<b>4</b>			Shared Benefit	20.73	2.07	22.80	21.35	5 2.14	23.50
Exclusive Use – per 12 hours - Staff Additional	✓			Shared Benefit	357.55	35.75	393.30	368.28	36.83	405.10
Court Hire – No lights required (per hour per court)	<b>4</b>			Shared Benefit	9.45	0.95	10.40			10.70
Court Hire – Lights required (per hour per court)	1			Shared Benefit	16.91	1.69	18.60			19.20

FEES AND CHARGES	Discretionary	Regulatory	GST Exempt	Pricing Principle		2014/15 Bu	udget		2015/16 B	udget
	·				14/15 Fee	GST	Total fee	15/16 Fee	GST	Total fee
Facility Rental - Opening Hours - Education Dept.										
	rand EOO/ of the on	mmuniturata fa	r facilities bired	during ashael hours						
In accordance with Council agreement the Education Department will be cha Facility Rental - Opening Hours - Community	rged 50% of the co	minumity rate 10	r iacililles filled (	during school nours.						
, , , ,										
A 20% discount will apply on community or concession facility bookings of 8 i	hours or greater pe	r day (excluding	Exclusive Hire)	. No discount applies to commen	ical bookings.					
Office Rentals (per m2)										
Commercial/Government	<b>*</b>			Shared Benefit	776.25	77.63	853.88	799.54	79.95	879.50
Funded Not for Profit	1			Public Benefit	388.13	38.81	426.94	399.77	39.98	439.80
Community (Unfunded)	<b>4</b>			Shared Benefit	207.00	20.70	227.70	213.21	21.32	234.50
SPINIFEX SPREE										
Site fee - Food Stallholder		1	1	Shared Benefit	216.00	-	216.00	216.00	-	216.00
Site fee - Regular Stallholder		1	1	Shared Benefit	216.00	-	216.00	216.00	-	216.00
Site fee - Local Food Stallholder - 25% discount		✓	1	Shared Benefit	162.00	-	162.00	162.00	-	162.00
Site fee - Local Regular Stallholder - 25% discount		✓	1	Shared Benefit	162.00	-	162.00	162.00	-	162.00
Community and Not for Profit Groups	✓			Public Benefit		Free			Free	
SOUTH HEDLAND TOWN CENTRE										
Town Centre Only - Not for Profit Community Groups (Limited power, stage not included)										
- half day (max 4 hours)	✓			Public Benefit	47.09	4.71	51.80	48.50	4.85	53.40
- full day (max 8 hours)	✓			Public Benefit	94.09	9.41	103.50	96.91	9.69	106.60
Town Centre Full Access - Not for Profit Community Groups (includes power,	stage and open s	pace)								
- half day (max 4 hours)	✓			Public Benefit	188.18	18.82	207.00	193.83	19.38	213.20
- full day (max 8 hours)	<b>✓</b>			Public Benefit	376.36	37.64	414.00	387.65	38.77	426.40
Town Centre Full Access - Commercial (includes power, stage and open spa	ce)									
- half day (max 4 hours)	, ,			Private Benefit	329.36	32.94	362.30	339.24	33.92	373.20
- full day (max 8 hours)	✓			Private Benefit	658.64	65.86	724.50		-	746.20
LIBRARY & INFORMATION SERVICES										
Printing / copying (A4) per page	<b>*</b>			Private Benefit	0.27	0.03	0.30	0.28	0.03	0.30
Printing / copying (A3) per page	<b>*</b>			Private Benefit	0.45	0.05	0.50	0.46	0.05	0.50
Photocopying from microfilm reader	<b>4</b>			Private Benefit	0.27	0.03	0.30	0.28	0.03	0.30
Library Bags	<b>*</b>			Private Benefit	3.73	0.37	4.10	3.84	0.38	4.20
Facsimile (maximum 5 pages including cover sheet)	<b>*</b>			Private Benefit	3.27	0.33	3.60	3.37	0.34	3.70
Facsimile - International (First page)	4			Private Benefit	5.45	0.55	6.00	5.61	0.56	6.20
Facsimile - International (per page after first)	<b>*</b>			Private Benefit	2.18	0.22	2.40	2.25	0.22	2.50
Scanning to email	1			Private Benefit	0.45	0.05	0.50	0.46	0.05	0.50
Laminating (A4) per page	1			Private Benefit	2.64	0.26	2.90	2.72	0.27	3.00
Laminating (A3) per page	<b>4</b>			Private Benefit	3.64	0.36	4.00	3.75	0.37	4.10
Administration Fee for Lost / Damaged Items (per item)		1	1	Private Benefit	12.60	-	12.60	12.60	-	12.60
Lost Membership Card Replacement		1	1	Private Benefit	2.55	-	2.55	2.55	-	2.60

FEES AND CHARGES	Discretionary	Regulatory	GST Exempt	Pricing Principle		2014/15 Bu	udget		2015/16 B	udget
1 = 20 / 11.0	,	,			14/15 Fee	GST	Total fee	15/16 Fee	GST	Total fee
Late Book Return (per member items 2 weeks over due)		1	✓	Private Benefit	2.55	-	2.55	2.55	-	2.60
Colour Print A4 (Public PC)	·			Private Benefit	0.91	0.09	1.00	0.94	0.09	1.00
Colour Print A3(Public PC)	✓			Private Benefit	2.00	0.20	2.20	2.06	0.21	2.30
Local Historical Collection Research - per hour (commercial users only)	<b>✓</b>			Private Benefit	25.45	2.55	28.00	26.21	2.62	28.80
Annual Book Club Membership Fee	✓			Private Benefit	23.64	2.36	26.00	24.35	2.43	26.80
Programs Workshops (External Facilitators):-										
- Adults - Level 1 - In house program/ offset material costs	<b>✓</b>			Private Benefit	19.09	1.91	21.00	19.66	1.97	21.60
- Adults - Level 2 - In house program with local facilitator	1			Private Benefit	28.18	2.82	31.00	29.03	2.90	31.90
- Adults - Level 3 - External facilitator	1			Private Benefit	47.27	4.73	52.00	48.69	4.87	53.60
- Adults - Level 4 - External facilitator and refreshments	1			Private Benefit	94.09	9.41	103.50	96.91	9.69	106.60
- Children - Level 1 - In house program/ offset material costs	✓			Private Benefit	5.45	0.55	6.00	5.61	0.56	6.20
- Children - Level 2 - In house program with local facilitator	1			Private Benefit	9.55	0.95	10.50	9.84	0.98	10.80
- Children - Level 3 - External facilitator	1			Private Benefit	14.09	1.41	15.50	14.51	1.45	16.00
- Children - Level 4 - External facilitator and refreshments	1			Private Benefit	18.64	1.86	20.50	19.20	1.92	21.10
	<b>✓</b>			B: 4 B 6	71.00	=				
Invigilation of Examination (max 3 hours)				Private Benefit	74.09	7.41	81.50	76.31	7.63	83.90
ENVIRONMENTAL HEALTH										
Trading in Public Places										
Application Fee	·		1	Private Benefit	57.00	-	57.00	58.71	-	59.00
1 Day Fee	4		1	Private Benefit	57.00	-	57.00	58.71	-	59.00
1 week or part thereof	<b>✓</b>		✓	Private Benefit	130.00	-	130.00	130.00	-	130.00
1 month or part thereof	1		✓	Private Benefit	260.00	-	260.00	260.00	-	260.00
1 year or part thereof	<b>✓</b>		✓	Private Benefit	642.00	-	642.00	950.00	-	950.00
Lodging Houses										
Lodging House Registration (includes Motels)		1	1	Private Benefit	200.00	-	200.00	200.00	-	200.00
Food Act 2008										
Notification Fee - high, medium & low risk		4	·	Private Benefit	58.00	-	58.00			
Notification Fee - Exempted Food Premises, Not for Profit & Community Groups		1		Public Benefit		No Fe	e		No Fe	e
Огоира										
Registered Premises Assessment Fee										
High Risk (2 assessments per year)		<b>*</b>	1	Private Benefit	461.00	-	461.00	461.00	-	461.00
Medium Risk (2 assessments per year)		1	1	Private Benefit	461.00	-	461.00	461.00	-	461.00
Low Risk (1 assessment per year)		✓	1	Private Benefit	233.00	-	233.00	233.00	-	233.00
Very Low Risk		✓	1	Public Benefit			No Fee	-	_	No Fee
Second & Subsequent Re-Assessment (fee per hour)		1	1	Private Benefit	104.00	-	104.00	104.00	-	104.00
Transfer Fee		✓	✓	Private Benefit	58.00	-	58.00	59.74	-	60.00

FEES AND CHARGES	Discretionary	Regulatory	GST Exempt	Pricing Principle		2014/15 Bu	dget		2015/16 Bu	dget
I LES AND CHARGES	Discretionary	Regulatory	GOT Exempt	Thomg Timospie	14/15 Fee	GST	Total fee	15/16 Fee	GST	Total fee
Application Fee - Construct & Establish a Food Premises (s110	(3)) & IncludesN	otification Fe	е		<u>.</u>					
Supplementary Fees Based on Fee for Service (LG Act 1995 Part 6 Div 5 S	ub 2)									
- first hour		<b>1</b>	<b>/</b>	Private Benefit	188.20	-	188.20	188.20	-	188.20
- each hour thereafter		<b>✓</b>	/	Private Benefit	94.10	-	94.10	94.10	-	94.10
										94.10
Assessing Lodging House Floor Plans										
Research Fee – Research required above normal service										
- first hour		1	1	Private Benefit	118.20	-	118.20	118.20	_	118.20
- each hour thereafter		<b>√</b>	1	Private Benefit	94.10	_	94.10	94.10		94.10
		· ·	· /							
Holiday Chalets and Cabins per unit			1	Private Benefit	18.80	-	18.80	18.80		18.80
Private Water/Food Sampling Requested for Analysis (Lab analysis not incl	uded, sample inspe					1			,	
- first hour		✓		Private Benefit	188.18		207.00	188.18		207.00
- each hour thereafter		1		Private Benefit	94.55	9.45	104.00	94.55		104.00
Temporary Accommodation Application Fee		<b>1</b>	1	Private Benefit	178.80	-	178.80	178.80	-	178.80
Noise Approvals										
Application Fee for a Noise Management Plan		1	<b>✓</b>	Private Benefit	500.00	-	500.00	500.00	-	500.00
Application Fee - Regulation 18 Noise Approvals for Events - If received more than 60 days from date of event		<b>✓</b>	~	Private Benefit	1,000.00	-	1,000.00	1,000.00	-	1,000.00
Application Fee - Regulation 18 Noise Approvals for Events - If received between 21 and 59 days from date of event		<b>*</b>	·	Private Benefit	1,250.00	-	1,250.00	1,250.00	-	1,250.00
Application Fee - Regulation 18 Noise Approvals for Events - If received less than 21 days from date of event		4	<b>✓</b>	Private Benefit	1,500.00	-	1,500.00	1,500.00	-	1,500.00
The CEO has delegation to waive fee for charitable organisations										
Certificates										
Liquor Act Certification Section 39										
- first hour		1	1	Private Benefit	188.20	-	188.20	188.20	-	188.20
- each hour thereafter		1	1	Private Benefit	94.10	-	94.10	94.10	-	94.10
Gaming Act Certification Section 50 (1)		1						-		
- first hour		1	1	Private Benefit	188.20	-	188.20	188.20	-	188.20
- each hour thereafter		✓	<b>✓</b>	Private Benefit	94.10	-	94.10	94.10	-	94.10
Local Government Report Fee (Septic tank applications to Dept of Heal	  th)									
Local government report fee		1	1	Private Benefit	106.30	-	106.30	106.30	-	106.30
Private Works										
Environmental Health Officer requested to do works (e.g. special sampling for	or other companies		ment)	B	105 :-	40.5-		40	10.5	
- first hour - each hour thereafter		<b>✓</b>		Private Benefit Private Benefit	188.18	18.82	207.00	188.18 94.55		207.00
- each nour trierealter		*		Private Benefit	94.55	9.45	104.00	94.55	9.45	104.00
Asbestos Sampling										
Take asbestos sample and have analysed and supply report (does not inclu	de analysis costs)									
- first hour	1			Private Benefit	283.64	28.36	312.00	283.64	28.36	312.00

FEES AND CHARGES	Discretionary	Regulatory	GST Exempt	Pricing Principle	2014/15 B	udget		2015/16 B	udget
			·		14/15 Fee GST	Total fee	15/16 Fee	GST	Total fee
- each hour thereafter	✓			Private Benefit	94.55 9.45	104.00	94.55	9.45	104.00
BUILDING SERVICES									
Buildings Approvals List (Orders & Requisitions) Desktop (10 days)	✓		<b>*</b>	Private Benefit	300.00 -	300.00	300.00	-	300.00
Premium Property Enquiry (Residential) - includes building approvals list, site inspection and report. (External inspection only)(10 days)	✓		<b>✓</b>	Private Benefit	560.00 -	560.00	560.00	-	560.00
Fast track Premium Property Enquiry (Residential) -includes building approvals list, site inspection and report.(External inspection only)(5 days)	✓		·	Private Benefit	720.00 -	720.00	720.00	-	720.00
Premium Property Enquiry (Commercial & Industrial) - includes building approvals list, site inspection and report. (External inspection only)(10 days)	✓		1	Private Benefit	683.00 -	683.00	683.00	-	683.00
Fast track Premium Property Enquiry (Commercial & Industrial) - includes building approvals list, site inspection and report. (External inspection only)(5 days)	<b>4</b>		1	Private Benefit	1,025.00 -	1,025.00	1,025.00	-	1,025.00
Search fee for approved building plans (per property)	✓		✓	Private Benefit	300.00 -	300.00	300.00	-	300.00
Change of Builder after Building Permit has been issued (permit only)	✓		<b>*</b>	Private Benefit	200.00 -	200.00	200.00	-	200.00
Change of Builder after Building Permit has been issued (permit and plans)	✓		·	Private Benefit	500.00 -	500.00	500.00	-	500.00
Copy of documents: Home Indemnity Insurance, Building Permit, Building Order etc	<b>*</b>		<b>✓</b>	Private Benefit	62.00 -	62.00	62.00	-	62.00
Building reports per hr min 1 hr(weekly or monthly)	✓		✓	Private Benefit	100.00 -	100.00	100.00	-	100.00
Fast track general building enquiries (5 days instead of 10)	✓		1	Private Benefit	150.00 -	150.00	150.00	-	150.00
Fast track building applications (half of stat time)	1		1	Private Benefit	440.00 -	440.00	440.00	-	440.00
Electronic lodgement (by arrangement) Uncertified applications	✓		1	Private Benefit	50.00 -	50.00	50.00	-	50.00
Electronic lodgement (by arrangement) Certified applications	4		1	Private Benefit	150.00 -	150.00	150.00	-	150.00
Electronic lodgement (by arrangement) strata, occupancy, demo and BAC	✓		1	Private Benefit	100.00 -	100.00	100.00	-	100.00
Inspection Fees									
Swimming Pool Inspections Fee (incl re-inspection) (This fee will be included on the Rates Notice and collected over a four year period at \$55 per annum for all properties with private swimming pools)		*	1	Private Benefit	220.00 -	220.00	220.00	-	220.00
- Class 1a, 10a, 10b and 10c (building / unit / structure etc) per inspection		1	1	Private Benefit	200.00 -	200.00	200.00	-	200.00
- Class 1b and 2 to 9 inclusive (building / unit / structure etc) per inspection		<b>✓</b>	4	Private Benefit	300.00 -	300.00	300.00	-	300.00
Local Government Approval of Battery Powered Smoke Alarms (GST Inclusive)		<b>✓</b>		Private Benefit	181.82 18.18	200.00	158.55	15.85	174.40
Certification									
Certificate of Design Compliance (GST inclusive) based on Estimated Va	alue ofConstruction	on (EVC)							
- \$0 - \$1,000,000 (minimum charge (\$1,155.00)	4			Private Benefit	0.33% E min \$11			0.33% E min \$11	

FEES AND CHARGES	Discretionary	Regulatory	GST Exempt	Pricing Principle	2	014/15 B	udget		2015/16 B	udget
, 220 / 410 0 / 1/4 (0.20	,				14/15 Fee (	SST	Total fee	15/16 Fee	GST	Total fee
- \$1,000,0001 to \$2,500,000	1			Private Benefit	\$3300.00 first 1	mil plus ( up to 2.5mi		\$3300.00 first	1mil plus 0 up to 2.5mi	
- \$2,500,001 and over	<b>✓</b>			Private Benefit	\$5775.00 plus 0	.099% of	EVC less \$2,500,000	\$5775.00 plus	0.099% of	EVC less \$2,500,000
Out III and a Committee of the Committee										
Certificate of Construction Compliance Buildings over 2000m <sup>2</sup> - when a Certificate of Design Compliance has been issued by ToPH for the										
same specific building work	✓			Private Benefit	863.64	86.36	950.00	863.64	86.36	950.00
<ul> <li>when a Certificate of Design Compliance for the works has been issued by a Private Certifier</li> </ul>	1			Private Benefit	1,363.64	136.36	1,500.00	1363.64	136.36	1,500.00
Certificate of Construction Compliance building up to 2000m <sup>2</sup>	·									
- when a Certificate of Design Compliance has been issued by ToPH for the same specific building work	1			Private Benefit	549.45	54.95	604.40	549.45	54.95	604.40
<ul> <li>when a Certificate of Design Compliance for the works has been issued by a Private Certifier</li> </ul>	·			Private Benefit	863.64	86.36	950.00	863.64	86.36	950.00
Unauthorised Works										
Certificate of Building Compliance Unauthorised building works purpose based on Estimated Value of Construction (EVC) - Class 1a, 10a, 10b and 10c (building / unit / structure etc) per inspection	1			Private Benefit	\$	220 + CD	C fee		\$220 + CD	C fee
Certificate of Building Compliance Unauthorised building works purpose based on Estimated Value of Construction (EVC) - Class 1b and 2 to 9 inclusive (building / unit / structure etc) per inspection	1			Private Benefit	\$	300 + CD	C fee		\$300 + CD	C fee
Certificate of Building Compliance Unauthorised swimming pools Includes one inspection	1			Private Benefit	472.73	47.27	520.00	472.73	47.27	520.00
Certificate of Building Compliance (GST Inclusive) Formalise existing b	 uildingworks purp	oose								
Certificate of Building Compliance (GST inclusive) Strata Purposes	1			Private Benefit	\$460 + \$8	0 for any	additional unit	\$460 + \$	880 for any	additional unit
Fast Tracking Fee for the following non-legislated building fees:- i) Certificate of Design Compliance ii) Certificate of Construction Compliance iii) Certificate of Building Compliance	1			Private Benefit	Cost of	applicat 50%	ion fee plus	Cost	of applicati	on fee plus
Professional Consultancy (GST Inclusive) per hour										
- Manager Development Services	1			Private Benefit	272.73	27.27	300.00	272.73	27.27	300.00
- Senior Building Surveyor	1			Private Benefit	227.27	22.73	250.00	227.27	22.73	250.00
- Building Surveyor	1			Private Benefit	181.82	18.18	200.00	181.82	18.18	200.00
General Administration Fee	1			Private Benefit	90.91	9.09	100.00	90.91	9.09	100.00
BRB & BCITF								oborgod oo a a	roontogs =	construction value
BCITF										construction value
DOM	I				T T		I	charged as a pe	Joennaye U	construction value

FEES AND CHARGES	Discretionary	Regulatory	GST Exempt	Pricing Principle		2014/15 Bu	udget		2015/16 B	udget
I ELO AND OTTANOES	Districtionary	regulatory	COT Exempt	r riollig i illiolpic	14/15 Fee	GST	Total fee	15/16 Fee	GST	Total fee
PLANNING SERVICES										
Copies of Planning Scheme	1		✓	Private Benefit	99.40	-	99.40	102.38	-	102.40
Copies of approved plans / permit (10 days)	<b>✓</b>		1	Private Benefit	99.40	-	99.40	99.40	-	99.40
E-planning Fee (restricted to pre-arranged applications)		4	1	Private Benefit	155.30	-	155.30		No cha	rge
Fastrack Fee (approved plans & orders 5 days)	1		1	Private Benefit	150.00	-	150.00	154.50	-	154.50
Subdivision reinspection fee Where a developer has advised that subdivision works are complete, but are found on first inspection to be incomplete and a reinspection is required		*	4	Private Benefit	108.50	-	108.50		No cha	ge
Development Assessment Group (DAG)	1		1	Private Benefit	271.20	-	271.20	279.34	-	279.30
General Administration Fee		4	1	Private Benefit	100.00	-	100.00		No cha	ge
Written Planning Advice	✓		✓	Private Benefit				73.00		73.00
Subdivision Supervision and inspection Fee		✓		Private Benefit						1.5% of the contrac
Development Assessment Panel Applications where the estimated co	st of developmen	nt is:								price
(a) not less than \$2 million and less than \$7 million		✓	<b>✓</b>	Private Benefit				3503.00		3,503.00
(b) not less than \$7 million and less than \$10 million		✓	✓	Private Benefit				5409.00		5,409.00
c) not less than \$10 million and less than \$12.5 million		✓	✓	Private Benefit				5885.00		5,885.00
(d) not less than \$12.5 million and less than \$15 million		✓	✓	Private Benefit				6,053.00		6,053.00
e) not less than \$15 million and less than \$17.5 million		1	✓	Private Benefit				6,221.00		6,221.00
(f) not less than \$17.5 million and less than \$20 million		1	✓	Private Benefit				6390.00		6,390.00
(g) \$20 million or more		✓	1	Private Benefit				6557.00		6,557.00
An application under regulation 17 (amendment to Development Assessment Panel Application.		4	<b>✓</b>	Private Benefit				150.00		150.00
Professional Consultancy (GST Inclusive) per hour										
- Manager Development Services	1			Private Benefit	272.73	27.27	300.00		No cha	rge
- Senior Planning Officer	1			Private Benefit	227.27	22.73	250.00		No cha	rge
- Planning Officer	1			Private Benefit	181.82	18.18	200.00		No cha	rge
- Lands and Tech Officer	1			Private Benefit	181.82	18.18	200.00		No cha	ge
Town Planning										
Minor Amendments to Development Application, including conditions \$300. (Major amendment is 50% of original DA fee with a minimum charge of \$300)		1	~	Private Benefit	200.00	-	200.00	300.00	-	300.00
Application for Extension of Time (Charge for first application and per request). (Second application 50% \$50 of original application fee, with a mimum of \$206.00)		✓	<b>✓</b>	Private Benefit	200.00	-	200.00	206.00	-	206.00
Clearance of Planning related Conditions (Charge is per request)		4	1	Private Benefit	336.30	-	336.30	150.00	-	150.00
Section 40 Certificate - Liquor License (Charge is per request)		<b>√</b>	1	Private Benefit	336.30	_	336.30	73.00	-	73.00

FEES AND CHARGES	Discretionary	Regulatory	GST Exempt	Pricing Principle		2014/15 B	udget		2015/16 Bu	ıdget
1		. <b>.</b> ,			14/15 Fee	GST	Total fee	15/16 Fee	GST	Total fee
Returning of incomplete applications		✓	*	Private Benefit	50.00	-	50.00		No char	ge
Refund 50% applicable only if no prelim assessment done \$0 if prelim assessment done		4		Private Benefit				-		-
Section 70A / Restrictive Covenant Request (Charge is per request includes landgate lodgement (\$164) and clearance conditions)	*			Private Benefit	418.18	41.82	460.00	430.00	43.00	473.00
Section 70A / Restrictive Covenant Request (incorrect submissions requiring resubmission)		✓		Private Benefit	152.73	15.27	168.00	)	No char	је
Scheme Amendments/Development Plan										
Scheme Amendments (estimate of hours spent and total fee calculated in accordance with Regulation 48 of the <i>Planning and Development Regulations</i> 2009)		~	~	Private Benefit	10,162.15	-	10,162.15		No char	ge
Request for adoption of Development Plans and Detailed Area Plans or variations thereto.		1	*	Private Benefit	2,563.20	-	2,563.20		No char	ge
Amended Scheme Amendments/Development Plans		✓	1	Private Benefit		-	50% of original fee	•	No char	ge
Lands Administration / Geographic names										
Road and / or Pedestrian Accessway closure (Charge per request)		1	<b>✓</b>	Private Benefit	1,305.70	-	1,305.70	1,305.70	-	1,305.70
Lands admin matter requiring OCM consideration (i.e street naming, numbering)		✓	<b>~</b>	Private Benefit	396.80	-	396.80		No char	ge
Use of spoilbank request										
Use of spoilbank per day (toward dune restoration)	1			Private Benefit	1,363.64	136.36	1,500.00	1404.55	140.45	1,545.00
Advertising										
On-site		1	1	Shared Benefit	615.10	_	615.10	450.00	-	450.00
Newspaper		1	1	Shared Benefit	697.50	-	697.50		-	300.00
External Referrals										
0 - 50 letters		1	1	Shared Benefit	238.70		238.70	1	No char	70
51 - 100 letters		·	· /	Shared Benefit	359.90	_	359.90		No char	
101 - 500 letters		· ·	1	Shared Benefit	596.60		596.60	-	No char	
501 + letters		·	1	Shared Benefit	1,204.00	-	1,204.00		No char	
LEASING										
Annual Community Lease fee for occupation of Town property	✓			Private Benefit				2,500.00	250.00	2,750.00
DANICED SEDVICES										
RANGER SERVICES										
Registration Unsterilised dog- 1 year		✓	<b>✓</b>	Public Benefit	1	<del>                                     </del>		50.00		50.00
Unsterilised dog- 3 year		· ·	· ·	Public Benefit				120.00		120.00
Unsterilised dog- 5 year Unsterilised dog- Lifetime		· ·	· /	Public Benefit		1		250.00		250.00
•		· ·	· ·	Public Benefit		<del>                                     </del>		20.00		20.00
Sterilised dog- 1 year Sterilised dog- 3 year		<b>✓</b>	<b>✓</b>	Public Benefit				42.50		42.50
Sterilised dog- 5 year Sterilised dog- Lifetime		· ·	· /	Public Benefit				100.00	1	100.00

FEES AND CHARGES	Discretionary	Regulatory	GST Exempt	Pricing Principle	20	014/15 Bı	udget		2015/16 Bu	udget
	•		·		14/15 Fee G	ST	Total fee	15/16 Fee	GST	Total fee
Sterilised cat- 1 year		✓	1	Public Benefit				20.00	-	20.00
Sterilised cat- 3 year		✓	1	Public Benefit				42.50	-	42.50
Sterilised cat- Lifetime		✓	1	Public Benefit				100.00	-	100.00
Cat breeder- 1 year		·	1	Public Benefit				100.00	-	100.00
Seizure and impounding of a dog - Unregistered	1		1	Private Benefit	135.00	-	135.00	139.00	-	139.00
Seizure and impounding of a dog – second or subsequent impoundment	1		1	Private Benefit	145.00	-	145.00	150.00	-	150.00
Seizure and impounding of a registered dog (poundable)	✓		✓	Private Benefit	78.00	-	78.00	80.50	-	80.50
Maintenance of dog in pound (pay per day or part thereof) – sustenance- (keep fees)	1		1	Private Benefit	21.00	-	21.00	22.00	-	22.00
Maintenance of cat/kitten in pound (pay per day or part thereof) – sustenance	✓		~	Private Benefit	11.00	-	11.00	11.50	-	11.50
Seizure and return of dog without impounding	✓		✓	Private Benefit	78.00	-	78.00	80.50	-	80.50
Return of a dog impounded outside normal hours	✓		1	Private Benefit	207.00	-	207.00	213.50	-	213.50
Surrender of a puppy per dog	1		1	Private Benefit	21.00	-	21.00	25.00	-	25.00
Surrender of a Dog	1		1	Private Benefit	42.00	-	42.00	43.50	-	43.50
Surrender of cat/kitten	✓		1	Private Benefit	16.00	-	16.00	25.00	-	25.00
Seizure and impounding of a cat / kitten	<b>✓</b>		1	Private Benefit	60.00	-	60.00	62.00	-	62.00
Microchipping of a Dog or Cat	1		1	Private Benefit	47.00	-	47.00	49.00	-	49.00
Replacement Dog or Cat Registration Tag	1		1	Private Benefit	3.00		3.00	4.00	-	4.00
Application to keep more than two Dogs	1		1	Private Benefit	156.00	-	156.00	161.00	-	161.00
Licence to keep an approved kennel	1		1	Private Benefit	200.00	-	200.00	206.00	-	206.00
Renewal of a licence to keep an approved kennel	1		1	Private Benefit	100.00	-	100.00	103.00	-	103.00
Deposit Dog Anti Barking Collar	1		1	Private Benefit	130.00	-	130.00	134.00	-	134.00
Hire of Dog Anti Barking Collar – per fortnight	1			Private Benefit	20.00	1.00	21.00	22.00	-	22.00
Impound Fees										
Impound Fees Chargeable by Ranger after 06:00am and before 18:00pm	<b>✓</b>		<b>✓</b>	Private Benefit	180.00	-	180.00	180.00	-	180.00
Impound Fees Chargeable by Ranger after 18:00pm and before 06:00am	<b>*</b>		1	Private Benefit	200.00	-	200.00	200.00	-	200.00
Poundage Fees for Cattle Impounded										
- first 24 hours	✓		✓	Private Benefit	16.00	-	16.00	16.00	-	16.00
- each 24 hours or part thereafter	1		1	Private Benefit	5.00	-	5.00	5.00	-	5.00
Sustenance for Cattle Impounded each 24 hours or part thereafter	1		1	Private Benefit	5.00	-	5.00	5.00	-	5.00
impound, Poundage, Sustenance fees for suckling animal under the age of 6 months running with its mother	1		1	Public Benefit			Free			Free
Traps										
Vermin Trap - Hire (per fortnight or part thereof)	1			Private Benefit	14.55	1.45	16.00	22.73	2.27	25.00
- Bond	<b>✓</b>		1	Private Benefit	115.00	-	115.00	119.00	-	119.00
Vermin Trap Replacement Fee	✓			Private Benefit	122.73	12.27	135.00	126.36	12.64	139.00

FEES AND CHARGES	Discretionary	Regulatory	GST Exempt	Pricing Principle		2014/15 Bu	ıdget		dget	
1 220 / 41.5 0 1 / 41.0 2 0	,				14/15 Fee	GST	Total fee	15/16 Fee	GST	Total fee
Dog Trap – Hire (per day)	1			Private Benefit	122.73	12.27	135.00	126.36	12.64	139.00
- Bond		1	1	Private Benefit	130.00	-	130.00	134.00	-	134.00
Dog Trap Replacement Fee	1			Private Benefit	545.45	54.55	600.00	561.82	56.18	618.00
Dangerous / Restricted Dog collars	1			Private Benefit	42.73	4.27	47.00	43.64	4.36	48.00
Dangerous / Restricted Breed Dog Signs	1			Private Benefit	28.18	2.82	31.00	29.09	2.91	32.00
Abandoned Vehicles										
Towing Charge										
- Light Vehicle	1		1	Private Benefit	141.10	-	141.10	145.50	-	145.50
- Burnt out Vehicle	✓		1	Private Benefit	235.25	-	235.25	242.00	-	242.00
- Bus	✓		✓	Private Benefit	611.60	-	611.60	630.00	-	630.00
- Truck	4		✓	Private Benefit	611.60	-	611.60	630.00	-	630.00
Storage of impounded vehicle (per month or part thereof)	✓		✓	Private Benefit	141.15	-	141.15	145.50	-	145.50
Administrative Maintenance	✓		<b>✓</b>	Private Benefit	32.95	-	32.95	34.00	-	34.00
Shopping Trolleys										
Release of Impounded Shopping Trolleys	✓		1	Private Benefit	32.95	-	32.95	34.00	-	34.00
Trespassing Livestock										
Trespass in enclosed growing crop of any kind, or enclosure from with the cro	l op has not been rei	moved or in an e	enclosed public of	emetery or sanitary site						
- Entire horses, mares, geldings, bulls, oxen, steers, heifers, calves, asses, mules, or camels (per head)		<b>✓</b>	·	Private Benefit	200.00	-	200.00	200.00	-	200.00
- Pigs of any description (per head)		✓	1	Private Benefit	200.00	-	200.00	200.00	-	200.00
- Sheep of any description (per head)		1	1	Private Benefit	180.00	-	180.00	180.00	-	180.00
- Goats (per head)		1	1	Private Benefit	180.00	-	180.00	180.00	-	180.00
Trespass in an unenclosed paddock or meadow of grass or of stubble										
- Entire horses, mares, geldings, bulls, oxen, steers, heifers, calves, asses, mules, or camels (per head)		4	1	Private Benefit	200.00	-	200.00	200.00	-	200.00
- Pigs of any description (per head)		✓	✓	Private Benefit	200.00	-	200.00	200.00	-	200.00
- Sheep of any description (per head)		✓	✓	Private Benefit	180.00	-	180.00	180.00	-	180.00
- Goats (per head)		✓	✓	Private Benefit	180.00	-	180.00	180.00	-	180.00
Trespass in other enclosed land		1	1	Private Benefit				-		
<ul> <li>Entire horses, mares, geldings, bulls, oxen, steers, heifers, calves, asses, mules, or camels (per head)</li> </ul>		4	1	Private Benefit	200.00	-	200.00	200.00	-	200.00
- Pigs of any description (per head)		✓	✓	Private Benefit	200.00	-	200.00	200.00	-	200.00
- Sheep of any description (per head)		1	4	Private Benefit	180.00	-	180.00	180.00	-	180.00
- Goats (per head)		1	1	Private Benefit	180.00	-	180.00	180.00	-	180.00
Trespass in other unenclosed land										
- Entire horses, mares, geldings, bulls, oxen, steers, heifers, calves, asses, mules, or camels (per head)		4	<b>✓</b>	Private Benefit	200.00	-	200.00	200.00	-	200.00

FEES AND CHARGES	Discretionary	Regulatory	GST Exempt	Pricing Principle	20	14/15 Bu	ıdget		2015/16 Budget		
					14/15 Fee GS	ST	Total fee	15/16 Fee	GST	Total fee	
- Pigs of any description (per head)		1	✓	Private Benefit	200.00	-	200.00	200.00	-	200.00	
- Sheep of any description (per head)		1	1	Private Benefit	180.00	-	180.00	180.00	-	180.00	
- Goats (per head)		1	1	Private Benefit	180.00	_	180.00	180.00	_	180.00	
Code (por ricad)		,		1 IIVate Belleiit	100.00		100.00	100.00		100.00	
ENGINEERING SERVICES		ı						1			
Engineering Private Works are not included											
Private Works (per hour)											
Administration Charge per invoice - all works	<b>✓</b>			Private Benefit	144.91	14.49	159.40			164.20	
- Front end loader	<b>✓</b>			Private Benefit	181.09	18.11	199.20			205.20	
- Tip truck - 10m3	<b>✓</b>			Private Benefit	144.91	14.49	159.40		14.93	164.20	
- Tip Truck - 6m3	· ·			Private Benefit	124.18	12.42	136.60		12.79	140.70	
- Tip Truck - 3m3	<b>✓</b>			Private Benefit	103.45	10.35	113.80			117.20	
- Street sweeper (large)	<b>✓</b>			Private Benefit	217.36	21.74	239.10			246.30	
- Street sweeper (small)	· ·			Private Benefit	155.27	15.53	170.80			175.90	
- Road patching maintenance truck plus materials	· ·			Private Benefit	196.64	19.66	216.30			222.80	
- Sign Truck (plus materials)	<b>✓</b>			Private Benefit	124.18	12.42	136.60		12.79	140.70	
- Water Truck (large)	<b>✓</b>			Private Benefit	165.64	16.56	182.20		17.06	187.70	
- Water Truck (small)	· ·			Private Benefit	124.18	12.42	136.60		12.79	140.70	
- Tractor	<b>✓</b>			Private Benefit	144.91	14.49	159.40			164.20	
- Tractor and slasher	<b>✓</b>			Private Benefit	176.00	17.60	193.60			199.40	
- Tractor and mower	<b>✓</b>			Private Benefit	165.64	16.56	182.20		17.06	187.70	
- Grader	<b>✓</b>			Private Benefit	238.09	23.81	261.90		24.52	269.80	
- Backhoe	<b>✓</b>			Private Benefit	165.64	16.56	182.20		17.06	187.70	
- Positrack (Includes attachments)	· ·			Private Benefit	134.55	13.45	148.00			152.40	
- Toolcat (includes attachments)	<del>-</del>			Private Benefit	134.55	13.45	148.00			152.40	
- Landfill Compactor Unit	· ·			Private Benefit	299.00	29.90	328.90			338.80	
- Excavator	· ·			Private Benefit	196.64 289.82	19.66 28.98	216.30		29.85	222.80 328.40	
- Track Loader	· ·			Private Benefit  Private Benefit	196.64	19.66	318.80 216.30			328.40 222.80	
- One Arm Rubbish Truck (Large) - Rear Loader Rubbish Truck (Large)				Private Benefit	196.64	19.66	216.30			222.80	
- Rear Loader Rubbish Truck (Large)	· ·			Private Benefit	144.91	14.49	159.40			164.20	
- Mowers with Catchers	· ·			Private Benefit	124.18	12.42	136.60		12.79	140.70	
- Out Front Ride on Mower	· ·			Private Benefit	93.18	9.32	102.50			105.60	
- Small ride on Mower	· ·		<del> </del>	Private Benefit	67.27	6.73	74.00			76.20	
- Mulcher	· ·			Private Benefit	170.82	17.08	187.90			193.50	
- SAM Sign	· ·		<del>                                     </del>	Private Benefit	113.82	11.38	125.20			129.00	
- Trailer Box	· ·			Private Benefit	10.36	1.04	11.40		1.07	11.70	
- Trailer Large Car	· ·			Private Benefit	20.73	2.07	22.80			23.50	
- Trailer Heavy Plant	· ·			Private Benefit	36.27	3.63	39.90			41.10	
- Spray Unit excluding chemicals	· /			Private Benefit	67.27	6.73	74.00			76.20	
- Sanitisation / Graffiti Vehicle (plus Chemicals at cost price at time of purchase)	<b>✓</b>			Private Benefit	124.18	12.42	136.60		12.79	140.70	
- Irrigation Vehicle (plus Parts at cost price at time of purchase)	· /		<del>                                     </del>	Private Benefit	124.18	12.42	136.60	127.91	12.79	140.70	
- 4x4 Ute (per day)	· ·		<del>                                     </del>	Private Benefit	124.20	12.42	136.62	127.91		140.70	
- 4x4 Ute (per hour)	· ·			Private Benefit	87.97	8.80	96.77	90.61	9.06	99.70	
- 2x4 Ute (per day)	· ·		<del>                                     </del>	Private Benefit	105.38	10.54	115.92			119.40	
- 2x4 Ute (per day)	· ·		<del>                                     </del>	Private Benefit	72.45	7.25	79.70			82.10	
- Small Sedan (per hour)	· ·	1	+	Private Benefit	56.91	5.69	62.60			64.50	

FEES AND CHARGES	Discretionary	Regulatory	GST Exempt	Pricing Principle		2014/15 Bu	udget		ıdget	
1 22 7 11 2 5 1 1 1 1 2 2	,	,,,,,,,,,,,,,,,,,,,,,,,,,,,,,,,,,,,,,,,			14/15 Fee	GST	Total fee	15/16 Fee	GST	Total fee
- Large Sedan (per hour)	✓			Private Benefit	67.27	6.73	74.00	69.29	6.93	76.20
Note: All plant hire rates include operator labour costs as plant will not be a	dry hire. Rates for v	vet plant hire are	for normal time	only. Rates will be grossed up o	uring over-time ho	ours at the a	pplicable rate.			
Labour	<b>✓</b>			Private Benefit	72.73	7.27	80.00	74.91	7.49	82.40
Supervisor	1			Private Benefit	123.64	12.36	136.00	127.35		140.10
Labout T1.5 (as per EBA)	1			Private Benefit	109.09	10.91	120.00	112.36	11.24	123.60
Labout T2.0 (as per EBA)	1			Private Benefit	145.45	14.55	160.00	149.81	14.98	164.80
Materials - at cost including freight + 20%	1			Private Benefit						
Materials										
Plants - Town of Port Hedland Nursery										
Tube Stock	1			Private Benefit	1.82	0.18	2.00	1.87	0.19	2.10
140mm Pot	1			Private Benefit	4.55	0.45	5.00	4.69	0.47	5.20
5 Litre Pot	1			Private Benefit	8.18	0.82	9.00	9.09	0.91	10.00
10 Litre Pot	1			Private Benefit	18.18	1.82	20.00	18.73	1.87	20.60
20 Litre Pot	1			Private Benefit	-	-	-	27.27	2.73	30.00
30 Litre Pot	✓			Private Benefit	36.36	3.64	40.00	37.45	3.75	41.20
45 Litre Pot	✓			Private Benefit	127.27	12.73	140.00	131.09	13.11	144.20
Semi Mature trees (1.5- 2m)	1			Private Benefit				68.18	6.82	75.00
Mature Trees (2m plus)	1			Private Benefit				136.36	13.64	150.00
Mulch (per cubic metre)				Private Benefit				163.64	16.36	180.00
Nursery Trays - Non-return	1			Private Benefit	1.82	0.18	2.00	1.87	0.19	2.10
Water										
Water (ex standpipe) (per kilolitre) plus administration fee per invoice		·	1	Private Benefit	3.00	-	3.00	3.00	-	3.00
Note: This charge is cost recovery (including the implementation of a new sw	vipe card system) p	lus administratio	n. Water billed i	monthly.						
Standpipe Key or Swipe Card Deposit	✓			Private Benefit	50.00	-	50.00	45.45	4.55	50.00
Replacement Standpipe Key or Swipe Card	<b>/</b>			Private Benefit	10.91	1.09	12.00	11.24	1.12	12.40
TECHNICAL SERVICES										
General Administration Fee	· ·			Private Benefit				54.55	5.45	60.00
Crossover Application Fee	· ·			Private Benefit				300.00		330.00
Traffic Count Information Fee	· ·			Private Benefit				54.55		60.00
Traffic Count Setup Fee	· ·			Private Benefit				309.09		340.00
Bond Adminstration Fee	· ·			Private Benefit				109.09		120.00
RAV Approval Fee (Existing Network)	· ·			Private Benefit				118.18		130.00
RAV Approval Fee (New Network) (Additional fees will be charged for assessments outside of 100km radius from Civic Centre)	·			Private Benefit				236.36		260.00
Undertaking Works within Road Reserve Fee	1			Private Benefit				300.00	30.00	330.00
Signage Approval Fee	·			Private Benefit				118.18	11.82	130.00
Inspection Fee- per hour	4			Private Benefit				68.18	6.82	75.00
Research Fee- per hour of part thereof (15min blocks)	4			Private Benefit				68.18	6.82	75.00

FEES AND CHARGES	Discretionary	Regulatory	GST Exempt	Pricing Principle		2014/15 Bu	udget		2015/16 Budget		
1-10/100 01111000					14/15 Fee	GST	Total fee	15/16 Fee	GST	Total fee	
Development Supervision Fee (Civil) Percentage of contract value	~			Private Benefit						1.50%	
Development Supervision Fee (Landscaping) Percentage of contract value	~			Private Benefit						1.50%	
Unsealed Road Maintenance Contribution	1			Private Benefit				0.20	0.02	0.22	
Design Service Fee- per hour	✓			Private Benefit				72.36	7.24	79.60	
Project Management Fee- per hour	✓			Private Benefit				72.36	7.24	79.60	
Verge Bond (kerb, basic treatment)- per m <sup>2</sup>	<b>✓</b>			Private Benefit				250.00	25.00	275.00	
Verge Bond (kerb, landscaped treatment) - per m <sup>2</sup>	✓			Private Benefit				400.00	40.00	440.00	
Additional Bond including Footpaths	1			Private Benefit				200.00	20.00	220.00	
Other Bonds- to be negotiated for each situation	1			Private Benefit							
CEMETERY FEES		1	T						T		
On application to hold a funeral, the following fees shall be payable in advan	nce										
Grave Site Digging											
Digging grave to 1.8m deep – Adults	1			Private Benefit	724.55	72.45	797.00	1,000.00	100.00	1,100.00	
Digging grave to 1.2m deep – child under 5 years	✓			Private Benefit	621.00	62.10	683.10	818.18	81.82	900.00	
Issues of Grant of Right of Burial											
Certificate and Registration		<b>✓</b>	<b>✓</b>	Private Benefit	77.65	-	77.65	77.65	-	77.65	
Plot Fee											
Land for grave 2.75 x 1.5m where directed		1		Private Benefit	51.73	5.17	56.90	51.73	5.17	56.90	
Land for grave 2.75 x 3m where directed		4		Private Benefit	93.18	9.32	102.50	93.18	9.32	102.50	
Land for grave 2.75 x 1.5m selected by applicant		4		Private Benefit	103.55	10.35	113.90	103.55	10.35	113.90	
Land for grave 2.75 x 3m selected by applicant		1		Private Benefit	124.18	12.42	136.60	124.18	12.42	136.60	
For Sinking Any Grave beyond 1.8m  For each additional 0.3m or part thereof		1		Private Benefit	67.27	6.73	74.00	67.27	6.73	74.00	
Tor cach additional control part thereof		,		FIIVALE DELICIIL	01.21	0.73	74.00	01.21	0.73	74.00	
For re-opening any grave	✓			Private Benefit	496.82	49.68	546.50	496.82	49.68	546.50	
For interment in or filling in of re-opened grave		1		Private Benefit	362.27	36.23	398.50	362.27	36.23	398.50	
For each interment without due notice under local law		1		Private Benefit	377.73	37.77	415.50	377.73	37.77	415.50	
Re-opening grave for exhumation		1		Private Benefit	496.82	49.68	546.50	496.82	49.68	546.50	
Re-interment after exhumation		1		Private Benefit	377.73	37.77	415.50	377.73	37.77	415.50	
Re-opening interment and re-interment on a Saturday, Sunday or Public Holiday – Extra per Service		<b>✓</b>		Private Benefit	1,138.55	113.85	1,252.40	1,704.00	17.04	1,721.00	
Miscellaneous											
One off Monumental Masons Licence	+	4	1	Private Benefit	227.20	_	227.20	227.20	-	227.20	

FEES AND CHARGES	Discretionary	Regulatory	GST Exempt	Pricing Principle		2014/15 Budget			2015/16 Bu	ıdget
1 EEG AND GHANGES	J.co. ooy				14/15 Fee	GST	Total fee	15/16 Fee	GST	Total fee
Monumental masons licence		1	4	Private Benefit	227.70	-	227.70	227.70	-	227.70
Funeral directors licence		4	1	Private Benefit	227.70	-	227.70	227.70	-	227.70
Single funeral permit		1	1	Private Benefit	79.70	-	79.70	79.70	-	79.70
For permission to erect a headstone or monument		1	1	Private Benefit	36.25	-	36.25	36.25	i -	36.30
For permission to enclose grave with kerbing		1	1	Private Benefit	36.25	-	36.25	36.25	i -	36.30
Family grave – Placing of ashes		1		Private Benefit	119.00	11.90	130.90	119.00	11.90	130.90
Searches, copies and extracts of the Register		<b>√</b>	1	Private Benefit	27.20	-	27.20	27.20	-	27.20
Memorial Plaques										
Plaque location reservation fee (future installations only)		1		Private Benefit	62.09	6.21	68.30	62.09	6.21	68.30
Administration fee		1		Private Benefit	61.91	6.19	68.10	61.91	6.19	68.10
Installation of plaques (per hr, min 1 hour charge)		1		Private Benefit	61.91	6.19	68.10	61.91	6.19	68.10
Purchase of memorial plaque (per application, from)		<b>✓</b>		Private Benefit	362.27	36.23	398.50	362.27	36.23	398.50
PORT HEDLAND INTERNATIONAL AIRPORT										
Landing Fees										
All aircraft per 1000kgs MTOW or part thereof	1			Private Benefit	21.36	2.14	23.50	21.63	2.16	23.80
Parking Fees										
Per Overnight – Main Apron and Southern Apron applicable to all aircraft.	4			Private Benefit	2.64	0.26	2.90	2.72	0.27	3.00
Passenger Service Charge (PSC)										
Applicable on services above 5,000kg as follows:										
Full fare – one way	1			Private Benefit	21.09	2.11	23.20	23.16	2.32	25.50
Full fare – return	1			Private Benefit	42.18	4.22	46.40	46.32	4.63	51.00
Half fare – one way	1			Private Benefit	10.55	1.05	11.60	11.58	1.16	12.70
Half fare – return	<b>*</b>			Private Benefit	21.09	2.11	23.20	23.16	2.32	25.50
Use of common user check-in facilities	1			Private Benefit	1.36	0.14	1.50	1.40	0.14	1.50
Passenger Security Screening Charge (per passenger)	✓			Private Benefit	8.55	0.86	9.41	8.91	0.89	9.80
Parking										
Short Term Parking										·
0 - 30 minutes 30 minutes - 1 hour	<b>✓</b>			Public Benefit  Private Benefit	2.73	<b>Free</b> 0.27	3.00	2.81	<b>Free</b> 0.28	3 40
Per hour thereafter	<b>*</b>			Private Benefit  Private Benefit	2.73	0.27	2.50			3.10 2.60
Long Term Parking										
Per day or part thereof	/			Private Benefit	14.82	1.48	16.30	15.26	1.53	16.80
More than 7 days	4			Private Benefit		10% Disco			10% Disc	

FEES AND CHARGES	Discretionary	Regulatory	GST Exempt	Pricing Principle		2014/15 Bu	udget		2015/16 Bu	udget
1 EEG AND GHARGES	Diccional,				14/15 Fee	GST	Total fee	15/16 Fee	GST	Total fee
Damaged ticket fee (plus standard parking fee)										
During Staffed Hours	1			Private Benefit	9.91	0.99	10.90	10.21	1.02	11.20
After Hours	<b>✓</b>			Private Benefit	74.00	7.40	81.40	76.22	7.62	83.80
	1				440.00			101.01	10.10	
Lost Ticket Fee				Private Benefit	118.36	11.84	130.20	121.91	12.19	134.10
Advertising										
Yearly Rate – Per Trolley	*			Private Benefit	32.45	3.25	35.70	33.42	3.34	36.80
Billboard Signage Great Northern Highway, per annum	<b>*</b>			Private Benefit	2,500.00	250.00	2,750.00	2575.00	257.50	2,832.50
Incinerator										
Per half an hour or part thereof	1			Private Benefit	68.55	6.85	75.40	70.61	7.06	77.70
Admin Charge	1			Private Benefit	33.00	3.30	36.30	33.99	3.40	37.40
Quarantine (Aircraft only) \$10/kg + 25.55 per hr attendance (min 3 hrs), per kg	1			Private Benefit	12.91	1.29	14.20	13.30	1.33	14.60
Other	_									
Business Pass Card Set-up Fee	✓			Private Benefit	113.18	11.32	124.50	116.58	11.66	128.20
Issue of Temporary Card	✓			Private Benefit	35.45	3.55	39.00		3.65	40.20
Hire of Airport Boardroom	<b>✓</b>			Private Benefit	41.36	4.14	45.50		4.26	46.90
Hire of Airport Boardroom per day (8 hrs)	✓			Private Benefit	249.00	24.90	273.90	256.47	25.65	282.10
Hire of Projector	<b>✓</b>			Private Benefit	387.91	38.79	426.70	399.55	39.95	439.50
Casual Hiring of Terminal Space (up to 10m2 and up to 7 days)	✓			Private Benefit	249.00	24.90	273.90	256.47	25.65	282.10
Swipe card replacement	✓			Private Benefit	129.18	12.92	142.10	133.06	13.31	146.40
Access Control System Bond	✓			Private Benefit	129.18	12.92	142.10	133.06	13.31	146.40
Hire of International Terminal Area per hour	1			Private Benefit	65.09	6.51	71.60	67.04	6.70	73.70
Hire of Forklift per hour min 2 hrs	1			Private Benefit	41.36	4.14	45.50	42.60	4.26	46.90
External Works (Non Council)	✓			Private Benefit	240.64	24.06	264.70	247.86	24.79	272.60
Internal Works (Non Airport Council Works)	✓			Private Benefit	200.82	20.08	220.90	206.84	20.68	227.50
Leasing Charges										
Leasing Administration Charge (per lease excluding drafting/legal fees)		<b>✓</b>		Private Benefit	308.18	30.82	339.00	308.18	30.82	339.00
Licences for use of Council owned and controlled land (per square metre)		✓		Private Benefit	19.55	1.95	21.50	19.55	1.95	21.50
WASTE MANAGEMENT										
Receptacle Charges - Section 67 Waste Avoidance and Resource Recov	ery Act2007									
Classic Domestic Bin Service Fee (240 Litre Bin)	€1 y AC12001		1	Private Benefit	274.30	-	274.30	282.50	_	282.50
Premium Domestic Bin Service Fee (240 Litre Bin - manual assistance required)	<b>√</b>		<b>√</b>	Private Benefit	486.50	-	486.50		-	501.00
Premium Bin Service Fee (660 Litre Bin)	1		1	Private Benefit	1,066.00	-	1,066.00	1,097.98	-	1,098.00
Bin Replacement 240 Litre	1		1	Private Benefit	155.60	-	155.60	160.27	-	160.30

FEES AND CHARGES	Discretionary	Regulatory	GST Exempt	Pricing Principle		2014/15 Bu	dget		2015/16 Bu	udget
I LES AND STIANCES	Districtionary	regulatory		3 7	14/15 Fee	GST	Total fee	15/16 Fee	GST	Total fee
A 20% fee reduction applies to the above charges for eligible pensioners und	ler the Pensioners	and Seniors Re	bate Scheme Ra	ates and Charges (Rebates and	Deferments) Act 1	992.				
Residents Domestic Waste										
Household Waste	1			Public Benefit		Free			Free	
Green waste (uncontaminated) - private residents	1			Public Benefit		Free			Free	
Clean fill (tonne)	✓			Public Benefit		Free			Free	
Weighbridge Dockets										
Administration Fee to reprint weighbridge dockets (per docket)	<b>✓</b>			Private Benefit	20.73	2.07	22.80	21.35	2.14	23.50
History Report per Request	✓			Private Benefit	135.55	13.55	149.10	139.62	13.96	153.60
Use of Weighbridge Only										
Weighing charge only (no disposals) (per ticket) Non certification Weight only	✓			Private Benefit	15.55	1.55	17.10	16.02	1.60	17.60
Commercial Domestic Waste										
Domestic Putrescible Waste – commercial contractor (per tonne) / Minimum Charge	1			Private Benefit	67.27	6.73	74.00	67.27	6.73	74.00
* Domestic Putrescible Waste – commercial contractor (per m3) / Minimum Charge	✓			Private Benefit	28.64	2.86	31.50	29.50	2.95	32.40
NOTE: * This charge to apply <u>ONLY</u> when weighbridge is not operational	· •					1		<u> </u>	1 1	
Industrial Waste										
Industrial Waste (per tonne )/ Minimum Charge	1			Private Benefit	109.09	10.91	120.00	112.36	11.24	123.60
* Industrial Waste (per m3) / Minimum Charge	✓			Private Benefit	60.45	6.05	66.50	62.26	6.23	68.50
Building rubble, bricks, concrete, mangrove, etc (per tonne) / Minimum Charge	✓			Private Benefit	109.09	10.91	120.00	112.36	11.24	123.60
* Building rubble, bricks, concrete, mangrove (per m3) / Minimum Charge	1			Private Benefit	140.00	14.00	154.00	144.20	14.42	158.60
Rubber Products Other (inc Conveyor Belting) (per tonne)	✓			Private Benefit	590.91	59.09	650.00	608.64	60.86	669.50
NOTE: * This charge to apply <u>ONLY</u> when weighbridge is not operational	-									
Seperated Industrial Waste										
Uncontaminated Metal (per tonne) Minimum Charge	<b>✓</b>			Private Benefit	25.45	2.55	28.00	26.21	2.62	28.80
* Uncontaminated Metal (per m3) Minimum Charge	✓			Private Benefit	36.36	3.64	40.00	37.45	3.75	41.20
Uncontaminated Timber Products and Pallets (per tonne) / Minimum Charge	1			Private Benefit	77.64	7.76	85.40	79.97	8.00	88.00
* Uncontaminated Timber Products and Pallets (per m3) / Minimum Charge	1			Private Benefit	24.18	2.42	26.60	24.91	2.49	27.40
Uncontaminated Putrescible Waste (per tonne) / Minimum Charge	✓			Private Benefit	67.27	6.73	74.00	69.29	6.93	76.20
* Uncontaminated Putrescible Waste (per m3) / Minimum Charge	*			Private Benefit	21.36	2.14	23.50	22.00	2.20	24.20
Clean fill (tonne) / (m3)	✓			Public Benefit			Free			Free
NOTE: * This charge to apply <u>ONLY</u> when weighbridge is not operational										
Commercial Green Waste										

FEES AND CHARGES	Discretionary	Regulatory	GST Exempt	Pricing Principle		2014/15 Bu	ıdget		2015/16 Bu	udget
TEES AND CHARGES	Discretionary		oo: Example	g	14/15 Fee	GST	Total fee	15/16 Fee	GST	Total fee
Green Waste (Uncontaminated) - commercial contractors - (per tonne) / Minimum Charge	<b>*</b>			Private Benefit	44.45	4.45	48.90	45.78	4.58	50.40
* Green Waste (Uncontaminated) - commercial contractors - (per m3) / Minimum Charge	<b>*</b>			Private Benefit	6.82	0.68	7.50	7.02	0.70	7.70
Green Waste (Contaminated) (per tonne) / Minimum Charge	<b>4</b>			Private Benefit	77.64	7.76	85.40	79.97	8.00	88.00
* Green Waste (Contaminated) (per m3) / (Minimum Charge)	1			Private Benefit	28.64	2.86	31.50	29.50	2.95	32.40
NOTE: * This charge to apply ONLY when weighbridge is not operational										
Mulching										
Sale of End Product	✓			Private Benefit	82.82	8.28	91.10	85.30	8.53	93.80
Mulch – self load (per m3)	✓			Private Benefit	56.95	5.70	62.65	58.66	5.87	64.50
Loading Only (Refer Private Works Plant Hire)										
Washdown Facility										
Per truck – only available to refuse trucks (includes cleaner)	✓			Private Benefit	31.09	3.11	34.20	32.02	3.20	35.20
Vehicle Bodies										
Truck bodies and large equipment (must be cut up) (per tonne)	<b>✓</b>			Private Benefit	15.55	1.55	17.10	16.02	1.60	17.60
Car bodies – Domestic Disposal	✓			Public Benefit	Free		Free			Free
Car bodies – Domestic Disposal (whole)	<b>✓</b>			Public Benefit	Free		Free			Free
Car bodies – Domestic Disposal (cut up)	✓			Public Benefit	Free		Free			Free
Trailers & boats (each)	4			Private Benefit	41.41	4.14	45.55	42.65	4.27	46.90
200 litre drums (each)	<b>*</b>			Private Benefit	9.91	0.99	10.90	10.21	1.02	11.20
Caravans (each)	✓			Private Benefit	82.82	8.28	91.10	85.30	8.53	93.80
Liquid Waste										
* Grease traps, waste water, effluent. (per litre)	✓			Private Benefit	0.14	0.01	0.15	0.14	0.01	0.20
NOTE: * This charge to apply ONLY when weighbridge is not operational										
Grease traps, waste water, effluent, muddy water (per tonne) / Minimum Charge	<b>√</b>			Private Benefit	80.77	8.08	88.85	80.77	8.08	88.90
Grease traps, waste water, effluent, muddy water (per m3) / Minimum Charge		1		Private Benefit	73.18	7.32	80.50	73.18	7.32	80.50
Petroleum/Cooking Oil Residents Only	4			Public Benefit		Free			Free	
No Commercial or Contractor Drop-off Accepted										
Tyres										
Passenger car size, motor bike	✓			Private Benefit	6.23	0.62	6.85	6.42	0.64	7.10
Light trucks.4WD type	✓			Private Benefit	10.36	1.04	11.40	10.67	1.07	11.70
Truck	<b>*</b>			Private Benefit	20.73	2.07	22.80	21.35	2.14	23.50
Tractor-loader-floatation	<b>&gt;</b>			Private Benefit	36.27	3.63	39.90	37.36	3.74	41.10
Haulpak-dump truck	✓			Private Benefit	310.55	31.05	341.60	319.87	31.99	351.90
Tyres already shredded (per tonne or part thereof)	<b>✓</b>			Private Benefit	77.64	7.76	85.40	79.97	8.00	88.00
Tyres not shredded (per tonne or part thereof)	<b>✓</b>			Private Benefit	434.73	43.47	478.20	447.77	44.78	492.50
Hazardous Waste										
All Hazardous Waste must be PRE-APPROVED by the Co-Ordinator Works	& ServicesOperation	ons as accental	ble waste to Clas	ss II Landfill Standard						

FEES AND CHARGES	Discretionary Regulatory	Regulatory	gulatory GST Exempt	3		2014/15 Bu	udget		2015/16 Budget		
					14/15 Fee	GST	Total fee	15/16 Fee	GST	Total fee	
Analysis of hazardous waste may be required before acceptance.	1			Private Benefit	400.00	40.00	440.00	412.00	41.20	453.20	
Burial Fee (per load plus Disposal Charge) (All hazardous loads will attract this fee)	1			Private Benefit	77.64	7.76	85.40	79.97	8.00	88.00	
Asbestos (fully sealed in plastic) (per tonne) minimum charge	✓			Private Benefit	98.36	9.84	108.20	101.31	10.13	111.40	
Asbestos (fully sealed in plastic) (per m3) minimum charge	1			Private Benefit	98.36	9.84	108.20	101.31	10.13	111.40	
SMF (Synthetic mineral fibre insulation) (fully sealed in plastic)(per tonne or part thereof)	<b>4</b>			Private Benefit	98.36	9.84	108.20	101.31	10.13	111.40	
SMF (Synthetic mineral fibre insulation) (fully sealed in plastic)(per tonne or part thereof) minimum	<b>*</b>			Private Benefit	77.64	7.76	85.40	79.97	8.00	88.00	
Medical and Biological Waste/Quarantine Waste (per Tonne)	✓			Private Benefit	222.73	22.27	245.00	229.41	22.94	252.40	
Contaminated Soils (per Tonne) / Minimum Charge	4			Private Benefit	131.82	13.18	145.00	135.77	13.58	149.40	
Dead Small Animals (each)	<b>✓</b>			Private Benefit	44.55	4.45	49.00	45.89	4.59	50.50	
Dead Livestock, Horses, Camels etc (per tonne)	4			Private Benefit	124.23	12.42	136.65	127.96	12.80	140.80	
Relocation of Incorrectly Tipped Waste (per hour) / Minimum Charge 1 Hour	1			Private Benefit	363.64	36.36	400.00	374.55	37.45	412.00	

# 2015/16 Budget

**Financial Ratios** 

## **Financial Ratios**

	Amounts	Indicator	Target	Prior P	Periods
\$ '000		2015/16		2013/14	2012/13
Liquidity Ratio					
1. Current Ratio (1)					
Current Assets less Restricted Current Assets	9,172	1.23 : 1	> 1.00 : 1	1.05	0.80
Current Liabilities less Liabilities Associated with Restricted Assets	7,480	1.23 . 1	× 1.00 . 1	1.03	0.00
Debt Ratio					
2. Debt Service Cover Ratio (2)					
Operating Surplus before Interest and Depreciation Exp	20,805	7.67 : 1	> 2.00 : 1	6.91	5.77
Principal and Interest Repayments	2,713	7.07 . 1	2.00 . 1	0.01	0.11
Coverage Ratio					
3. Own Source Revenue Coverage Ratio (3)					
Own Source Operating Revenue	66,724	95.93%	> 40%	94.63%	84.70%
Operating Expense	69,555	95.95%	2 40 %	94.03%	04.70%
Financial Performance Ratio					
4. Operating Surplus Ratio (4)					
Operating Revenue less Operating Expense	560	0.84%	> 1%	9.78%	3.10%
Own Source Operating Revenue	66,724	U.0470	- 170	9.70%	3.10%

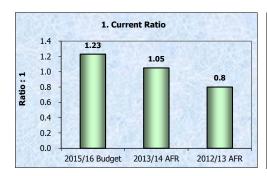
### Notes

<sup>(1)</sup> This is a modified commercial ratio designed to focus on the liquidity position of the Council that has arisen from past year's transactions.

<sup>(2)</sup> This ratio is the measurement of Council's ability to repay its debt including lease payments.

<sup>(3)</sup> This ratio is the measurement of Council's ability to cover its costs through its own revenue efforts.

<sup>(4)</sup> This ratio is a measure of Council's ability to cover its operational costs and have revenues available for capital funding or other purposes.



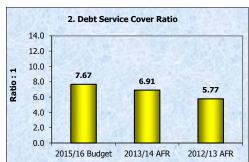
### Purpose of Current Ratio

To assess the liquidity position of the Council that has arisen from past year's transactions.

### Commentary on Result

1.23:1

The Department of Local Government and Communities has set a minimum standard of 1. The Town meets the standard meaning that it has sufficient assets that can be quickly converted into cash to meet immediate cash commitments.



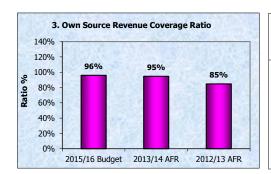
Purpose of Debt Service Cover Ratio

To assess Council's ability to repay its debt including lease payments.

### Commentary on Result

7.67:1

The Department of Local Government and Communties has set a basic standard if the ratio is greater or equal to two. The Town has achieved an advanced standard as the ratio is greater than five meaning that the town can easily cover debt servicing obligations.



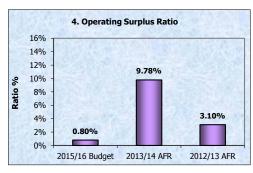
Purpose of Own Source Revenue Coverage Ratio

To assess Council's ability to cover its costs through its own revenue efforts.

### Commentary on Result

95.93%

The Department of Local Government and Communities has set a basic standard between 40% and 60%, intermediate standard between 60% and 90% and advanced standard greater than 90%. The Town has achieved the advanced standard meaning the Town can cover nearly all operating expenses from own source revenue, and is not heavily reliant on external funding.



Purpose of Operating Surplus Ratio

To assess Council's ability to cover its operational costs and have revenues available for capital funding or other purposes.

## Commentary on Result

0.84%

The Department of Local Government and Communties has set a basic standard between 1% and 15% and an advanced standard greater than 15%. The Town's ratio is relatively healthy indicating that the Town's operating revenue can easily cover operational costs with a surplus available for capital funding and other purposes i.e. transfer to Reserves.